




Report of the Auditor-General Edo State of Nigeria on the Accounts and Financial Statements of the Edo State Government of Nigeria for the year ended 31st December, 2023






MR. GODWIN NOGHEGHASE OBASEKI **GOVERNOR EDO STATE, NIGERIA**





ENGR. GODWINS OMOBAYO **DEPUTY GOVERNOR EDO STATE, NIGERIA**





BARR. OSARODION OGIE SECRETARY TO THE STATE GOVERNMENT **EDO STATE, NIGERIA**





RT. HON. BLESSING AGBEBAKU **SPEAKER EDO STATE HOUSE OF ASSEMBLY**





MR. HENRY OSARETIN ODIASEFCA, ACTI, AMNIM **AUDITOR-GENERAL** EDO STATE.





P	AGES
CORPORATE INFORMATION	8
AUDITOR-GENERAL'S REPORT/ AUDIT CERTIFICATE	. 14
ACCOUNTING POLICIES	. 18
FIVE YEARS FINANCIAL HIGHLIGHT	. 25
CONSOLIDATED STATEMENT OF FINANCIAL PERFORMANCE (INCOME AND EXPENDITURE)	. 26
CONSOLIDATED STATEMENT OF FINANCIAL POSITION (BALANCE SHEET)	28
CONSOLIDATED STATEMENT OF CASHFLOW	29
CONSOLIDATED STATEMENT OF CHANGES IN NET ASSETS/EQUITY	31
NOTES TO FINANCIAL STATEMENTS	. 32
BUDGETARY PERFORMANCE REVIEW	. 115



CORPORATE INFORMATION ON EDO STATE GOVERNMENT

Edo State which occupies an area of 19,794 square kilometers was created on August 27, 1991 from the defunct Bendel State during the Federal Military Administration headed by General Ibrahim Badamosi Babangida. The former Bendel State which gave birth to Edo and Delta States had itself undergone name changes from Midwest region to Midwest State. Midwest region was created on August 9th 1963 through a referendum. The creation of Edo State in 1991 brought to fruition spirited efforts for state creation which was spearheaded by a delegation headed by the then Oba of Benin, **Omo N'Oba N'Edo Uku Akpolokpolo Oba Erediauwa (CFR), the** report of the steering Committee set up to work out proposal for State creation was submitted to the National Assembly in Lagos on Thursday July 16th, 1981.

Edo State lies roughly between longitudes 05° o4'E and 06° 43'E and latitudes 05° 44'N and 07° 34'N of the Equator. It is bounded in the North by Kogi State, in the West by Ondo State, in the South by Delta State and in the East by both Kogi and Anambra State. It is part of the Niger Delta Region of the South-South Geopolitical zone.

Edo State with an estimated population of 3,218,332 as per 2006 National Population census has 18 Local Government Areas with three Senatorial Districts of Edo South, Edo Central and Edo North made up of 192 Wards.

STATUTORY INFORMATION

Legal Status:

Edo State was created on the 27th August 1991 as a sub-national Government in the Federal Republic of Nigeria with three Arms of Government such as Executive, Legislature and Judiciary.

Vision Statement

• Before 2050, Edo will be the **BEST** State to live and prosper in Nigeria;

Mission Statement:

• To Make Edo Great Again (MEGA)

Registered/Governance Address:

Government House,

Denis Osadebey Way,

G.R.A.,

Benin City,

Edo State.

www.edostate.gov.ng.

https://auditorgen.edostate.gov.ng

GOVERNANCE STRUCTURE

His Excellency Godwin Nogheghase Obaseki - Executive Governor

Engr. Godwins Omobayo - Deputy Governor

Barr. Osarodion Ogie - Secretary to State Government

Dr. Barr. Anthony O. Okungbowa (PHD) - Head of Service

Dr. Osaigbovo Iyoha (PHD) - Chief of Staff

OTHER EXECUTIVE COUNCIL MEMBERS

The Honourable Commissioners, who are the political Heads of 18 Ministries are members of the Governance Structure.

ACCOUNTING OFFICERS

In accordance with Section 111 of the Edo State Financial Instruction (2017) the Accounting Officers of the various Ministries, Departments and Agencies are made up of Permanent Secretaries of the 18 Ministries and other heads or Chief Executives of Departments, Agencies or Extra-Ministerial Departments.

State Accountant-General

Mr. Julius Osemen Anelu, FCA, FCTI

State Auditor-General

Henry Osaretin Odiase (FCA, ACTI)

Bankers

- Access Bank Plc.
- Eco-bank Plc.
- FCMB Plc.
- Fidelity Bank Plc.
- First Bank Plc.
- Guaranty Trust Bank Plc.
- Keystone Bank Plc.
- Skye Bank Plc.
- Stanbic Bank Plc.
- Sterling Bank Plc.
- UBA Plc.
- Union Bank Plc.
- Unity Bank Plc.
- Zenith Bank Plc.
- Globus Bank Ltd.



REPORT OF THE AUDITOR-GENERAL, EDO STATE, ON THE ACCOUNTS AND FINANCIAL STATEMENTS OF THE GOVERNMENT OF EDO STATE FOR THE YEAR ENDED 31ST DECEMBER, 2023

PART I

1.0 INTRODUCTION:

The Accounts of the Government of Edo State of Nigeria for the year ended 31st December, 2023 have been audited under my direction in accordance with section 125 Sub-Section 2 of the Constitution of the Federal Republic of Nigeria, 1999 (as amended), Section 53 sub-section 3 of Edo State Public Financial Management and fiscal Responsibility Law of 2018 and Section 27 of Edo State Audit (Repeal) Law 2021.

1.1 RESPONSIBILITY OF THE ACCOUNTANT-GENERAL

In accordance with Section 9 of the Edo State Public Financial Management and fiscal responsibility Law 2018 and rules 106 and 107 of the revised Financial Instruction 2017, the Accountant-General shall amongst others: -

- (a) Serve as the Chief Accounting Officer of the receipts and payment of the State Government.
- (b) Account for all receipts and payment of the State Government.
- (c) Supervise the Accounts of the State Ministries, Departments and Agencies (MDAs).
- (d) Collate and Prepare Statutory Financial Statements of the State Government and any other statements required by the Commissioner for Finance.
- (e) Maintain and operate the Accounts of the Consolidated Revenue Fund (CRF), Development Fund and other Public funds and Provide cash backing for the operations of the State Government.



(f) Conduct routine and in-depth inspection of the books of Accounts of State MDAs to ensure compliance with rules, regulations, Policy decisions and maintenance of Accounts codes. These requirements of Edo State Public Financial Management and fiscal responsibility law are also in tandem with the provision of finance control and Management Act 1958 Section (18) of the same Financial Management and fiscal responsibility Act 2018 and Financial Instruction 5403 require the Accountant-General to prepare Consolidated Financial Statements in accordance with generally recognized Public Sector Accounting Standards and other Financial reporting or accounting standards that have been approved for adoption by Government in Nigeria.

In other words, the Accountant General, on behalf of Edo State Government is responsible for the preparation and fair presentation of those Financial Statements in line with International Public Sector Accounting Standards (IPSAS), Financial Reporting Council Act of 2011 and Edo State Public Financial Management and fiscal responsibility Act and Finance Control and Management Act 1958 as well as other Generally Accepted Accounting Principles (GAAP).

The responsibility include designing, implementing and maintaining Control relevant to the preparation and fair presentation of Financial Statements that are free from material misstatements whether due to fraud or error, selecting and applying appropriate Accounting Policies and making accounting estimates that are reasonable in the circumstances. Accountant-General is responsible for safeguarding the Assets of Edo State Government and taking adequate steps for the prevention and detection of fraud and other irregularities.



1.2 RESPONSIBILITY OF THE AUDITOR-GENERAL

The Auditor-General's responsibility is to express an independent opinion on the financial statements of the Accountant-General based on his audit in compliance with Section 125 Sub-Section 2 of the Constitution of the Federal Republic of Nigeria 1999 (as amended) and rules 108 and 109 of the revised Financial Instruction earlier quoted above.

Rule 109 of the revised Financial Instruction (2017) requires the Auditor General to carry out the Audit of the books, Accounts and records of State Ministries, Departments and Agencies and other arms of government as well as the audit of Accountant General's Annual Financial Statement.

Section 27 of the Edo State Audit (Repeal) Law 2021 also requires the Auditor-General (in addition to power conferred on him by Section 125 of the constitution) to ensure that all reasonable precautions have been taken to safeguard the collection of Public funds and that all monies appropriated or otherwise disbursed have been expended on and applied for the purpose for which the funds made available by the executive Council of the State and the State House of Assembly were intended for, and that the expenditure conforms to the authority which governs it. Such funds are expected to have been expended with efficiency and effectiveness with due regard to the economy.

An audit in this context involves the examination on a test basis, of evidence relevant to the amounts and disclosures in the financial statements prepared by the Accountant-General. It also includes an assessment of the significant estimates and judgments made in the preparation of the Financial Statements and whether the accounting policies are appropriate to Government circumstances, consistently applied and adequately disclosed.





EDO STATE GOVERNMENT OF NIGERIA

REPORT OF THE AUDITOR-GENERAL TO MEMBERS OF EDO STATE HOUSE OF ASSEMBLY (EDHA)

I have audited the Financial Statements of Edo State Government for the year ended 31st December 2023 set out on pages 18 to 122 of this report which has been prepared on the basis of Accounting Policies on pages 18 to 24

The Financial Statements have been audited in accordance with Section 125 Subsection 2 of the 1999 Constitution of the Federal Republic of Nigeria (as amended) and Section 27 of the Edo State Audit (Repeal) Law 2021. The Financial reporting framework applied in the preparation of the General-Purpose Financial Statement is applicable by Law and is in line with the International Public Sector Accounting Standard (IPSAS) accrual.

RESPECTIVE RESPONSIBILITIES OF THE ACCOUNTANT-GENERAL

The Accountant-General is responsible for the preparation of the financial statements and for being satisfied that they present fairly in all material respects, the State of affairs of Edo State Government in accordance with provisions of the 1999 Constitution of Nigeria (as amended), National Charts of Accounts (NCOA), the Public Financial Management and Fiscal Responsibility Act 2018, the Financial Instruction 2017 (Revised) and International Public Sector Accounting Standards (IPSAS).

AUDITOR-GENERAL'S RESPONSIBILITIES

It is my statutory responsibility to audit the financial statements in accordance with the applicable laws, International Standards on auditing and INTOSAI Auditing Standards. These standards require me to comply with the ethical standards for Auditor and to express an independent opinion based on the audit of the financial statements and books of Accounts prepared by the Accountant-General.

14

OFFICE OF THE AUDITOR GENERAL (STATE)

8TH & 9TH FLOOR, PALM HOUSE BUILDING, SAPELE ROAD, P.M.B. 1032, BENIN CITY, EDO STATE, NIGERIA.





BASIS OF OPINION

The audit was conducted in accordance with Nigeria and International Standards on Auditing, provisions of Section 125 (2) of the Constitution of the Federal republic of Nigeria 1999 (as amended) and Section 27 of Edo State Audit (Repeal) Law 2021 as well as generally accepted Public Sector and INTOSAI auditing standards. These standards apart from requirement of compliance with ethical code of conduct also require that i plan and perform the audit to obtain reasonable assurance that the financial statements are free from material mis-statements whether due to fraud, other irregularity or error. The audit which includes examination on a test basis of evidence relevant to figures disclosed in the financial statement, also involves evaluation of overall adequacy of Internal controls and presentation of information in General Purpose Financial Statements in accordance with Accrual basis of IPSAS reporting framework adopted by Edo State and in conformity with National Charts of Accounts adopted by all tiers of Government in Nigeria.

In the course of the Audit, I have in accordance with Section 35(i) of the Public Administration Law CAP 16 of Edo State Law 2005 and Section 28(5a) of Edo State Audit (Repeal) Law 2021, obtained all the information and explanation that to the best of my knowledge and belief were necessary for the purpose of the Audit and that the audit evidence I obtained is sufficient and appropriate to provide a basis for my independent opinion.



OPINION:

In my opinion, the General Purpose Financial Statements (GPFS) prepared in accordance with Generally Accepted Accounting Principles and Accrual basis of IPSAS reporting framework which comprises Consolidated Statement of Financial Performance, Consolidated Statement of Financial Position, Statement of cash flow, Consolidated Statement of Changes in Net Assets/Equity, Notes Accounts/explanatory Notes and Accounting Polices, present fairly, in all material respect, the financial position of Edo State Government as at 31st December 2023. The Financial Statements which is in compliance with all relevant laws and Accrual Basis of IPSAS Accounting reporting framework show a true and fair view of the Financial position of Edo State Government for the year ended 31st December, 2023 and the transactions for the fiscal year ended on that date.

SPECIAL OPINION:

1. The state is eligible to receive grant financing from Federal Government subject to performance against predetermined criteria in the World Bank Assisted States Fiscal Transparency, Accountability and Sustainability program for Results (SFTAS Program). The Expenditure frameworks (and receipts) are detailed in SPL Note 19 in the attached General Purpose Financial Statements of Edo State Government.

In my opinion, SPL NOTE 19 represents fairly, in all material respects, the expenditures incurred and funds received against the SFTAS Program by the State for the year ended 31st December, 2023, (2020 – 2022 additional financing), in accordance with IPSAS accrual as described in the Statement of





REPORT OF THE AUDITOR GENERAL OF FOO STATE

2012

Accounting Policies No.1 page XIV of Edo State General Purpose Financial Statements.

2. Also, the State is eligible to receive performance-based loan financing from World Bank subject to performance against predefined criteria in the World Bank assisted Edo Basic Education Sector and Skills Transformation (EdoBESST) Program-for Results (IDCredit No. 6764-NG). The Expenditure frameworks and Receipts are detailed out in SPL Note 19B in the attached General Purpose Financial Statements of Edo State Government.

In my opinion, SPL NOTE 19B represents fairly, in all material respects, the expenditures incurred and funds received against the EdoBESST Program by the State for the year ended 31st December, 2023 in accordance with IPSAS accrual as described in the Statement of Accounting Policies No.1 Page XIV of Edo State General Purpose Financial Statements.

H. O. ODIASE (FCA, ACTI, AMNIM)

(FRC/2022/PRO/ICAN/004/656454)

Auditor-General

Edo State.

CJune, 2024

http:auditorgeneral.edostate.gov.ng





PART II

2.0 <u>Edo State Government of Nigeria</u> General Purpose Financial Statements (GPFS)

Statement of Accounting Policies (IPSAS Accrual Basis)

Introduction

In line with the adoption of the International Public Sector Accounting Standards (IPSAS) in Nigeria, a Standardized National Chart of Account (NCOA) alongside a set of General Purpose Financial Statements (GPFS) have been designed and introduced for adoption in Edo State. The State commenced the adoption of IPSAS in January 2014.

The standardized COA and the GPFS have become necessary to ensure uniformity in public sector accounting reporting in Nigeria which is a fundamental prerequisite towards adopting IPSAS.

In order to ensure an effective and efficient utilization of the COA and GPFS, Accounting Policies have been developed by the state government as a set of guidelines to direct the Processes and Procedures relating to financial reporting in the state government financial statements.

The Accounting Policy shall be subject to periodic review and update as shall be deemed necessary by the relevant bodies.

1. Basis of Preparation and Legal Provisions

The State Government General Purpose Financial Statements are prepared under the historical cost convention and in accordance with International Public Sector Accounting Standards (IPSAS) and other applicable standards as defined by Public Financial Management/Fiscal Responsibility (PFM/FR) Law as required by the Financial Reporting Council of Nigeria. In addition, the GPFS are compliant with the provisions of the Finance (Control and Management) Act 1958 now CAP. 144LFN, 1990, the Financial Instructions (2017) and other relevant legal requirements.

2. Fundamental Accounting Concepts:

The following fundamental accounting concepts have been taken as the basis of preparation of Edo State General Purpose Financial Statements:

- i. Accrual accounting concept
- ii. Going concern concept
- iii. Consistency concept
- iv. Understandability concept
- v. Materiality concept
- vi. Relevance Concept
- vii. Prudence Concept
- viii. Completeness etc

3. Accounting Period

The accounting year of the State Government Financial Statements (fiscal year) is from 1st January to 31st December. Each accounting year is divided into 12 calendar months and are set up as such in the accounting system



4. Reporting Currency

The General Purpose Financial Statement (GPFS) are prepared in Nigerian Naira.

5. Principal Statements in the GPFS

The **GPFS** is comprised of the following statements:

- a. Statement 1 Statement of Financial Performance
- b. Statement 2 Statement of Financial Position
- c. Statement 3 Statement of Cash Flow
- d. Statement 4 Statement of Net Assets/Equity
- e. The Notes to the GPFS

6. MDA for Consolidation

The Consolidation of the GPFS are based on the financial transactions of all Ministries, Departments and Agencies (MDAs) of the state Government except Government Business Enterprises (GBEs)

7. Notes to the General Purpose Financial Statements

The notes to the GPFS have been presented in a systematic manner. The items in the statements are cross referenced to any related information in the notes.

The notes followed the prescribed format provided in the standardized General Purpose Financial Statement.

8. Comparative Information

The General Purpose Financial Statements (GPFS) has been designed to disclose all numerical information relating to previous period (at least one year).

9. Budget Figures

These are figures from the approved annual budget and supplementary/Revised Budget as approved in accordance with the Appropriation Law of Edo State Government for the current year.

10. Revenues

These are inflows within the financial Year. They comprise receipts from

- Statutory Allocation (FAAC) and Internal Revenue.
- External Assistance (Bilateral and Multilateral Agencies), Other Aids and Grants and other borrowings, Capital receipts,
- · Receipt from trading activities and other incomes.

These items have been disclosed at the face of the Statement of Financial Performance for the year in accordance with the standardized Notes to GPFS.

11. Aids and Grants Received

Aids and Grants are funds received from donor agencies, FGN and others. They are recognized in the Statement of Financial Performance when received





12. Subsidies, Donations and Endowments

Subsidies, Donations and Endowments to Edo State Government are recognized as income when money is received, or entitlement to receive money is established; except where fulfillment of any restrictions attached to these monies is not probable.

13. Transfers from Other Government Entities

Revenues from non- exchange transactions with other government entities are measured at fair value and recognized on receipt of the assets (cash, goods, services and property) if its free from conditions and it is probable that the economic benefits or service potential related to the asset will flow to the entity and measurable.

14. Expenses

All expenses are reported on an accrual basis, i.e. all expenses are recognized in the period they are incurred or when the related services are enjoyed, irrespective of when the payment is made. These are recurrent and capital cash outflows made during the financial year and are reported in the statement of financial performance and position. Expenditures of capital nature (PPE) are treated as Fixed Assets in the Statement

of Financial Position in the year. At the end of the financial year, a schedule of Fixed Assets has been provided as part of the Notes to GPFS.

15. Employee Entitlements:

Under the defined contribution scheme, Edo state government makes pension contributions on behalf of employees in line with Pension Act 2014. The contributions are treated as payments to a defined contribution pension scheme.

A defined contributory pension scheme is a pension scheme under which fixed contributions are paid into a separate pension entity fund managed by Pension Fund Administrators (PFAs).

The contributions are recognized as employee benefit expense when they are due and prepared contributions are recognized as an asset to the extent that a cash refund or a reduction in the future payments is available.

16.Interest on Loans

Actual Interest on loans and other bank commissions charged on Bank Accounts during the year have been treated as payments and disclosed under interest payment in Statement of Financial Performance.

17. Foreign Currency Transactions

Foreign currency transactions throughout the year have been converted into Nigeria Naira at the ruling (Central Bank of Nigeria -CBN) rate of exchange at the dates of the transactions. Foreign currency balances, as at the year-end are translated at the exchange rates prevailing on that date. At the end of the financial year, additional amounts arising out of Foreign Exchange gain/losses were recognized in the statement of Financial Performance either as Revenue or Expenditures respectively.



18. Minority Interest

This represents share of surplus/deficit due to outsiders/3rd parties during the year under review. There is currently no such interest in Edo State.

19. Statement of Cashflow

This statement is prepared using the direct method in accordance with the format provided in the GPFS.

20. Cash and Cash Equivalent

Cash and cash equivalent is the cash balances on hand at the treasury, held by the MDAs and other bank of the treasury for the period under review.

These various balances have been disclosed in their respective Bank

Accounts

21. Accounts Receivables:

Accounts receivables are shown at estimated realizable value after providing for bad and doubtful debts.

22. Prepayments:

Prepaid expenses are amounts paid in advance for works, goods or services and are reported as prepayments in the Statement of Financial Position.

23. Inventories:

Inventories are valued at the lower of cost and net realizable value and are reported under current Assets in the Statement of Financial Position.

24. Loans Granted

Payments to other Governments and Agencies in form of Loans during the year have been shown separately in the Statement of Financial Position. Amount disclosed are the net amount paid during the year.

25. Investments

Cash Payments made for investment purpose such as purchase of Government Stock, Treasury Bills and Certificates of Deposit are capital costs and are disclosed as purchase of financial instruments. They are separately disclosed in the GPFS Statement of Financial Position as investment balances.

26. Property, Plants & Equipments (PPE)

All property, Plants & Equipments (PPE) are stated at historical cost, less accumulated depreciation and any impairment losses. Historical cost includes expenditures that are directly attributable to the acquisition of the items.

The cost of an item of PPE shall comprise: its purchase price, including import and non-recurring cost and any directly attributable costs of bringing the assets to its location and working condition for its intended use. Any trade discount and rebates are deducted in arriving at the purchase price.



The following Depreciation rates shall be applicable to all PPE acquired within the financial year.

(i)	Leasehold	=	Over	the term of the Lease.
(ii)	Building		=	2%
(iii)	Plants & Equipments		=	10%
(iv)	Motor Vehicles		=	20%
(v)	Office Equipments		=	25%
(vi)	Inf. technology Equipments		=	33.33%
(vii)	Furniture & Fittings		=	20%
(viii)	Roads Infrastructures		=	4%
(ix)	Intangible Assets		=	10%
(x)	Environment, Sewage & Dump site		=	5%
(xi)	Forest Reserves		=	0%
(xii)	Construction Work in Progress		=	0%

27. Investment PPE:

These are cash- generating PPE owned by Edo state Government. The cost, capitalization, depreciation and impairment of investment PPE are same with PPE, but are reported separately in the GPFS.

28. Intangible Assets

These shall consist of assets that are not physically tangible which have been acquired and held for use from which benefits are derivable beyond a financial year

The cost of an item of intangible asset shall comprise: its purchase price, including non-recurring costs and any directly attributable costs of bringing the assets to its state of intended use. Any trade discounts and rebates shall be deducted in arriving at the purchase price.

Classes of intangible Assets include the following:

- i. Computer Software
- ii. Research and development

Intangible Assets are tested for impairment and amortized on an annual basis as shown in number 26 above.

29. Deposit

Deposits are amounts received in advance in respect of goods or services provided.

30. Loans and Debts

Receipts from loans are funds received from Internal/External sources to be paid back at an agreed period of time. External loans are categorized either as Bilateral or Multilateral. Loans received are disclosed separately under Statement of Financial Position for the year which could either be short or long- term loans. Short-term loans are those repayable within one calendar year, while long-term loans are debts which fall due beyond one calendar year.



31. Unremitted Deductions:

These are monies owed to third parties such as tax authorities, schemes, and associations and other government agencies. These include: tax deductions and other deductions at source.

These amounts are stated in the GPFS at their repayment value which are treated as current Liabilities in the Statement of Financial Position.

32. Accrued Expenses:

These are monies payable to third parties in respect of goods and services received. An accrued expense for which payment is due in the next 12months is classified as current Liabilities. Where the payments are due beyond the next 12 months, it is accounted for as Non-current Liabilities.

33. Current Portion of Borrowings:

This is the portion of the long —term loan/borrowings that is due for repayment within the next 12 months. This portion of the borrowings is classified under current liabilities in the statement of Financial Position.

34. Public Funds:

These are balances of Government funds at the end of the financial year. They are classified under the Non- current Liabilities in the statement of Financial Position.

35. Reserves

Reserves are classified under equity in the statement of financial position and include: statement of Financial Performance surpluses/(deficit) and revaluation reserve for the year.

36. Contingent Liability:

A contingent liability is a possible obligation arising from past events whose existence will be confirmed only by uncertain future event(s) or present obligation arising from past events that are not recognized because either an outflow of economic benefit is not probable or the amount of the obligation cannot be reliably measured. This can only be disclosed in the notes to the GPFS.

37. Leases

Cash payment for Finance leases, which effectively transfer to the Government substantially all the risk and benefits incidental to ownership of the leased item, are treated as capital payments which are disclosed in the Statement of Financial Position.

38. Financial Instruments:

These form part of the Government's everyday operations which includes Bank Accounts, short term deposits, trade and Account Receivable, trade and account payable and term borrowings, all of which are recognized in the statement of Financial Position while revenue and expenses in relation to all financial instruments are recognized in the statement of Financial Performance.



39. Transfers to Other Government Entities

Transfers to other government entities are non- exchange items and are recognized as expense in the statement of Financial Performance.

40. Government Business Activities

Cash Revenues from trading activities are received net (after deducting direct expenses). The total revenues from all trading activities are disclosed in the Statement of Financial Performance. Where gross revenue is received, corresponding payments are charged under a corresponding payment item in the Statement of Financial Performance.

41. Advances

The State Government's policy specifically states that all advances shall be retired before the end of the financial year. However, when circumstances occur (including an emergency) where either an advance is given out close to the financial year end or an advance already given could not be retired in the financial year such an advance (or balance outstanding) is reported in the Financial Position.

2.1

EDO STATE GOVERNMENT FIVE YEAR FINANCIAL HIGHLIGHTS YEAR 2019 - 2023

	DESCRIPTION	2023	2022	2021	2020	2019
Α	RECEIPTS	N	N	N	H	44
	Statutory Allocation (FAAC)	27,668,925,161.63	6,083,987,167.03	30,090,711,542.03	31,147,734,735.07	38,710,960,471.89
	Value Added Tax	39,005,807,206.59	26,847,258,386.77	22,377,438,648.47	15,334,520,346.57	12,812,269,427.35
	Other FAAC Receipts	91,080,015,381.47	67,593,984,843.73	45,559,967,477.87	22,014,514,911.81	29,730,548,853.34
	Internally Generated Revenue	59,785,904,230.47	45,472,511,029.21	38,668,864,425.35	28,017,309,192.62	35,227,994,863.09
	Aids & Grants	6,316,084,573.15	6,383,184,911.08	6,459,267,190.04	11,957,671,471.31	10,306,222,539.31
	Other Capital Receipts (Ecological Fund)	728,537,301.28	1,039,085,210.89	681,691,694.44	-	-
	Loans and Borrowings	44,317,183,075.59	23,903,061,651.26	38,017,814,258.86	20,000,000.00	11,607,455,197.27
В	EXPENDITURE					
	Personnel Costs	36,795,244,042.90	32,624,928,272.96	25,147,636,732.74	27,105,898,513.55	25,316,726,571.07
	Overhead Cost	48,679,148,305.18	33,577,429,878.56	31,749,956,911.49	20,086,196,015.68	29,041,923,387.93
	Social Contributions & Social Benefits	16,515,874,808.22	15,467,700,419.87	16,475,100,920.30	11,430,008,328.58	15,471,092,756.20
	Loan Repayments: Interest	14,821,771,212.95	16,502,364,657.27	18,508,644,813.21	5,979,949,089.23	5,386,094,015.26
	Loan Repayments: Principal	21,897,787,904.92	19,898,193,768.20	8,879,555,278.58	3,565,121,985.24	5,378,408,660.74
	Capital Expenditure	125,466,295,358.67	89,052,427,503.32	78,915,584,486.32	43,534,917,964.70	63,477,398,917.51
	Addition to Investment	973,803,605.62	-	105,771,984.88	2,936,000.00	770,000.00
	Other Expenditure			-	-	-
С	ASSETS					
	Cash & Cash Equivalent	19,526,308,220.82	22,992,552,364.60	12,310,224,887.48	9,078,564,294.76	6,264,558,085.57
	Current Assets	49,479,015,062.53	46,731,643,576.87	32,854,304,893.25	27,656,712,369.87	13,539,927,755.49
	Non-Current Assets	938,049,858,139.08	738,095,390,058.67	669,095,140,265.91	606,526,175,152.00	577,644,524,653.78
	Accumulated Depreciation & Amortization	118,287,881,561.43	80,379,444,982.20	56,586,246,864.00	38,024,991,658.26	28,629,692,095.42
D	LIABILITIES					
	Current Liabilities	51,365,067,061.81	28,503,347,938.82	31,565,708,820.60	25,313,961,252.34	33,405,191,216.73
	Non-Current Liabilities	359,043,544,733.83	225,072,642,360.01	198,256,476,712.95	160,654,477,745.04	141,752,651,413.48
	Reserves	577,138,057,449.28	531,251,043,336.71	472,127,259,625.61	448,214,448,524.69	416,026,609,779.06

J. fre

JULIUS O. ANELU (FCA, FCTI) PS/ACCOUNTANT- GENERAL EDO STATE 30TH APRIL, 2024.

EDO STATE GOVERNMENT

2.2 CONSOLIDATED STATEMENT OF FINANCIAL PERFORMANCE (INCOME & EXPENDITURE) FOR THE YEAR ENDED 31ST DEC. 2023

PREVIOUS YEAR ACTUAL 2022		NOTES	ACTUAL 2023	FINAL BUDGET 2023	SUPPLEMENTARY BUDGET 2023	INITIAL BUDGET 2023	VARIANCE ON FINAL ANNUAL BUDGET
N	REVENUE		N	N	N	N	N A
	Government Share of FAAC	_					
130,525,230,397.53	(Statutory Revenue)	1	157,754,747,749.69	145,458,806,380.28	- 40,000,000,000.01	185,458,806,380.29	(12,295,941,369.41)
29,066,758,445.63	Tax Revenue	2	41,636,968,679.20	43,145,893,537.74	-	43,145,893,537.74	1,508,924,858.54
16,302,741,450.66	Non-Tax Revenue	3	17,536,618,305.95	16,923,746,866.14	(4,278,127,002.86)	21,201,873,869.00	(612,871,439.81)
74,331,274.10	Investment Income	4	557,365,884.12	200,000,000.00	158,443,350.98	41,556,649.02	(357,365,884.12)
10,079,288.51	Interest Earned	5	15,509,920.24	-	-		(15,509,920.24)
6,383,184,911.08	Aids & Grants	6	6,316,084,573.15	3,000,000,000.00	(11,100,000,000.00)	14,100,000,000.00	(3,316,084,573.15)
1,039,085,210.89	Other Capital Receipts	7	728,537,301.28	26,333,312,073.55	(13,422,127,824.38)	39,755,439,897.93	25,604,774,772.27
-	Debt Forgiveness	8	, i		• • • • • • • • • • • • • • • • • • • •	, , ,	· · · · ·
18,600,570.31	Other Revenue	9	39,441,440.96	100,000,000.00	100,000,000.00	-	60,558,559.04
<u>183,420,011,548.71</u>	TOTAL OPERATING REVENUE		<u>224,585,273,854.59</u>	<u>235,161,758,857.71</u>	<u>(68,541,811,476.27)</u>	303,703,570,333.98	10,576,485,003.12
	EXPENDITURE						
32,624,928,272.96	Salaries & Wages	10	36,795,244,042.90	41,263,123,932.05	9,495,917,851.50	31,767,206,080.55	4,467,879,889.15
2,300,624,188.61	Allowances & Social Contribution	11	4,077,711,340.40	5,450,000,000.00	2,050,000,000.00	3,400,000,000.00	1,372,288,659.60
13,167,076,231.26	Social Benefits	12	12,438,163,467.82	18,650,000,000.00	6,950,000,000.00	11,700,000,000.00	6,211,836,532.18
33,577,429,878.56	Overhead Cost	13	48,679,148,305.18	40,954,083,468.70	(2,074,139,059.30)	43,028,222,528.00	(7,725,064,836.48)
,,,	Grants & Contributions	14	,,	,,,,	(=/0: :/=00/000:00/	,,,	(*) * ==) == * ;
	Subsidies	15					
20,676,942,096.83	Depreciation Charges	16	27,885,718,247.56	-			(27,867,922,204.25)
-	Impairment Charges	17	-	-			-
3,116,256,021.37	Amortization Charges	18	10,040,514,374.99	-			(10,040,514,374.99)
-	Bad Debts Charges	19					-
105,463,256,689.59	TOTAL OPERATING EXPENSES		139,916,499,778.85	106,317,207,400.75	16,421,778,792.20	89,895,428,608.55	(33,581,496,334.78)

CONSOLIDATED STATEMENT OF FINANCIAL PERFORMANCE (INCOME & EXPENDITURE) FOR THE YEAR ENDED 31ST DEC. 2023 contd.

	Surplus for the year before						
77,956,754,859.12	Foreign Exchange Loses and Public Debt charges		84,668,774,075.74	128,844,551,456.96	(36,364,684,401.81)	213,808,141,725.43	(59,596,469,353.03)
77,530,734,839.12	-		84,008,774,073.74	128,844,331,430.30	(30,304,084,401.81)	213,808,141,723.43	(39,390,409,333.03)
16,502,364,657.27	Servicing of Loans & Other Charges	20	14,821,771,212.95	31,756,622,236.39	(5,060,735,892.32)	36,817,358,128.71	16,934,851,023.44
5,183,005,362.59	Exchange Rate Loss	22	37,394,339,501.22	-	-	-	-
21,685,370,019.86	Total non-operating expenses		52,216,110,714.17	31,756,622,236.39	(5,060,735,892.32)	36,817,358,128.71	16,934,851,023.44
	0 1 // 1 (1 11) (1 0 11)						
56,271,384,839.26	Surplus/(deficit) from Ordinary Activities		32,452,663,361.57	97,087,929,220.57	(36,364,684,401.81)	176,990,783,596.71	(81,592,056,268.79)
-	Minority Interest Share of surplus/ (deficit)		-	-	-	-	-
	Total Net Operating			_			
56,271,384,839.26	Revenue/(Expenses)		32,452,663,361.57	97,087,929,220.57	(36,364,684,401.81)	<u>176,990,783,596.71</u>	<u>(81,592,056,268.79)</u>

F. fre

JULIUS O. ANELU (FCA, FCTI) PS/ACCOUNTANT- GENERAL EDO STATE 30TH APRIL, 2024.

2.3

CONSOLIDATED STATEMENT OF FINANCIAL POSITION (BALANCE SHEET) AS AT 31ST DECEMBER 2023

		REF.	NOTE	202	23	202	2
				N	N	N	N
Α	ASSETS						
	Current Assets:						
	Cash and cash equivalents	3101 - 4	24	19,526,308,220.82		22,992,552,364.60	
	Inventories	3105	25	-		-	
	Receivables	3106 - 7	26	28,574,816,914.42		21,191,399,119.21	
	Prepayments	3108	27	1,377,889,927.29		2,547,692,093.06	
	Total: Current Assets (a)				49,479,015,062.53		46,731,643,576.87
В	NON-CURRENT ASSETS:						
	Loans Granted	3110	28	1,000,000,000.00		1,000,000,000.00	
	Investments	3109	29	4,499,331,135.43		3,525,527,529.81	
	Fixed Assets - Property, Plant & Equipment	3201	30	882,716,579,555.74		692,342,026,479.97	
	Investment Property	3202	31	17,717,402,659.55		18,110,788,546.78	
	Intangible Assets	3301	32	32,116,544,788.35		23,117,047,502.11	
	Total: Non-Current Assets (b):				938,049,858,139.08		738,095,390,058.67
	TOTAL ASSETS: C= (a+b)				987,528,873,201.61		784,827,033,635.54
	Current Liabilites				_		
	Deposits	4101	33	-		-	
	Loans & Debts (Short-term)	4102	34	-		-	
	Unremitted Deductions	4103	35	-		-	
	Accrued Expenses (Including Pension & Gratuity)	4104	36	28,651,119,506.70		28,503,347,938.82	
	Current portion of borrowings	4105	37	22,713,947,555.11		-	
	Total Current Liabilities (d)				51,365,067,061.81		28,503,347,938.82
	Non-Current Liabilities						
	Public Funds	4601	38	-		-	
	Borrowings	4602	39	359,043,544,733.83		225,072,642,360.01	
	Total: Non-Current Liabilities(e)				359,043,544,733.83		225,072,642,360.01
	TOTAL LIABILITIES : F= D+E				410,408,611,795.64		253,575,990,298.83
	NET ASSETS : G= C-F				577,120,261,405.97		531,251,043,336.71
	NET ASSETS/EQUITY (made up of)						
	Capital Grants						
	Trust & Other Public Funds						
	Reserves	4701	40	353,535,345,502.94		340,138,170,844.42	
	Accumulated Surpluses/(Deficits)	4702	41	223,584,915,903.03		191,112,872,492.29	
	Minority Interest						
	TOTAL NET ASSETS/EQUITY				<u>577,120,261,405.97</u>		531,251,043,336.71



JULIUS O. ANELU (FCA, FCTI) PS/ACCOUNTANT- GENERAL EDO STATE 30TH APRIL, 2024.

2.4

CONSOLIDATED STATEMENT OF CASHFLOW FOR THE YEAR ENDED 31ST DECEMBER 2023

	NOTES	ACTUAL						
		202	23	2022				
		N	N	N	N			
CASHFLOWS FROM OPERATING ACTIVITIES								
INFLOWS								
Revenue From Non-Exchange & Exchange								
Transactions								
Statutory Allocation	1	118,748,940,543.10		103,677,972,010.76				
VAT	1	39,005,807,206.59		26,847,258,386.77				
Tax Receipts	2.1	41,636,968,679.20		29,066,758,445.63				
Licences, Fees and Fines	3.1 - 3.3	16,117,101,458.84		14,523,358,461.33				
Sales & Earnings	3.4 & 3.5	322,786,271.72		367,901,844.53				
Rent from Government Property	3.6	532,533,475.59		183,222,560.08				
Rent from Government Land	3.7	564,197,099.80		1,228,258,584.72				
Investment Income	4	557,365,884.12		74,331,274.10				
Interest Income	5	15,509,920.24		10,079,288.51				
Re-imbursement, Misc.	9	39,441,440.96		18,600,570.31				
Domestic Aids & Grants	6	6,279,223,073.15		5,953,684,911.08				
External Aids & Grants	6	36,861,500.00		429,500,000.00				
Other Receipts	7	728,537,301.28		1,039,085,210.89				
Total Receipt from non-exchange & Exchange		-	224,585,273,854.59	=	183,420,011,548.71			
Transactions								
OUTFLOWS								
Personnel Cost (Including CRF Salaries)	10.1	36,795,244,042.90		32,624,928,272.96				
Overhead (General & Admin Expenses)	13.2	48,679,148,305.18		33,577,429,878.56				
Contribution to Pension Schemes	11	3,181,251,420.03		1,703,847,053.70				
Contribution to Other Employee Schemes	11	896,459,920.37		596,777,134.91				
Social Benefits	12	12,438,163,467.82		13,167,076,231.26				
Servicing of Loans and other Charges	20	14,821,771,212.95		16,502,364,657.27				
Total Outflows		1 1,021,7 1,212100	116,812,038,369.25	10,002,001,007.127	98,172,423,228.66			
Other Operating Activities	SPL 18	-	(7,218,775,835.50)	-	10,482,298,777.33			
Net Cash Flows from Operating Activities (i)	0.220		100,554,459,649.84		95,729,887,097.38			
				-				
CASHFLOWS FROM INVESTING ACTIVITIES								
Purchase and Construction of Assets	44	(125,466,295,358.67)		(89,052,427,503.32)				
Addition to Investment	29	(973,803,605.62)		-				
Net Cashflows Used in Investing Activities (ii)			(126,440,098,964.29)		(89,052,427,503.32)			
CASHFLOWS FROM FINANCING ACTIVITIES								
Proceeds from Domestic Loans & Other Borrowings	34 & 39.1B	21,654,443,078.50		23,903,061,651.26				
Proceeds from External Loans & Other Borrowings	34 & 39.1B	22,662,739,997.09						
Grants and Loans to Other Governments/ Agencies		-		-				
Contribution/ Subscriptions to International		_		-				
Agencies/ Bodies								
Repayment of Loans & Other Borrowings	39.1B	(21,897,787,904.92)		(19,898,193,768.20)				
Net Cashflows From Financing Activities (iii)		_	22,419,395,170.67		4,004,867,883.06			
NET CACUE COM EDOMAN A COMPUTE A COM			/2 ACC 244 442 TC		40 600 600 400			
NET CASH FLOW FROM ALL ACTIVITIES (i+ii+iii)			(3,466,244,143.78)		10,682,327,477.12			
CASH AND CASH EQUIVALENT AT THE BEGINING OF THE YEAR			22,992,552,364.60	-	12,310,224,887.48			
CASH AND CASH EQUIVALENT AT THE END OF THE YEAR			19,526,308,220.82	-	22,992,552,364.60			



REPORT OF THE AUDITOR-GENERAL OF EDO STATE

CONSOLIDATED STATEMENT OF CASHFLOW FOR THE YEAR ENDED 31ST DECEMBER 2023 contd.

RECONCILIATION:		
Surplus/ (Deficit) per Statement of Performance	32,452,663,361.57	56,271,384,839.26
Add Back Non-Cash Movement Items:		
Depreciation Charges	27,885,718,247.56	20,676,942,096.83
Amortization Charges	10,040,514,374.99	3,116,256,021.37
Impairment Charges	-	-
Debt Forgiveness	-	-
Exchange Rate Differences	37,394,339,501.22	5,183,005,362.59
Revenue recognized under Investing Activities		
Net Movement in Assets/Liabilities.		
Net Movement in Inventories	-	-
Net Movement in Receivables	(7,383,417,795.21)	(5,794,702,613.39)
Net Movement in Prepayment	-	2,599,691,406.89
Net Movement in Payables	147,771,567.88	(3,062,360,881.78)
Advances to Company	-	0.00
Unremitted Deduction	-	0.00
Net Operating Items in Reserves	16,870,391.83	<u>16,739,670,865.61</u>
Net Cash Flow from Operating Activities	100,554,459,649.84	95,729,887,097.38
Cash & its equivalent as at 31st December is made		
up of:		
Cash balances	-	-
Bank balances	19,526,308,220.82	22,992,552,364.60
Certificate of Deposits		
	19,526,308,220.82	<u>22,992,552,364.60</u>

Hole & JULIUS O. ANELU (FCA, FCTI) PS/ACCOUNTANT- GENERAL **EDO STATE** 30TH APRIL, 2024.

EDO STATE GOVERNMENT

2.5 CONSOLIDATED STATEMENT OF CHANGES IN NET ASSETS/EQUITY FOR THE YEAR ENDED 31ST DECEMBER 2023

	REVALUATION RESERVE	ACCUMULATED SURPLUS/DEFICITS	TOTAL
	N	N	н
31ST DECEMBER 2023			
Beginning of the Year	340,138,170,844.42	191,112,872,492.29	531,251,043,336.71
Effect of Retrospective Restatement:	13,397,174,658.52	19,380,049.16	13,416,554,707.69
Restated Balance	353,535,345,502.94	191,132,252,541.45	544,667,598,044.39
Surplus on Revaluation of Property			
Surplus on Revaluation of Investment			-
Transfer from Statement of Financial Performance		32,470,459,404.89	32,470,459,404.89
End of the Year	353,535,345,502.94	223,602,711,946.34	577,138,057,449.28
31ST DECEMBER 2022			
Beginning of the Year	338,348,688,999.48	133,778,570,626.13	472,127,259,625.61
Effect of Retrospective Restatement:		1,062,917,026.90	2,852,398,871.84
Restate Balance	340,138,170,844.42	134,841,487,653.03	474,979,658,497.45
Surplus on Revaluation of Property			
Surplus on Revaluation of Investment	_	_	-
Transfer from Statement of Financial Performance		56,271,384,839.26	56,271,384,839.26
End of the Year	340,138,170,844.42	191,112,872,492.29	531,251,043,336.71

JULIUS O. ANELU (FCA, FCTI) PS/ACCOUNTANT- GENERAL

EDO STATE 30TH APRIL, 2024.

2.6

NOTE	DETAILS	REF. NOTES		2023		2022
			ACTUAL	BUDGET	VARIANCE	ACTUAL
-			N	N	N	
1	SHARE OF STATUTORY ALLOCATION FROM FAAC					
	Net share of Statutory Allocation from FAAC	SPL 1	15,482,516,422.59	44,654,616,797.72	(49,172,100,375.13)	25,276,843,983.13
	Add: Deduction at Source for Loan Repayment	SPL 1	12,186,408,739.04		11,019,368,734.04	10,807,143,183.90
	Gross Share of Federal Accounts Allocation (SRA)		27,668,925,161.63	44,654,616,797.72	(38,152,731,641.09)	36,083,987,167.0
	Share of Statutory Allocation - Other agencies	SPL 1	91,080,015,381.47	69,608,604,369.50	12,638,451,016.97	55,640,430,551.3
	Share of Federal Accounts Allocation- Excess Crude Oil					11,953,554,292.3
	Total (Gross) FAAC Allocation to EDSG		118,748,940,543.10	114,263,221,167.22	(25,514,280,624.12)	103,677,972,010.7
	Value Added Tax	SPL 1	39,005,807,206.59	31,195,585,213.06	(2,189,778,006.47)	26,847,258,386.7
	Total - SRA & VAT		157,754,747,749.69	145,458,806,380.28	(27,704,058,630.60)	130,525,230,397.5
	Total - SRA, VAT & Others		157,754,747,749.69	145,458,806,380.28	(27,704,058,630.60)	130,525,230,397.5
	Total - Ska, val & Others		157,754,747,749.09	145,458,800,380.28	(27,704,058,630.60)	130,525,230,397.5
2	Tax Revenue					
2.1	Direct Taxes - Code (12010101)					
	Edo State Internal Revenue Services (EIRS)	SPL 2	41,636,968,679.20	43,145,893,537.74	(1,508,924,858.54)	29,066,758,445.6
	Auditor General Of Edo State					
	Ministry Of Agriculture And Natural Resources					
	Ministry Of Finance					
	Total Direct Taxes		41,636,968,679.20	43,145,893,537.74	(1,508,924,858.54)	29,066,758,445.6
3	Non- Tax Revenue					
	Licences - Code (12020100)	SPL 3.1				
	Edo State Internal Revenue Services (EIRS)	3FL 3.1	1,633,620,262.99	391,000,000.00	1,242,620,262.99	1,459,010,330.2
	Ministry of Agric. & Natural Resources (MANR)		1,033,020,202.33	80,000,000.00	(80,000,000.00)	1,439,010,330.2
	Ministry of Agric. & Natural Resources (MANN) Ministry of Environment & Sustainability (ME&S)			40,000,000.00	(40,000,000.00)	
	Ministry of Health (MOH)		23,737,636.50	30,020,000.00	(6,282,363.50)	26,317,001.0
	Ministry Of Finance (MOFI)		23,737,030.30	30,020,000.00	(0,282,303.30)	2,417,808.0
	Hospital Management Board (HMB)					1,838,538.8
	Liaison Office Abuja					64,000.0
	Ministry Of Social development and Gender Issues		920,739.42	_	920,739.42	536,000.0
	Ministry Of Youth Development		211,000.00	25,000,000.00	(24,789,000.00)	330,000.0
	Total Licences		1,658,489,638.91	566,020,000.00	1,092,469,638.91	<u>1,490,183,678.1</u>
	Fees - Code (12020400)	SPL 3.2				
	Bendel Newspaper (BNC)					
	Directorate of Information communication Tech. (DICT)			150,000.00	(150,000.00)	
	Directorate of Estab., Training & Manpower Dev.(DESTM)		162,000.00		162,000.00	
	Edo State Public Procurement Agency (EDPPA)		43,773,776.06	25,000,000.00	18,773,776.06	18,084,950.0
	Edo Broadcasting Service (EBS)		93,085,053.39	170,000,000.00	(76,914,946.61)	85,854,849.9
	Edo State Dev. & Prop. Authority (EDPA)		1,910,000.00		1,910,000.00	
	Edo State Traffic Mgt Agency (EDTSMA)		86,333,676.35		86,333,676.35	
	Edo State Internal Revenue Services (EIRS)		188,129,439.62	1,298,555,000.00	(1,110,425,560.38)	148,911,029.2
	Min. of Solid Minerals, Oil & Gas (MSM)		43,164,700.79		43,164,700.79	119,157,089.2

	NOTES TO GPFS FOR THE YEAR ENDED 31ST DECEMBER 2023							
NOTE	DETAILS	REF. NOTES		2023		2022		
			ACTUAL	BUDGET	VARIANCE	ACTUAL		
			N	N	N	N		
	High Court of Justice (HCJ)		599,663,863.50	403,000,000.00	196,663,863.50	612,219,333.98		
	Hospital Management Board (HMB)		663,075,163.61	1,400,000,000.00	(736,924,836.39)	534,033,142.60		
	Land Bureau/EDO GIS		2,021,831,409.82	7,167,779,364.74	(5,145,947,954.92)	1,517,858,442.61		
	Auditor General State			15,500,000.00	(15,500,000.00)	155,000.00		
	Ministry of Agric. & Natural Resources (MANR)			252,000,000.00	(252,000,000.00)	-		
	Ministry of Environment & Sustainability (ME&S)		456,260,292.93	198,100,000.00	258,160,292.93	324,323,309.09		
	Min. of Energy & Electricity (MEWR)				-	160,000.00		
	Min. of Education (MOE)		6,630,435,155.54	1,209,717,938.40	5,420,717,217.14	6,860,914,356.36		
	Ministry Of Finance (MOFI)		59,525,692.40		59,525,692.40	-		
	Ministry of Health (MOH)		19,725,582.71	110,000,000.00	(90,274,417.29)	3,629,920.00		
	Min. of Communication & Orientation (MOCO)			200,000.00	(200,000.00)	564,250.00		
	Min. for Local Government				-	21,439,181.93		
	Min. of Transport (MOT)		1,062,503,590.00	2,000,000.00	1,060,503,590.00	1,064,732,148.89		
	Ministry Of Digital Economy, Science And Technology		2,411,000.00		2,411,000.00			
	Min. of Infrastructure (MOI)		27,340,590.36	5,000,000.00	22,340,590.36	99,730,219.24		
	Ministry of Youths & Special Duties (MOYS)				-	5,844,000.00		
	Min. of Physical Planning & Urban Dev. (MPPUD)		1,342,805,962.04	1,063,022,602.00	279,783,360.04	958,002,745.94		
	Edo State Urban Water Cooperation			44,500,000.00	(44,500,000.00)			
	Min. of Business, Trade and Cooperatives		111,548,696.42	162,757,000.00	(51,208,303.58)	90,654,573.40		

REPORT OF THE AUDITOR~GENERAL OF EDO STATE

NOTE	DETAILS	REF. NOTES		2023		2022
			ACTUAL	BUDGET	VARIANCE	ACTUAL
-			N	N	N	N
	Edo State Electricity Regulatory Commission			300,000.00	(300,000.00)	
	Min of Arts, Culture & Tourism			50,000,000.00	(50,000,000.00)	
	LIAISON OFFICE ABUJA		315,000.00	1,000,000.00	(685,000.00)	2,270,875.10
	LIAISON OFFICE LAGOS		1,800,000.00	2,500,000.00 5,500,000.00	(700,000.00)	1,604,000.00
	Min. of Social development and Gender Issues Ministry of Justice		575,861,231.40	5,500,000.00	(5,500,000.00) 575,861,231.40	
	Total Fees		14,031,661,876.94	13,586,581,905.14	445,079,971.80	12,470,143,417.58
	Fines - Code (12020500)	SPL 3.3	14,031,001,070,54	15,500,501,505.14	443,073,371.00	12,470,143,417130
	Min. of Social development and Gender Issues		30,000		30,000.00	50,000.00
	Ministry of Environment & Sustainability (ME&S)		314,060,382.64	185,000,000.00	129,060,382.64	453,509,531.73
	High Court of Justice (HCJ)		1,949,350.55	70,000,000.00	(68,050,649.45)	1,355,380.89
	Ministry of Justice		58,150.00		58,150.00	
	Edo State Traffic Mgt Agency (EDTSMA)		20,000.00	245,000,000.00	(244,980,000.00)	-
	Edo State Transport Authority		109,274,085.20		109,274,085.20	69,466,853.03
	Ministry of Education		1,344,000.00	-	1,344,000.00	38,455,600.00
	Min. of Infrastructure (MOI)			70,550,000.00	(70,550,000.00)	
	Ministry of Information communication Tech. (DICT)		213,974.60	550,000.00	(336,025.40)	194,000.00
	Total Fines		<u>426,949,942.99</u>	<u>571,100,000.00</u>	(144,150,057.01)	<u>563,031,365.65</u>
	Sales - Code (12020600)	SPL 3.4				
	Hospital Management Board (HMB)	3FL 3.4				7,259,724.50
	Ministry of Agric. & Natural Resources (MANR)	†	207,168,829.71	55,470,000.00	151,698,829.71	233,145,019.56
	Land Bureau/EDO GIS		3,643,000.00	173,000,000.00	(169,357,000.00)	1,592,500.00
	Min. of Physical Planning & Urban Dev. (MPPUD)		2,2 :2,222:22	162,000,000.00	(162,000,000.00)	-,,
	Ministry of Environment & Sustainability (ME&S)			1,500,000.00	(1,500,000.00)	-
	Edo State Internal Revenue Services (EIRS)			636,000,000.00	(636,000,000.00)	-
	Ministry of Health (MOH)		74,311,510.47	100,000,000.00	(25,688,489.53)	9,997,364.76
	Edo State Development Property Authority					
	Office of the Accountant General (OAG)					
	Secretary To the State Government (SSG)					
	State Assembly Management / Administration					
	Min. of Communication & Orientation (MOCO)					42 004 559 21
	Min. of Justice (MOJ) Min. of Infrastructure (MOI)	+		50,000.00	(50,000.00)	42,994,558.21
	Ministry Of Finance (MOFI)		3,130,000.00	50,000.00	3,130,000.00	33,795,137.50
	Total Sales		288,253,340.18	1,128,020,000.00	(839,766,659.82)	328,784,304.53
	Earnings - Code (12020700)	SPL 3.5	200,233,340.10	1,120,020,000.00	(033)100)033:021	320,704,304.33
	Bendel Newspaper (BNC)		-	131,640,000.00	(131,640,000.00)	-
	Edo State Transport Authority			161,200,000.00	(161,200,000.00)	
	Government Printing Press			100,000.00	(100,000.00)	
	Hospital Management Board (HMB)				-	1,181,480.00
	Edo State Traffic Mgt Agency (EDTSMA)			5,000,000.00	(5,000,000.00)	-
	Min. of Infrastructure (MOI)		2,068,199.41	53,050,000.00	(50,981,800.59)	-
	Ministry of Health (MOH)				-	5,000.00
	Min. of Business, Trade and Cooperatives	1			-	5,000.00
	Judiciary-High Court of Justice	1		2,000,000,00	- (2,000,000,00)	45,000.00
	Edo State Dev. & Prop. Authority (EDPA)	+	2,598,636.90	2,000,000.00 20,000,000.00	(2,000,000.00) (17,401,363.10)	550,000.00
-	Edo State Electricity Regulatory Commission Ministry of Environment & Sustainability (ME&S)	+	۷,۵۶۵,۵۵۵,۶۷	107,000,000.00	(17,401,363.10)	550,000.00
	Ministry of Water Resources	+	_	20,000,000.00	(20,000,000.00)	
	Directorate of Information communication Tech. (DICT)		-	20,000,000.00	(20,000,000.00)	4,000.00
	Mins. Of Tourism Culture and National Orientation	†	4,396,609.06		4,396,609.06	9,531,500.00
	Edo State Urban Water Cooperation	1	3,017,903.28		3,017,903.28	-,,
	Ministry Of Communication and Orientation				-	367,200.00
	Ministry Of Physical Planning and Urban Development					<u> </u>
	Edo State Transport Management Agency		19,801,023.15		19,801,023.15	20,280,110.00
	Ministry Of Science and Technology				-	-
	Ministry Of Water Resources		2,650,559.74		2,650,559.74	7,048,250.00
	Directorate Of Estab., Training & Manpower Dev.					
	Ministry of Social Dev. &Gender Issues (MSGI)	1		400 000 000 0	/ace a== ccc:	20
	Total Earnings		<u>34,532,931.54</u>	<u>499,990,000.00</u>	<u>(465,457,068.46)</u>	<u>39,117,540.00</u>
	Rent on Government Buildings - Code (12020800)	SPL 3.6				
	Ministry Of Finance (MOFI)	3FL 3.0	188,549,100.00	_	188,549,100.00	
	Edo State Dev. & Prop. Authority (EDPA)	+	343,984,375.59	520,034,961.00	(176,050,585.41)	183,222,560.08
	Total Rent on Government Buildings	+	532,533,475.59	520,034,961.00	12,498,514.59	183,222,560.08
L	· · · · · · · · · · · · · · · · · · ·	1		,50-,502.50	,,	



REPORT OF THE AUDITOR-GENERAL OF EDO STATE

NOTE	DETAILS	REF. NOTES			2022		
			ACTUAL	BUDGET	VARIANCE	ACTUAL	
-			N	N	N	N	
	Rent on Lands and Others - Code (12020900)	SPL 3.7					
	Ministry of Environment & Sustainability (ME&S)		-	36,000,000.00	(36,000,000.00)	-	
	Min. of Solid Minerals, Oil & Gas (MSM)		61,797,099.80		61,797,099.80	9,761,698.90	
	Ministry Of Finance (MOFI)		502,400,000.00		502,400,000.00	1,218,496,885.82	
	Edo State Dev. & Prop. Authority (EDPA)		<u> </u>	16,000,000.00	(16,000,000.00)	=	
	Total Rent on Lands and Others		564,197,099.80	52,000,000.00	512,197,099.80	1,228,258,584.72	
	Grand-Total Non-Tax Revenue		17,536,618,305.95	16,923,746,866.14	<u>612,871,439.81</u>	16,302,741,450.66	
	T	T T					
4	Investment Income - Code (12021000)	SPL 4					
	Ministry Of Finance (MOFI)		557,365,884.12	200,000,000.00	357,365,884.12	74,331,274.10	
	Office of the Accountant General (OAG)						
	Total Investment Income		57,365,884.12	200,000,000.00	357,365,884.12	74,331,274.10	
5	Interest Earned - Code (12021200)	SPL 5					
	Edo State Internal Revenue Services (EIRS)						
	Ministry Of Finance (MOFI)		15,509,920.24	-	15,509,920.24	10,079,288.51	
	Total Interest Earned	<u> </u>	15,509,920.24		15,509,920.24	10,079,288.51	
6	AID & GRANTS		-	-	-		
	Domestic Grants	SPL 5a	6,279,223,073.15	4,000,000,000.00	2,279,223,073.15	5,953,684,911.08	
	Foreign Grants		36,861,500.00		36,861,500.00	429,500,000.00	
	Total Aid & Grants		6,316,084,573.15	4,000,000,000.00	2,316,084,573.15	6,383,184,911.08	
7	OTHER CAPITAL RECEIPTS	SPL 5b					
	MULTILATERAL		-	600,000,000.00	(600,000,000.00)	-	
	BILATERAL		-	-	-	-	
	DOMESTIC		728,537,301.28	_	728,537,301.28	1,039,085,210.89	
	Total Other Capital Receipt		728,537,301.28	600,000,000.00	128,537,301.28	1,039,085,210.89	
8	DEBT FORGIVENESS		-	-	-	-	
	MULTILATERAL		-	-	-	=	
	BILATERAL		-	-	-	=	
	DOMESTIC		-	-	-	-	
	Total Debt Forgiveness						

NOTES	DETAILS	REF. NOTES		2023		2022
			ACTUAL BUDGET		VARIANCE	ACTUAL
9	OTHER REVENUE		N	N	N	N
	Re-Imbursement - Code (12021400)	SPL 6				
	Auditor General State (AGS)		4,534,245.95		4,534,245.95	9,423,380.02
	Auditor General Local (AGL)			100,000,000.00	(100,000,000.00)	
	Edo State Internal Revenue Services (EIRS)		-	=		6,704,467.34
	Total Re-Imbursement		4,534,245.95	100,000,000.00	(95,465,754.05)	16,127,847.36
	MISCELLANEOUS	SPL 6				
	Edo State Internal Revenue Services (EIRS)			-	-	
	Ministry Of Finance (MOFI)		33,313,195.01	-	33,313,195.01	677,216.80
	Ministry Of Communication and Orientation		250,000.00	-	250,000.00	
	Ministry Of Water Resources				-	28,000.00

Willistry Of Finance (WOFI)	33,313,193.01	-	33,313,193.01	0//,210.80
Ministry Of Communication and Orientation	250,000.00	-	250,000.00	
Ministry Of Water Resources			-	28,000.00
Min. of Solid Minerals, Oil & Gas (MSM)			-	1,568,797.50
Ministry Of Agriculture and Natural Resources	1,095,000.00		1,095,000.00	-
Secretary To the State Government (SSG)	249,000.00		249,000.00	-
Min. of Education (MOE)				<u>198,708.65</u>
Total Miscellaneous	34,907,195.01	•	34,907,195.01	2,472,722.95
Grand Total Other Revenue	<u>39,441,440.96</u>	<u>100,000,000.00</u>	<u>(60,558,559.04)</u>	<u>18,600,570.31</u>
TOTAL TAX & NON-TAX REVENUE & OTHER REVENUE	66,830,526,104.90	64,969,640,403.88	1,860,885,701.02	52,894,781,151.18
TOTAL INCOME	224,585,273,854.59	250,428,446,784.17	(25,843,172,929.57)	183,420,011,548.71

REPORT OF THE AUDITOR-GENERAL OF EDO STATE

	DETAILS	NOTES		2023	2022	
			ACTUAL	BUDGET	VARIANCE	ACTUAL
10.1	PERSONNEL COST		N	N	N	N
	Administrative Sector	SPL 7	9,549,783,925.64	8,850,300,302.99	(699,483,622.65)	6,618,291,214.93
	Economic Sector	SPL 7	4,401,416,032.64	23,330,362,624.46	18,928,946,591.82	4,178,146,127.26
	Law and Justice Sector	SPL 7	2,964,738,941.68	3,003,549,469.14	38,810,527.46	2,615,009,708.61
	Regional Sector				-	
	Social Sector	SPL 7	<u>19,879,305,142.94</u>	24,910,411,535.49	5,031,106,392.55	19,213,481,222.16
	Total Personnel Cost		36,795,244,042.90	60,094,623,932.08	23,299,379,889.18	32,624,928,272.96
10.2	PERSONNEL ANALYSIS					
	Total number Employees at the Beginning of the Year		32,084			26,895
	Total number Employees Employed in the year		3,723			5,704
	Total number Employees Retired/Left During the Year		(341)		-	(515)
	TOTAL NO. OF EMPLOYEES AS AT THE END OF THE YEAR		35,466			32,084
			•	•		
11	ALLOWANCES & SOCIAL CONTRIBUTION					
	Non Regular Allowances				-	
	Contributory Pension: Employer's					
	Contributions	SPL 8	1,724,191,567.72	2,000,000,000.00	275,808,432.28	1,703,847,053.70
	Group Life Insurance	SPL 8	377,163,674.81	350,000,000.00	(27,163,674.81)	225,848,824.01
	Health Insurance Contribution	SPL 8	519,296,245.56	600,000,000.00	80,703,754.44	370,928,310.90
	Accrued Pension Rights Sinking Fund	SPL 8	1,457,059,852.31	2,500,000,000.00	1,042,940,147.69	-
	Total		4,077,711,340.40	5,450,000,000.00	1,372,288,659.60	2,300,624,188.61
NOTE	DETAILS	NOTES		2023		2022
			ACTUAL	BUDGET	VARIANCE	ACTUAL
12	SOCIAL BENEFITS	N	И	N	N	N
	Gratuities & Death Benefit	SPL 8	1,989,126,214.88	1,000,000,000.00	(989,126,214.88)	3,122,261,428.70
	Pension	SPL 8	10,449,037,252.94	10,700,000,000.00	250,962,747.06	10,044,814,802.56
			40 400 460 467 00	44 700 000 000 00	(720.462.467.02)	40.457.075.004.05
	Total		12,438,163,467.82	11,700,000,000.00	(738,163,467.82)	13,167,076,231.26
13	OVERHEAD COSTS					
13.1	Overhead Cost by Function					
	Travel & Transport		3,581,225,851.61	3,376,369,000.00	(204,856,851.61)	2,617,983,125.28
	Utilities		2,160,580,173.58	727,091,000.00	(1,433,489,173.58)	696,034,705.90
	Materials & Supplies		1,570,376,364.80	1,314,628,200.00	(255,748,164.80)	975,978,994.85
	Maintenance Services		2,955,325,485.95	1,175,779,980.00	(1,779,545,505.95)	1,648,441,982.04
	Training		603,833,621.77	2,770,259,720.00	2,166,426,098.23	250,717,966.63
	Other Services		8,548,169,309.45	6,432,810,000.00	(2,115,359,309.45)	7,319,715,724.23
	Consulting & Professional Services		2,690,622,328.33	1,087,579,000.00	(1,603,043,328.33)	1,307,107,682.70
	Fuel & Lubricants		1,201,137,190.18	499,930,000.00	(701,207,190.18)	871,487,511.38
	Grants & Contributions		187,520,550.00	7,000,000.00	(180,520,550.00)	217,822,267.57
	Miscellaneous Expenses		25,180,357,429.51	11,509,336,480.00	(13,671,020,949.51)	17,672,139,917.98
	Sub-total		48,679,148,305.18	28,900,783,380.00	(19,778,364,925.18)	33,577,429,878.56

NOTES TO GPFS FOR THE YEAR ENDED 31ST DECEMBER 2023

NOTE	DETAILS	NOTES		2022		
			ACTUAL	BUDGET	VARIANCE	ACTUAL
	Financial Charges - General/Other Contractual Obligation		1,577,800,606.51	205,216,620.00	(1,372,583,986.51)	1,441,018,827.51
	Subsidies		-		-	-
	Public Debt Charges		13,243,970,606.44	30,878,831,176.95	17,634,860,570.51	15,061,345,829.76
	Depreciation Charges		27,867,922,204.25		(27,867,922,204.25)	20,676,942,096.83
	Amortization Charges		10,040,514,374.99		(10,040,514,374.99)	3,116,256,021.37
	Transfer to Other Government Entities				-	_
			101,409,356,097.36	59,984,831,176.95	(41,424,524,920.41)	73,872,992,654.03
13.2	OVERHEAD COST BY SECTOR		H	N	H	4
	List of MDA: Administrative Sector	SPL 9.1	25,435,620,669.80	25,600,432,389.39	164,811,719.59	18,758,932,525.41
	List of MDA: Economic Sector	SPL 9.1	10,451,957,596.04	9,862,578,036.49	(589,379,559.55)	5,865,927,183.69
	List of MDA: Law and Justice Sector	SPL 9.1	2,055,528,536.05	2,252,184,961.62	196,656,425.57	721,720,798.21
	List of MDA: Regional Sector			-	-	
	List of MDA: Social Sector	SPL 9.1	<u>10,736,041,503.29</u>	<u>4,144,426,909.51</u>	(6,591,614,593.78)	<u>8,230,849,371.25</u>
	Total Overhead Cost		48,679,148,305.18	41,859,622,297.01	(6,819,526,008.17)	33,577,429,878.56

NOTE	DETAILS	NOTES		2023		2022
			ACTUAL	BUDGET	VARIANCE	ACTUAL
14	GRANTS & CONTRIBUTIONS	-	N	N	N	N
	Grants to Other State Governments - Current					
	Grants to Other State Governments - Capital					
	Grants to Local Governments - Current					
	Grants to Local Governments - Capital					
	Grants to Government Owned Companies - Capital					
	Grants to Government Owned Companies - Current					
	Grants to Private Companies - Capital					
	Grants to Private Companies - Current					
	TOTAL		0.00	0.00	0.00	

15	SUBSIDIES				
	Subsidy to Government Owned Companies				
	Meal Subsidy to Government Schools				
	Subsidy to Private Companies				
	Total	0.00	0.00	0.00	

16	DEPRECIATION CHARGES			
16.1	DEPRECIATION CHARGES - PPE			
			2023	2022
			N	N
	Depreciation Charges - Land & Buildings		5,174,332,304.96	4,427,462,104.55
	Depreciation Charges - Plant & Machinery		1,330,362,364.36	612,760,745.34
	Depreciation Charges - Transport Equipment		3,480,320,197.68	2,720,045,021.24
	Depreciation Charges - Office Equipment		899,999,117.15	753,526,268.31
	Depreciation Charges - IT Equipment		-	43,682,344.36
	Depreciation Charges - Furniture & Fittings		1,289,853,305.56	929,393,595.56
	Depreciation Charges - Roads & Infrastructure		13,937,138,740.39	9,447,018,754.51
	Depreciation Charges - Environmental, Sewage & Dumpsite		1,378,584,970.24	1,348,118,415.74
	Depreciation Charges - Specialized Equipment		1,741,360.00	1,548,960.00
	Depreciation Charges - Forest & Reserve			
	Total		27,492,332,360.34	20,283,556,209.60
16.2	DEPRECIATION CHARGES - INVESTMENT PROPERTY			
			2023	2022
			N	N
	Depreciation Charges - Land & Buildings		393,385,887.22	393,385,887.22
	Depreciation Charges - Infrastructure		-	-
	Depreciation Charges - Plant & Machinery		-	-
	Depreciation Charges - Transport Equipment		-	-
	Depreciation Charges - Office Equipment		-	-
	Depreciation Charges - Furniture & Fittings			
	Total		393,385,887.22	393,385,887.22
	Gross Total - Depreciation		27,885,718,247.56	20,676,942,096.83
	NOTES TO GPFS FOR THE YEA	R ENDED 31ST	DECEMBER 2023	
NOTE	DETAILS	NOTE	2023	2022
17	IMPAIRMENT CHARGES		N	N
17.1	IMPAIRMENT CHARGES - PPE			
	Impairment Charges - Land & Buildings			
	Impairment Charges - Plant & Machinery			
	Impairment Charges - Plant & Machinery Impairment Charges - Transport Equipment			
	Impairment Charges - Plant & Machinery Impairment Charges - Transport Equipment Impairment Charges - Office Equipment			
	Impairment Charges - Plant & Machinery Impairment Charges - Transport Equipment Impairment Charges - Office Equipment Impairment Charges - IT Equipment			
	Impairment Charges - Plant & Machinery Impairment Charges - Transport Equipment Impairment Charges - Office Equipment Impairment Charges - IT Equipment Impairment Charges - Furniture & Fittings			
	Impairment Charges - Plant & Machinery Impairment Charges - Transport Equipment Impairment Charges - Office Equipment Impairment Charges - IT Equipment Impairment Charges - Furniture & Fittings Impairment Charges - Roads & Infrastructure			
	Impairment Charges - Plant & Machinery Impairment Charges - Transport Equipment Impairment Charges - Office Equipment Impairment Charges - IT Equipment Impairment Charges - Furniture & Fittings Impairment Charges - Roads & Infrastructure Impairment Charges - Environmental, Sewage & Dumpsite			
	Impairment Charges - Plant & Machinery Impairment Charges - Transport Equipment Impairment Charges - Office Equipment Impairment Charges - IT Equipment Impairment Charges - Furniture & Fittings Impairment Charges - Roads & Infrastructure Impairment Charges - Environmental, Sewage &			
	Impairment Charges - Plant & Machinery Impairment Charges - Transport Equipment Impairment Charges - Office Equipment Impairment Charges - IT Equipment Impairment Charges - Furniture & Fittings Impairment Charges - Roads & Infrastructure Impairment Charges - Environmental, Sewage & Dumpsite Impairment Charges - Forest & Reserve			
	Impairment Charges - Plant & Machinery Impairment Charges - Transport Equipment Impairment Charges - Office Equipment Impairment Charges - IT Equipment Impairment Charges - Furniture & Fittings Impairment Charges - Roads & Infrastructure Impairment Charges - Environmental, Sewage & Dumpsite			
17.2	Impairment Charges - Plant & Machinery Impairment Charges - Transport Equipment Impairment Charges - Office Equipment Impairment Charges - IT Equipment Impairment Charges - Furniture & Fittings Impairment Charges - Roads & Infrastructure Impairment Charges - Environmental, Sewage & Dumpsite Impairment Charges - Forest & Reserve			
17.2	Impairment Charges - Plant & Machinery Impairment Charges - Transport Equipment Impairment Charges - Office Equipment Impairment Charges - IT Equipment Impairment Charges - Furniture & Fittings Impairment Charges - Roads & Infrastructure Impairment Charges - Environmental, Sewage & Dumpsite Impairment Charges - Forest & Reserve Total			
17.2	Impairment Charges - Plant & Machinery Impairment Charges - Transport Equipment Impairment Charges - Office Equipment Impairment Charges - IT Equipment Impairment Charges - Furniture & Fittings Impairment Charges - Roads & Infrastructure Impairment Charges - Environmental, Sewage & Dumpsite Impairment Charges - Forest & Reserve Total			
17.2	Impairment Charges - Plant & Machinery Impairment Charges - Transport Equipment Impairment Charges - Office Equipment Impairment Charges - IT Equipment Impairment Charges - Furniture & Fittings Impairment Charges - Roads & Infrastructure Impairment Charges - Environmental, Sewage & Dumpsite Impairment Charges - Forest & Reserve Total IMPAIRMENT CHARGES - INVESTMENT PROPERTY Impairment Charges - Land & Buildings Impairment Charges - Infrastructure			
17.2	Impairment Charges - Plant & Machinery Impairment Charges - Transport Equipment Impairment Charges - Office Equipment Impairment Charges - IT Equipment Impairment Charges - Furniture & Fittings Impairment Charges - Roads & Infrastructure Impairment Charges - Environmental, Sewage & Dumpsite Impairment Charges - Forest & Reserve Total IMPAIRMENT CHARGES - INVESTMENT PROPERTY Impairment Charges - Land & Buildings			
17.2	Impairment Charges - Plant & Machinery Impairment Charges - Transport Equipment Impairment Charges - Office Equipment Impairment Charges - IT Equipment Impairment Charges - Furniture & Fittings Impairment Charges - Roads & Infrastructure Impairment Charges - Environmental, Sewage & Dumpsite Impairment Charges - Forest & Reserve Total IMPAIRMENT CHARGES - INVESTMENT PROPERTY Impairment Charges - Land & Buildings Impairment Charges - Infrastructure		- -	
17.2	Impairment Charges - Plant & Machinery Impairment Charges - Transport Equipment Impairment Charges - Office Equipment Impairment Charges - IT Equipment Impairment Charges - Furniture & Fittings Impairment Charges - Roads & Infrastructure Impairment Charges - Environmental, Sewage & Dumpsite Impairment Charges - Forest & Reserve Total IMPAIRMENT CHARGES - INVESTMENT PROPERTY Impairment Charges - Land & Buildings Impairment Charges - Infrastructure Impairment Charges - Plant & Machinery Impairment Charges - Transport Equipment Impairment Charges - Office Equipment			
17.2	Impairment Charges - Plant & Machinery Impairment Charges - Transport Equipment Impairment Charges - Office Equipment Impairment Charges - IT Equipment Impairment Charges - Furniture & Fittings Impairment Charges - Roads & Infrastructure Impairment Charges - Environmental, Sewage & Dumpsite Impairment Charges - Forest & Reserve Total IMPAIRMENT CHARGES - INVESTMENT PROPERTY Impairment Charges - Land & Buildings Impairment Charges - Infrastructure Impairment Charges - Plant & Machinery Impairment Charges - Transport Equipment			

NOTES TO GPFS FOR THE YEAR ENDED 31ST DECEMBER 2023

NOTE	DETAILS	2023	2022
		N	N
	IMPAIRMENT CHARGES - INTANGIBLE ASSETS		
	Impairment Charges - Goodwill		
	Impairment Charges - Patent Right		
	Impairment Charges - Copyright		
	Impairment Charges - Trade Mark		
	Impairment Charges - Franchise		
	Total	0.00	0.00
	TOTAL IMPAIRMENT CHARGES	0.00	0.00
		_	_
18	AMMORTIZATION CHARGES		
	Ammortisation Charges - Computer Software	124,544,178.03	62,272,089.01
	Ammortisation Charges - Research and Development	9,915,970,196.96	3,053,983,932.36
	Ammortisation Charges - Copyright	-	-
	Ammortisation Charges - Trade Mark	-	-
	Ammortisation Charges - Franchise	-	-
	TOTAL	10,040,514,374.99	3,116,256,021.37

NOTE	DETAILS	NOTE	2023	2022
			N	N
19	BAD DEBT CHARGES	SPL 10		
	FOREIGN BAD DEBTS CHARGES			
	Bilateral Bad Debts Charges			
	DOMESTIC BAD DEBTS CHARGES			
	Bad Debt Charges - States			
	Bad Debt Charges - Local Government			
	Bad Debt Charges - Ministries, Department & Agencies			
	Bad Debt Charges - Commercial Debts			
	Bad Debt Charges - Others Debts			
	Total			
	Grand - Total			

20	PUBLIC DEBT CHARGES		14,821,771,212.95	16,502,364,657.27
20.1	FOREIGN INTEREST / DISCOUNT			
	Foreign Interest/Discount on Treasury Bill		-	-
	Foreign Interest/Discount on Short Term Borrowings			
	Total			
20.2	DOMESTIC INTEREST / DISCOUNT			
	Domestic Bank Charges	SPL 10	1,577,800,606.51	1,441,018,827.51
	Domestic Interest/Discount on Short Term Borrowings	SPL 10	13,243,970,606.44	15,061,345,829.76
	Total		14,821,771,212.95	16,502,364,657.27

NOTES TO GPFS FOR THE YEAR ENDED 31ST DECEMBER 2022

NOTE	DETAILS	2023	2022
		N	N
20.3	INSURANCE PREMIUM		
	Interest - Internal Public Debt		

21	GAIN/ LOSS ON DISPOSAL OF ASSET		
	DISPOSAL OF PPE		
	DISPOSAL OF INVESTMENT PROPERTY		
	DISPOSAL OF INTANGIBLE ASSET		

22	GAIN/ LOSS ON FOREIGN EXCHANGE		
	Gain on Exchange Transaction	-	-
	Loss on Exchange Transaction	37,394,339,501.22	5,183,005,362.59
		37,394,339,501.22	5,183,005,362.59

***NOTE: According to IPSAS 4, Paragraph 31, Exchange differences arising from severe devaluation or depreciation of currency against which there is no practical means of hedging should be included in the carrying amount of the related asset. Exchange rate difference for the year 2023 which amounted to N147,665,139,074.30 has been treated in accordance with this paragraph.

23	MINORITY INTEREST SHARE OF SURPLUS/		
	(DEFICIT)		
	Minority Interest Share of Surplus/ (deficit)		
	This represents share of surplus/ deficit due to		
	outsiders/ 3rd parties during the year under review		

DETAILS	NOTE	2023	2022	
		N	N	
CASH AND CASH EQUIVALENTS				
This represents closing balance of cash at hand and held in Banks				
Cash and Bank Balances Held by the Treasury	24.1	19,106,570,341.43	22,468,893,871.19	
Cash and Bank balances Held by MDA	24.2	401,157,227.04	505,077,841.06	
Other Bank of the Treasury	24.3	18,580,652.35	18,580,652.35	
		19,526,308,220.82	22,992,552,364.60	
	CASH AND CASH EQUIVALENTS This represents closing balance of cash at hand and held in Banks Cash and Bank Balances Held by the Treasury Cash and Bank balances Held by MDA	CASH AND CASH EQUIVALENTS This represents closing balance of cash at hand and held in Banks Cash and Bank Balances Held by the Treasury Cash and Bank balances Held by MDA 24.2	N CASH AND CASH EQUIVALENTS This represents closing balance of cash at hand and held in Banks Cash and Bank Balances Held by the Treasury Cash and Bank balances Held by MDA Other Bank of the Treasury 24.1 19,106,570,341.43 24.2 401,157,227.04 0ther Bank of the Treasury 24.3 18,580,652.35	



REPORT OF THE AUDITOR-GENERAL OF EDO STATE

NOTE 24.1 CASH AND BANK BALANCES HELD BY THE TREASURY AS AT 31ST DECEMBER 2023

S/NO.	ECONOMIC CODE	DESCRIPTION	2023	2022
			(₩)	(₩)
1	31010111	Loan Repayment bank Clearing Ac	-	-
2	31010602	Access Bank Plc_0005984271_ESOP	50,029.33	50,029.33
3	31010603	Access Bank Plc_0006658616_IGR/	35.66	35.66
4	31010604	Access Bank Plc_0006663034_IGR	584,235,982.64	113,178,987.54
5	31010605	Access Bank Plc_0022059783_IGR	47.70	47.70
6	31010606	Access Bank Plc_0022079017_Spec	(2,468,127,668.68)	597,665,311.89
7	31010607	Access Bank Plc_0022080705_EDSG	53,824.94	53,824.94
8	31010608	Access Bank Plc_0022058896_Driv	6,377,087.20	5,152,350.01
9	31010609	Access Bank Plc_0689398892_GPA	(129,272,677.29)	203,335,239.96
10	31010610	Access Bank Plc_0692810790_Cons	17.92	17.92
11	31010611	Access Bank Plc_0694584761_Sett	60,740,974.18	258,648,608.37
12	31010612	Access Bank Plc_0696383827_TCOI	2,380,825,096.95	3,265,066,600.93
13	31010613	Access Bank Plc_0696164965_SRA	2,015,294,159.21	4,549,021,725.71
14	31010614	Access Bank Plc_0696164989_VAT	1,231,568,194.67	804,521,115.95
15	31010621	Access Bank Plc_0697484340_ TCO	1,263,215.92	1,263,215.92
16	31010622	Access Bank Plc_0694584747_Tax	49,855.80	49,855.80
17	31010623	Access Bank Plc_0699650502_Capi	925.76	283,030,107.84
18	31010624	Access Bank_0703039587_EDSG DPO	218.55	218.55
19	31010625	Access Bank_0703039893_Naira/ C	942,895.91	942,895.91
20	31010628	Access Bank_0718573865_Term Dep	528,644.28	528,644.28
21	31010629	Access Bank_0058150449_Edo Stat	30,252,425.00	30,252,425.00
22	31010631	Access Bank Plc_0725365848_IGR/	20,670,751.00	20,670,751.00
23	31010632	Access Bank Plc_0725385110_EDSG	1,696,975.09	1,696,975.09
24	31010633	Access Bank Plc_0739607129_CALL	3,685,331.87	3,683,302.12
25	31010634	Access Bank Plc_0764294888_TCO	344,123,244.84	463,435,355.20
26	31010635	Access Bank Plc_0775751235_Paym	13,674,839.99	5,201,246.82
27	31010636	Access Bank Plc_0775750300_Paym	91,581,666.80	(21,924,668.76)
28	31010637	Access Bank Plc_0796511720_NDDC	3,226,052.10	3,226,052.10
29	31010638	Access Bank Plc_0796470928_Fed	51,306.90	51,306.90
30	31010639	Access Bank Plc_0766035348_Heal	294,830,556.44	110,800,826.65
31	31010640	Access Bank Plc_0802123295_Educ	(20,000,000.00)	(20,000,000.00)
32	31010641	Access Bank Plc_0768071634_Acce	4,272.50	4,272.50
33	31010642	Access Bank Plc_0775736009_Mont	676,818,875.31	100,438,825.25



S/NO.	ECONOMIC CODE	DESCRIPTION	2023	2022
			(₩)	(₩)
34	31010643	Access Bank Plc_0775751194_Paym	75,000,801.12	44,793.96
35	31010644	Access Bank Plc_0775750386_Paym	290,800.91	(9,063.86)
36	31010645	Access Bank Plc_0775750142_Paym	(26,107,942.69)	(22,369,191.90)
37	31010646	Access Bank Plc_0777515446_Edo	172,963,514.29	122,560,418.47
38	31010647	Access Bank Plc_0697494395_EDSG	17,750,206.59	58,598,385.34
39	31010648	Access Bank Plc_0697494340_EDSG	57,795,264.02	201,331,122.36
40	31010649	Access Bank Plc_0022066923_SUBE	250,000,000.00	250,000,000.00
41	31010650	Access Bank Plc_0802122295_Educ	7,624,222.73	7,624,222.73
42	31010651	Access Bank Plc_0800177270_Teac	40,000,000.00	40,000,000.00
43	31010652	Access Bank Plc_0022052698_EDSG	-	88,804.03
44	31010653	Access Bank Plc_1384587550_EDSG	10,548,004.59	10,548,004.59
45	31010654	Access Bank Plc_1386839057_1% I	75,319,689.41	217,752,830.85
46	31010655	Access Bank Plc_1379993920_SPEC	8,465,481.15	5,337,211.26
47	31010658	Access Bank Plc_1437188619_VEHI	1,086,768.32	1,086,841.82
48	31010660	Access Bank Plc_********_GPA/	(72.00)	800,000,000.00
49	31010902	Diamond/Access Bank Plc_0025859	(10.78)	(10.78)
50	31010903	Diamond Bank Plc_0046476332_Lan	(4.20)	(4.20)
51	31010904	Diamond Bank Plc0005137366_IG	100.00	100.00
52	31011001	Ecobank Plc_0282006285_IGR	4.20	4.20
53	31011002	Ecobank Plc_0005137366/ 2442036	69,645,944.60	289,046,895.63
54	31011003	Ecobank Plc_2902001533_GPA/TCO	(7,100.22)	(7,100.22)
55	31011004	Ecobank Plc_2902027759_lyekogba	6,253,525.28	6,253,525.28
56	31011005	Ecobank Plc_2442058860_Escrow A	6,032.23	6,032.23
57	31011006	Ecobank Plc_4812047043_Overhead	(1.00)	(1.00)
58	31011007	Ecobank Plc_0283005247_TCO	126.46	126.46
59	31011008	Ecobank Plc_0282019379_IGR Inte	338,709,198.53	308,400,730.33
60	31011009	Ecobank Plc_5540012451_Vehicle_	117,588,508.65	25,686,080.66
61	31011010	Ecobank Plc_2900034524_Edsg_Dep	1,543,656.00	66,564,070.60
62	31011201	FCM Bank Plc0432954019_IGR	352,381,402.79	104,288,189.81
63	31011202	FCM Bank Plc0544047010_GPA	4,731,937.63	4,731,737.63
64	31011204	FCM Bank Plc0132746035_Edo Re	870,206.80	870,206.80
65	31011205	FCM Bank Plc124386301_TCOI	82,152.94	82,152.94
66	31011206	FCM Bank Plc2381157015_Pol. R	3,452,845.64	3,452,845.64
67	31011207	FCMB PlcTerm Deposit	35,274,949.66	19,782,291.88
68	31011208	FCMB PlcTerm Deposit Investme	181,804,011.09	183,353,376.87
69	31011209	FCMB_PLC_EDSG_BENIN_CENTRAL_PAR	44,180,137.90	20,137,342.90
70	31011301	Fidelity Bank Plc0530017247_I	87,316,573.56	65,554,121.10





S/NO.	ECONOMIC CODE	DESCRIPTION	2023	2022
	CODE		(₩)	(₩)
71	31011303	Fidelity Bank Plc5030017302_E	(8.00)	(8.00)
72	31011306	Fidelity Bank Plc. 5030036914 F	98,383.00	98,383.00
73	31011307	Fidelity Bank Plc. 5030117099 B	6,296,129.19	118,589,330.46
74	31011308	Fidelity Bank Plc5030118694_E	5,606,585.54	60,812,719.51
75	31011309	Fidelity Bank Plc5030121582_	958.75	958.75
76	31011401	First Bank Nig. Plc2009596784	133,423,713.53	18,185,680.25
77	31011402	First Bank Nig. Plc2006459257	110,187,796.65	8,261,024.06
78	31011403	First Bank Nig. Plc2013649795	0.06	0.06
79	31011405	First Bank Nig. Plc2014572241	(8.00)	(8.00)
80	31011406	First Bank Nig. Plc2020695822	161,957.91	161,957.91
81	31011407	First Bank Nig. Plc2022141000	(85,810,676.42)	(85,810,676.42)
82	31011409	First Bank Nig. Plc2022141103	57,355,656.48	195,909,698.54
83	31011410	First Bank Nig. Plc2021181025	(0.27)	(0.27)
84	31011411	First Bank Nig. Plc2021180853	24.00	24.00
85	31011412	First Bank Nig. Plc2010268438	53,468,287.58	34,571,467.94
86	31011413	First Bank Nig. Plc2020058126	780.00	780.00
87	31011414	First Bank Nig. Plc2020058377	112,230.97	112,230.97
88	31011415	First Bank Nig. Plc2024868833	9.91	9.91
89	31011416	First Bank Nig. Plc2019480882	(676,287.19)	(676,287.19)
90	31011418	First Bank Nig. Plc2038392911	121,739,995.46	50,227,304.37
91	31011419	First Bank Nig. Plc2040649472	865,034,436.10	113,252,858.47
92	31011420	First Bank Nig. Plc2040649551	(4,028,878,714.87)	(2,116,907,056.49)
93	31011421	First Bank Nig. Plc2041055542	482.84	482.84
94	31011422	First Bank Nig. Plc*******	499,965,493.21	499,965,493.21
95	31011423	First Bank Nig. Plc2041055384	9,516,351.69	9,516,351.69
96	31011424	First Bank Nig. Plc2041521452	(1,497,471.78)	(1,430,417.65)
97	31011425	First Bank Nig. Plc2041521610	267,107.19	(5,887,242.85)
98	31011426	First Bank Nig. Plc2041521562	20,021,021.20	10,404,731.20
99	31011427	First Bank Nig. Plc2042175216	480,638,584.35	
100	31011428	First Bank Nig. Plc2042175285	16,886,491.40	
101	31011501	Guaranty Trust BK 0031636471 C	49,874.52	49,874.52
102	31011502	Guaranty Trust BK _0031880645_I	8,634,318.12	124,075,523.43
103	31011503	Guaranty Trust BK _0031636464_G	4,007,610.15	4,007,610.15
104	31011505	Guaranty T. Bank Plc412400464	(0.61)	(0.61)
105	31011604	Heritage/Enterp Bk_6001488806_O	22,318,300.39	33,783,421.17
106	31011901	Keystone Bk_1002818635_IGR	(0.97)	(0.97)
107	31011903	Keystone Bk_10021882807_GPA	99,788.50	99,788.50





S/NO.	ECONOMIC CODE	DESCRIPTION	2023	2022
			(₩)	(₩)
108	31011904	Keystone Bank_1000699920_EDSG P	27,146.90	17,637,044.88
109	31011905	Keystone Bank_1005912149_Settle	210,992,147.73	33,582,995.92
110	31012003	Mainstreet Bank_2276942149614_T	762,172.90	762,172.90
111	31012201	Skye Bank Plc_11770005403_TCO1	(6,202,026.89)	(6,202,026.89)
112	31012204	Skye Bank Plc_1770412223_SRA	9.46	9.46
113	31012207	Skye Bank Plc_1770413244_Proj E	(52.30)	(52.30)
114	31012209	Skye Bank Plc_1790094342_IGR/In	14,122,600.80	38,730,906.24
115	31012210	Skye Bank Plc_1750002756_Spec.	(0.29)	(0.29)
116	31012212	Skye Bank Plc_1790134996_IGR/ R	4,869,505.30	4,013,575.44
117	31012302	Stanbic IBTC_9202433231_GPA	(0.05)	(0.05)
118	31012305	Stanbic IBTC_9201800485_IGR/Pay	63,724,738.84	39,540,620.06
119	31012401	Sterling Bank_0014031660_IGR	0.08	0.08
120	31012403	Sterling Bank_0014015437_GPA	3,752,550.34	3,859,964.31
121	31012407	Sterling Bk Plc_0023982793_IGR/	168,536,352.83	56,578,395.87
122	31012408	Sterling Bk Plc_0029504355_IGR	150,397,629.87	7,770,438.06
123	31012409	Sterling Bk Plc_0062962350_IGR/	(55,350,667.64)	813,368,675.54
124	31012410	Sterling Bk Plc_0063757256_Capi	(895,857,918.75)	1,208,083,728.58
125	31012411	Sterling Bk Plc_0063869243_EDSG	40,515.98	40,515.98
126	31012412	Sterling Bk Plc_0072563053_2nd	378,394.19	378,394.19
127	31012413	Sterling Bk Plc_0067029713_CDS/	157,708.08	484,658,544.97
128	31012414	Sterling Bk Plc_0073415537_Inve	135,768,464.18	723,922,677.00
129	31012415	Sterling Bk Plc_0076824554_Covi	1,753,624.06	1,753,624.06
130	31012416	Sterling Bk Plc_0065407304_Comm	608,432.51	452,537,497.90
131	31012417	Sterling Bk Plc_0076504960_SPEC	3,531,405.69	13,684,141.60
132	31012418	Sterling Bk Plc_********_EDSG	-	-
133	31012419	Sterling Bk Plc_0076859794_COVI	7,600,000.00	7,600,000.00
134	31012420	Sterling Bk Plc_0086596940_EDSG	750,304,216.03	505,959,901.76
135	31012421	Sterling Bk Plc_0085416638_EDOG	4,105,335.52	54,106,464.27
136	31012422	Sterling Bk Plc_0087608594_EDSG	8,038,132,564.10	259,409.44
137	31012423	Sterling Bk Plc_0087608934_REVE	(29,288,413.02)	73,213,780.85
138	31012424	Sterling Bk Plc_0087315010_EDSG	222,171,594.68	333,872.50
139	31012425	Sterling Bk Plc_0092013349_EDSG	14,512,500.00	14,500,000.00
140	31012426	Sterling Bk Plc_0086902329_EDSG	3,908.87	1,000,000,000.00
141	31012427	Sterling Bk Plc_0092552833_EDSG	615,148,379.53	
142	31012428	Sterling Bk Plc_0093268641_EDSG	260,063,179.80	
143	31012429	Sterling Bk Plc_0093918647_Mini	4,462.50	
144	31012501	UBA Plc_1003640482_M.V Loan Ref	77,239,325.85	77,239,325.85





S/NO.	ECONOMIC CODE	DESCRIPTION	2023	2022
			(H)	(1)
145	31012502	UBA Plc_1004132993_IGR	85,396.91	85,396.91
146	31012503	UBA Plc_1004120150_IGR	249,207.46	249,207.46
147	31012505	UBA Plc_1003730017_IGR/EXP	86,329,378.07	69,671,733.78
148	31012506	UBA Plc_1012055709_Dep/Spec Rev	119,864,491.05	48,529,829.00
149	31012507	UBA Plc_1013246977_Edo H/R-Lago	1,193,941.48	1,193,941.48
150	31012508	UBA Plc_1013288601_Unclaimed Sa	45,755,707.29	86,479,290.86
151	31012509	UBA Plc, B/C_1013759530_lguosa	10,025,052.49	10,025,052.49
152	31012510	UBA Plc, B/C_1014370732_Proj Es	0.01	0.01
153	31012511	UBA Plc, B/C_1014370725_Loan Re	221,575.71	221,575.71
154	31012512	UBA Plc, B/C_1014811873_GPA	12,544,908.28	12,544,908.28
155	31012516	UBA Plc, B/C_1017207637_TCOI	2,903,323.90	2,903,323.90
156	31012517	UBA Plc, B/C_1018133861_Land Us	430,961.20	430,961.20
157	31012518	UBA Plc, B/C_1001021218_Misc A/	1,209,634.95	1,209,634.95
158	31012519	UBA Plc, B/C_1010250531_IGR	68,473,777.08	199,465,757.18
159	31012520	UBA Plc0040000414_TCO I	180,042.23	180,042.23
160	31012521	UBA Plc2033378216_Pen. &	0.50	0.50
161	31012522	UBA Plc, B/C_1022751950_Covid 1	1,807.41	1,807.41
162	31012603	Union Bank Plc_0014765769_Fores	98,529.50	98,529.50
163	31012604	Union Bank Plc_0010847166_VAT \$	49,421.24	49,421.24
164	31012606	Union Bank Plc_0035015410_G.P.A	1,050,868.77	1,050,868.77
165	31012608	Union Bank Plc_0065630140_IGR	114,755,399.48	41,454,182.72
166	31012701	Unity Bank Plc_0012188606_M/V N	2.10	2.10
167	31012703	Unity Bank Plc_0024705354_G.P.A	24.00	24.00
168	31012707	Unity Bank Plc_0026061007_IGR	81,087,911.88	61,963,783.74
169	31012708	Unity Bank Plc_0017995261_IGR/I	62,198.61	27,323,155.87
170	31012801	WEMA Bank Plc_0122146651_IGR	284,070,699.31	13,552,537.11
171	31012802	WEMA Bank Plc_0122307656_GPA	269,849.94	269,849.94
172	31012901	Zenith Bank Plc_1010501196_Fert	48,243.63	48,243.63
173	31012905	Zenith Bank Plc_1011866072_C of	0.05	0.05
174	31012906	Zenith Bank Plc_1012019318_EDPA	0.03	0.03
175	31012907	Zenith Bank Plc_1012017211_EDSG	49,033,233.75	
176	31012909	Zenith Bank Plc_1012656997_Mis	(0.99)	(0.99)
177	31012910	Zenith Bank Plc_1012840633_Vehi	0.10	0.10
178	31012913	Zenith Bank Plc_1013851823_Land	50,172.13	50,172.13
179	31012914	Zenith Bank Plc_1013885860_Drug	0.24	0.24
180	31012916	Zenith Bank Plc_1014282002_Manu	150,281,216.16	68,000,451.12



S/NO.	ECONOMIC	DESCRIPTION	2023	2022
	CODE			
			(#)	(#)
181	31012919	Zenith Bank Plc_1012897833_Edo	45,169,600.00	45,169,600.00
182	31012920	Zenith Bank Plc_1130004993_IGR/	931,052,712.21	1,930,086,649.25
183	31012921	Zenith Bank Plc_1016440141_10%	(30,000,000.00)	(30,000,000.00)
184	31012922	Zenith Bank Plc_Interswitch_Gar	502,972.26	502,972.26
185	31012923	Zenith Bank Plc_Manual_Garnishe	5,030,000.00	
186	31012924	Zenith Bank Plc_EDSG_INVESTMENT	112,709,008.52	124,628,737.27
187	31012925	Zenith Bank Plc_1228566185_IGR	808,316,933.81	
188	31012927	Zenith Bank Plc_1228696309_EDPH	27,925,956.46	
189	31013002	Globus Bank Ltd_1000065507_IGR	1,011,658,982.92	1,466,122,043.59
190	31013003	Globus Bank PLC_1000193875_EDPH	3,014,701.03	
191	31013051	Standard Chartered Bank_0005454	20,105,415.32	15,196,981.04
			19,106,570,341.43	22,468,893,875.19

NOTES TO GPFS FOR THE YEAR ENDED 31ST DECEMBER 2023 **NOTE 24.2**

CASH AND BANK BALANCES HELD BY MDAs AS AT 31ST DECEMBER 2023

S/N	MDAs	BANK	ACCOUNT NO.	2023	2022
				(₩)	(₩)
1	Ministry of Agriculture	Sterling	0069539128	-	4,514.00
2	Edo State Council for Arts and Culture	Access	0777542491	3,733.97	202.06
3	Ministry of Women Affairs and Social Dev.	Wema	0122381131	5,676.58	1,599,746.08
4	Ministry of Women Affairs and Social Dev.	Sterling	0068885622	11,007,129.08	2,945,650.00
5	Edo State Library Board	Sterling	0068859234	-	1,606.46
6	Dir. of Administration	UBA	1007709622	-	80,540.00
7	Dir. of Administration	Access	0778570158	-	19,317,536.67
8	Ministry of Budget & Economic Planning	Sterling	0068703904	37.76	175.19
9	Ministry of Budget & Economic Planning	Sterling	0068700570	356.16	380.35
10	Edo State Emergency Management Agency	Sterling	0070572743	-	5,153.37
11	Dir. of Cabinet Pol. & S.S	Sterling	0068757691	-	1,154.69
12	Dir of Establishment	Sterling	0019938472	-	220,110.58
13	Edo State Waste Management Board	Sterling	0068703045	-	105,856.54
14	Ministry of Arts, Culture & Tourism	Sterling	0068742572	1.25	100.00
15	Office of the Accountant-General	Access	0777038219	-	337.47
16	Ministry of Solid Minerals	Sterling	0068779338	-	15.50
17	Law Reform Commission	Zenith	1013015207	(706.62)	295.82
18	Office of the Head of Service	Zenith	1013793413	1,150.95	1,671,659.98
19	Office of SACA	Access	0791514087	-	-
20	Ministry of Local Govt. & Comm. Affairs	Sterling	0068770524	-	23.95
21	Edo State Public Procurement Agency	Sterling	0068699652	475.38	963.21
22	Office of the SSG	Sterling	0069022684	-	-
23	Ministry of Justice	Access	0777522851	-	22,082.31

CASH AND BANK BALANCES HELD BY MDAs AS AT 31ST DECEMBER 2023 Contd.

S/N	MDAs	BANK	ACCOUNT NO.	2023	2022
				(₩)	(₩)
24	Information Comm. Tech. Agency (ICTA)	Sterling	068742194	108.30	404.03
25	Ministry of Environment and Sustainability	Sterling	0068703791	1,486.00	3,828.42
26	Ministry of Youths, Sports & Special Duties	Sterling	0068742871	3,502.09	684.82
27	Civil Service Commission	Access	0777522480	4,366.61	107.11
28	Ministry of Energy & Water Resources	Sterling	0068724974	-	-
29	Public Private Partnership	Sterling	0014132079	358.98	-
30	Public Private Partnership	Sterling	0068502688	31,811,649.94	-
31	Edo State Pension Bureau	Access	0818586385	-	4,983.50
32	Edo State Pension Bureau	Zenith	1015187915	-	201.54
33	Office of the Deputy Governor	UBA	101xxxxx52	44,475.28	2,686,285.35
34	Ministry of Health	Heritage	6001488909	14.50	-
35	Ministry of Health	UBA	1013999974	280.00	-
36	Ministry of Health	Sterling	0013987117	-	72,766.48
37	EDHA Service Commission	Access	0800970969	652.31	488.31
38	Office of the Auditor-General (State)	Access	0777371420	110.84	835,710.56
39	Min. of Communication & Orientation	Sterling	0068699456	4,002,775.97	839.02
40	Min. of Finance	Access	0777037573	4,298,402.95	3,095.23
41	Min. of Physical Planning	Sterling	0068770122	-	483.34
42	Min. of Physical Planning	Sterling	0068769960	-	
43	Min. of Physical Planning	Sterling	0068770122	-	
44	Liaison Office Abuja	Sterling	0069085766	-	-
45	Edo Dev. & Property Agency (EDPA)	Sterling	0068869970	-	424,502.62
46	EDSIEC	Access	0778017136	-	479.53
47	Min. of Infrastructure (Overhead)	Sterling	0068559170	220.90	
48	Min. of Infrastructure	Sterling	0067608215	-	598,801.77
49	Rural Electricity Board (REB)	Sterling	0013987966	-	-
50	Min. of Wealth Creation	Sterling	0068700233	-	
51	Min. of Science & Tech.	Sterling	0068834802	397.88	793.66
52	EDSTMA (Edo State Traffic Mgt. Agency)	Polaris	4060010945	50.00	6,792.96
53	Auditor-General Local Govt.	Access	0778766111	4,709.79	1,570.89
54	Hospital Managment Board	Zenith	1011814547	,,	2,337,850.30
55	Hospital Managment Board	Zenith	1011901968	-	883,708.79
56	Urban Waterboard	UBA	1013235320	-	1,021,270.73
57	Min. of Education	Sterling	0068742101	-	56,650,778.02
58	Edo State Multidoor Court	Access	0763081262	175.48	213.64
59	Edo State Geographic Information Service	Access	0777810464	58,195,116.97	567,342.54
	(GIS)	7.100000	0777020101	33,233,223.37	307,3 .=.3 .
60	Edo Agric B12 Business Invest Summit	UBA	1016161912	-	-
61	Min. of Agric - Overhead	UBA	1014869252	-	7,834,400.87
62	Min. of Energy and Electricity	Sterling	0075864586	102.93	785,668.28
63	Edo State Rural Water Sanitation Authority (STRUWASSA)	Access	1237962408	734.65	-
64	Edo State Essential Drugs Programme	Access	0777303607	-	24,771.20
65	Edo State High Court of Justice	Access	0727595162	-	31,354,055.50
66	EDHA Service Commission	FCMB	-		, : = , : = : = :



CASH AND BANK BALANCES HELD BY MDAs AS AT 31ST DECEMBER 2023 Contd.

	MDAs	BANK	ACCOUNT NO.	2023	2022
·				(₦)	(₦)
67	EDHA Service Commission	Union	-		-
68	Edo State CGS/MDGs 2012	Zenith	1013231742		859,931.97
69	Edo State CGS-MDGs 2011	Zenith	1012736336		14,763,260.53
70	Edo State CGS-MDGs 2009	Ecobank	2902031895		83,263,579.81
71	Edo State CGS-MDGs	Ecobank	2902029234		54,371,255.66
72	CGS Operational Cost A/c	Zenith	1012308588		837,515.09
73	2017 CGS-SDGs	Access	0768319163		459,875.73
74	2018 CGS-SDGs	Access	0794146373		3,222,055.72
75	SDGs Special Cost Accounts	Sterling	0070141530		1,602,985.58
76	EDS 2018 CGS-SDGs Operational Cost Accounts	Sterling	0071618004		1,708,438.70
77	Lagos Liaison Office	Sterling	11006656	1,604.43	1,765.72
78	Ministry of Water Resources	Sterling	0068724974	91.28	787.56
79	Edo State Judicial Service Commission	Access	0800349262	3,358.76	1,132.19
80	Edo State Sports Council	Access	0778476913	321.64	805.83
81	Post Primary Education Board	Sterling	0070109930	22,867.73	64.16
82	Edo Christian Pilgrims Welfare Board	Sterling	0013977990	9,510,491.91	13,659,314.74
83	Edo State Pub. Building and Maintenance Agency	Access	1462840911	-	4,795.80
84	Edo State Liaison Office, Abuja	Access	1233142907	_	-
85	Min. of Agric - Edo CACS - OH taken	Sterling	0075083572	-	
86	Min. of Agric - CACS	Sterling	0070805380		
87	Min. of Agric - Agripreneur	Sterling	0063908065		-
88	State Universal Basic Education Board (SUBEB)	Access	0022066923		2,626,367.60
89	Edo State Primary Healthcare Dev. Agency	Zenith	1015502727		104,414,221.55
90	Muslim Pilgrims Welfare Board	UBA	1001223586	46,485,113.58	-
91	General Service/Human Resources	Access	0778570158	-	19,317,536.67
92	Audit Service Commission	Access	1534795756	-	6,369.01
93	Edo Skills Development Agency	Sterling	0078609072	-	1,836.52
94	Ministry of Industry, Trade & Cooperative	Sterling	0068700233	44.30	546.25
95	Edo State Investment Promotion Office	Zenith	1220925870	(1,408.58)	916,782.84
96	Edo State Primary Healthcare Dev. Agency	Fidelity	5030102217	-	20,836,025.86
97	Board for Tech & Vocational Education	Access	0019044287	-	118,144.39
98	Local Government Service Commission	Access		-	97.89
99	Government House & Ptotocol	First Bank	2041123186	-	796.25
100	Government House & Ptotocol	Globus Bank	1000131570	-	568.20
101	Ministry of Mining and Energy	Sterling	0068779338	-	333.23
102	EDSG Transformation Office	Globus Bank	1000174397	-	
103	Dir. Of Special Duties	Sterling	0092192334	179.07	
104	EDSG Muslim Pilgrim Welfare Board	Unity	0012077915	186,121,127.14	
105	EDSG Transportation Authority	Sterling	0092391890	,,	
106	EDSG Security Vigilante Network	Access	1805760377	36,837,623.74	
107	EDSG Independent Electoral Commission	Access	0778017138	1,220.12	
108	EDSG Muslim Pilgrim Welfare Board	Union	0017190971	12,494,442.16	
109	EDSG Social Investment Program	Access	0786874725	10,162.62	
110	EDSG Fleet Management Service	Zenith	1228516647	248,405.87	
111	EDSG Flood, Erosion and Watershed	Globus Bank	1000147380	34,034.39	
	1 · · · · · · · · · · · · · · · · · · ·	C.C.C.G. Dank	1000147000	54,054.55	1
111	Management Agencies				

NOTES 24.3

OTHER BANK OF THE TREASURY

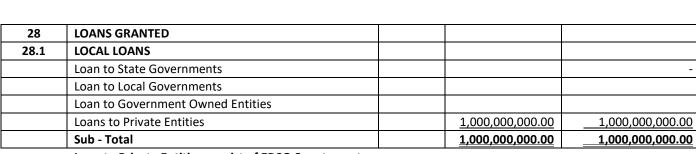
	N	N
Balance as at 1/1/2015 (inclusive of interest)		
£112,501 @ 2001 rate of £1=165.0976645	18,573,652.35	
Jan – Dec		
Total		18,573,652.35
(Deposit)/Advance		7,000.00
Total		18,580,652.35

NOTES				
25	INVENTORY	NOTES		
_			2023	2022
-			И.	N
_	Medical Stores			
_	Engineering Stores			
_	Industrial & Chemical Stores			
_	Equipment/Spare Parts			
_	Stationery	_		
_			_	<u>-</u>

26	RECEIVABLES		_	=
26.1	ADVANCES		_	_
	Advance to MWCCE	SPL 11.1	1,690,000,000.00	1,690,000,000.00
	Administrative Advances - CAC Loan	SPL 11.2	1,816,145,777.31	1,816,145,777.31
	Advances to LGCs on Cashless Rollout Technology	SPL 11.3	7,988.23	7,988.23
·	Advances on FGN Bailout to LGCs	SPL 11.4	4,977,976,253.61	5,346,725,879.88
			8.484.130.019.15	8.852.879.645.42

26.2	ARREAS OF REVENUE			
	Receivables	SPL 11.5	20,090,686,895.27	12,338,519,473.79
			-	-
	TOTAL		20,090,686,895.27	12,338,519,473.79
			ı	ı
	Grand Total		28,574,816,914.42	21,191,399,119.21

NOTE		NOTES	2023	2022
_			H	H.
27	PREPAYMENTS			
	Ministry of Infrastructure	SPL 12	595,710,965.88	1,264,579,538.54
	Min. of Environment & Public Utilities	SPL 12	345,678,961.41	345,678,961.41
	Ministry of Physical Planning	SPL 12	-	500,933,593.11
	Ministry of Education	SPL 12	436,500,000.00	436,500,000.00
			_	ı
	TOTAL		<u>1,377,889,927.29</u>	2,547,692,093.06



Loan to Private Entities consist of EDSG Counterpart fund contribution to BOI SMSME Loan scheme

28.2	FOREIGN LOANS		
	Loan to Foreign Governments	-	-
	Loan to Foreign/International Organizations	_	
	Sub – Total	·	
	TOTAL LOAN GRANTED	1,000,000,000.00	1,000,000,000.00

29	INVESTMENTS			
29.1	LOCAL INVESTMENTS			
	Local Investments: Investments in Associates	SPL 13	2,285,382,946.24	2,285,382,946.24
	Local Investments: Investments in Controlled Entities	SPL 13	2,213,948,189.19	1,240,144,583.57
	SUB-TOTAL		4,499,331,135.43	3,525,527,529.81

NOTE		NOTES	2023	2022
-			N	N
29.2	FOREIGN INVESTMENTS			
	Foreign Investments: Quoted Companies			
	Foreign Investments: Non- Quoted Companies			
	SUB-TOTAL		-	-
	TOTAL INVESTMENT		4,499,331,135.43	<u>3,525,527,529.81</u>



REPORT OF THE AUDITOR-GENERAL OF EDO STATE

NON-CURRENT ASSETS													
DETAILS													
a) PROPERTY, PLANT & EQUIPMENT	Land	Building	Plants & Equipments	Motor Vehicles	Office Equipment	IT Equipment	Furniture & Fittings	Roads & Infrastructure	Environment, Sewage Dump Site	Forest Reserve	Specialized Assets	Construction Work in Progress	Total
		2%	10%	20%	25%	33.33%	20%	4%	5%	0%	20%		
Cost	-												
Balance As at 1/1/2023	7,136,780,000.00	221,373,105,227.57	6,127,607,453.35	13,600,225,106.21	3,014,105,073.23	798,086,063.86	4,646,967,977.80	236,175,468,862.76	26,962,368,314.75	242,226,808,800.00	7,744,800.00	1,048,185,256.64	763,117,4
Additions During the year	_	36,261,207,854.90	7,176,016,190.26	3,801,375,882.17	585,891,395.37	-	1,802,298,550.00	56,189,200,734.70	609,331,090.04		962,000.00		106,426,2
W.I.P Completed	-	-	-	-	-	-	-	-	-	-	-	-	
Prepayment Retired		1,082,302,165.77						87,500,000.00					1,169,8
Exchange rate difference from severe currency Devaluation ****	=	=	=	=	=	=	=	55,976,298,912.26	54,294,500,660.64	=	=	Ξ	110,270,7
Balance As at 31/12/2023	7,136,780,000.00	258,716,615,248.24	13,303,623,643.61	17,401,600,988.38	3,599,996,468.60	798,086,063.86	6,449,266,527.80	348,428,468,509.72	81,866,200,065.43	242,226,808,800.00	8,706,800.00	1,048,185,256.64	980,984,3
Accumulated Depreciation													
Balance As at 1/1/2023		19,328,409,055.38	1,440,136,253.61	9,677,124,881.31	2,342,070,258.11	710,708,269.13	2,088,951,615.54	30,575,560,196.80	4,610,916,966.33	_	1,548,960.00	_	50,491,8
Charge for the year	_	5,174,332,304.96	1,330,362,364.36	3,480,320,197.68	899,999,117.15	-	1,289,853,305.56	13,937,138,740.39	1,378,584,970	-	1,741,360.00	-	27,492,3
Balance As at 31/12/2023	-	24,502,741,360.35	2,770,498,617.97	13,157,445,078.99	3,242,069,375.26	710,708,269.13	3,378,804,921.10	44,512,698,937.19	5,989,501,936.57	-	3,290,320.00	-	98,267,7
Carrying Amount/Net Book Value													
Balance As at 31/12/2023	7,136,780,000.00	234,213,873,887.89	10,533,125,025.64	4,244,155,909.39	357,927,093.34	87,377,794.73	3,070,461,606.70	303,915,769,572.53	75,876,698,128.86	242,226,808,800.00	5,416,480.00	1,048,185,256.64	882,716,5
Balance As at 31/12/2022												,,	

^{***}NOTE: According to IPSAS 4, Paragraph 31, Exchange differences arising from severe devaluation or depreciation of currency against which there is no practical means of hedging has been included in the carrying amount of the related asset



30.1	DETAILS:	2023	2022
		N	N
	LAND	7,136,780,000.00	7,136,780,000.00
	LAND & BUILDING		
	Land & Buildings - Office	258,141,176,078.38	233,623,497,088.35
	Land & Buildings - Residential	522,621,644.86	512,468,241.52
	Land & Buildings - Other Storage Facilities	<u>52,817,525.00</u>	40,817,525.00
	Sub-total Sub-total	258,716,615,248.24	234,176,782,854.87
	PLANT & MACHINERY		
	Earth Moving Equipment - Bull Dozers	35,667,844.00	35,667,844.00
	Industrial Equipment	35,486,000.00	35,486,000.00
	Plants and Equipment	1,793,140,324.91	1,472,256,432.80
	Power Plants	-	-
	Specialized Equipment	3,055,499,828.30	2,217,896,952.53
	Broadcast And Communication	1,355,798,278.75	1,208,123,000.00
	Equipment		
	Laboratory/Medical Equipments	6,979,839,255.53	1,109,985,111.90
	Power Generating Sets	48,192,112.12	48,192,112.12
	Sub-total	13,303,623,643.61	6,127,607,453.35
	TRANSPORTATION EQUIPMENT SHIPS		
	Sea Boats	-	
		17 401 600 000 20	16 526 251 006 46
	Motor Vehicles	17,401,600,988.38	16,536,351,086.46
	Motor Cycles	 	-
	Bicycles		=
	Sub-total Sub-total	17,401,600,988.38	16,536,351,086.46
	OFFICE EQUIPMENT		
	Computers	2,030,699,535.20	1,747,910,207.41
	Printers	13,500.00	13,500.00
	Scanners	41,858,004.83	40,559,543.78
	Fax Machine	-	-
	Photocopiers	653,000.00	653,000.00
42			
	DETAILS:	2023	2022
	Office Equipment	1,520,987,428.57	1,219,183,822.04
	Type-writers	-	-
	Shredding Machine	-	-
	Television Set	-	-
	Radio Sets	5,785,000.00	5,785,000.00
	Air-Conditioner	3,7 53,553.00	-
	Binding Equipment		
	- , ,	2 500 000 404 50	
	Sub-total Sub-total	3,599,998,491.60	3,014,107,095.23



DETAILS:	2023	2022
	N	N
IT EQUIPMENT		
IT Equipment	798,086,063.86	798,086,063.86
	<u> </u>	<u>-</u>
Sub-total	798,086,063.86	798,086,063.86
FURNITURE & FITTINGS		
Chairs	5,520,840,531.49	3,719,401,981.49
Tables	33,757,630.00	33,757,630.00
 Air-Conditioner	2,775,000.00	2,775,000.00
Refridgerators	2,913,500.00	2,913,500.00
Safes/ File Cabinets/ Cupboards	1,840,000.00	1,840,000.00
Furniture & Fitting - General	887,139,866.31	886,279,866.31
Sub-total Sub-total	6,449,266,527.80	4,646,967,977.80
INFRASTRUCTURE		
Rails	-	-
Roads & Bridges	284,680,051,158.11	182,011,766,082.65
Street Light	46,790,729,597.72	40,614,697,400.97
Harbours/ Sea Ports	-	-
Zoos, Parks & Reserves	-	-
Security Installations/ Equipment	9,754,991,466.42	6,595,629,783.56
Electricity Transmission Network	6,831,391,557.81	5,922,285,123.11
Water Distribution Network	370,305,829.66	1,035,591,572.47
Sewage/Drainage Network	-	-
Dams	998,900.00	998,900.00
Specialized Research Equipment	-	-
Sub-total	348,428,468,509.72	236,180,968,862.76
ENVIRONMENT, SEWAGE DUMP SITE	, -, -, -, -, -, -, -, -, -, -, -, -,	
Sewage/ Drainage Network	81,866,200,065.43	33,322,449,136.73
Serrage, Stanlage Herriotik	01,000,200,000.10	33,322,113,230.73
Sub-total	81,866,200,065.43	33,322,449,136.73
FOREST RESERVE	01,000,100,0000	
Forest Reserve	242,226,808,800.00	242,226,808,800.00
Sub-total	242,226,808,800.00	242,226,808,800.00
	_ :=,===,===,===	_ :=,===,===
Specialized Assets		
Fire Fighting Equipment	8,706,800.00	7,744,800.00
The Highenia Equipment	8,706,800.00	7,744,800.00
		<u> </u>
DETAILS:	2023	2022
Construction Work in Progress		2022
Land & Buildings - Office	1,048,185,256.64	1,048,185,256.64
Land & Buildings Office	1,040,103,230.04	1,0-0,103,230.04
 CROSS TOTAL AT COST	000 403 030 330 54	705 222 027 265 72
GROSS TOTAL AT COST	980,182,038,229.51	785,222,837,365.70



31	FIXED ASSETS - INVESTMENT PROPERTY		
		BUILDINGS	BUILDINGS
		2%	2%
	COST		
	Balance As at January	19,669,294,361.18	14,588,665,452.86
	Additions During the year		5,080,628,908.32
	Balance As at December	19,669,294,361.18	19,669,294,361.18
	ACCUMULATED DEPRECIATION:		
	Balance As at January	1,558,505,814.40	1,165,119,927.18
	Charge for the Year	393,385,887.22	393,385,887.22
	Balance As at December	1,951,891,701.63	1,558,505,814.40
	NET BOOK VALUE	_	-
	Balance as at 31st December	<u>17,717,402,659.55</u>	18,110,788,546.78
31.1	DETAILS:	2023	2022
		N.	N
	INVESTMENT LAND & BUILDING		
	Land & Buildings - Office	-	-
	Land & Buildings - Other Storage Facilities	5,070,018,085.80	5,070,018,085.80
	Land & Buildings - Residential	14,599,276,275.38	<u>14,599,276,275.38</u>
		19,669,294,361.18	19,669,294,361.18

32	INTANGIBLE ASSETS			
		COMPUTER	RESEARCH AND	TOTAL
		SOFTWARE	DEVELOPMENT	
		20%	20%	
		N	N	N
	COST			
	Opening Balance	622,720,890.13	30,539,839,323.57	31,162,560,213.70
	Additions during the year	-	19,040,011,661.23	19,040,011,661.23
	Prepayment Retired	-	- 1	
	Closing Balance	622,720,890.13	49,579,850,984.80	50,202,571,874.93
	ACCUMULATED AMORTIZATION:			
	Balance As at 1/1/2023	273,794,377.99	7,771,718,333.60	8,045,512,711.59
	Charge for the Year	124,544,178.03	9,915,970,196.96	10,040,514,374.99
	Balance As at 31/12/2023	398,338,556.02	17,687,688,530.56	18,086,027,086.58
	NET BOOK VALUE			
	Balance AS AT 31/12/2023	224,382,334.11	31,892,162,454.24	32,116,544,788.35
	Balance AS AT 31/12/2022	348,926,512.14	22,768,120,989.97	23,117,047,502.11

33	DEPOSITS	TOTAL	2023	2022
	Contract Retention Fee	-	-	-
	Prison In-Mate Deposit	=	<u>-</u>	
		<u>-</u>	<u>:</u>	<u>.</u>



34	LOANS & DEBTS (SHORT-TERM)	_	_	_
		Total	2023	2022
		N	N	N
	Short Term Borrowing			
	Balance Brought Forward	-	-	-
	ADD:			-
	Additions within the Year	-	-	-
	Accumulated Interest/Charges	<u>-</u>	<u>=</u>	-
	Sub-Total (A)	-	<u>=</u>	-
				-
	LESS:			-
	Repayments for the Year	-	-	-
	Accumulated Interest/Charges			
	Paid in the Year	-	-	-
	Loan Reclassification	=	<u>=</u>	-
	Sub-Total (B)	-	Ξ	-
	Closing Balance	- =	<u>.</u>	-

35	UNREMITTED DEDUCTIONS	BAL. B/D	DEDUCTIONS DURING YR.	REMITTANCES DURING YR.	BAL. C/D
	UNREMITTED TAXES				-
	UNREMITTED DEDUCTIONS FROM SALARY				
35.1	UNREMITTED TAXES				
	UNREMITTED TAXES: PAYE				
	UNREMITTED TAXES: WHT				
	UNREMITTED TAXES: EDSG DEV. LEVY				
	UNREMITTED TAXES: VALUE ADDED				
	TAXEDSG DEV. LEVY				
35.2	UNREMITTED DEDUCTIONS FROM SALARY	_	_		
	NATIONAL HEALTH INSURANCE SCHEME				
	CONTRIBUTORY PENSION SCHEME				
	UNION DUES				
	CO-OPERATIVE SOCEITY				
	NATIONAL HOUSING FUND				
	WELFARE LOAN SCHEME				
	POVERTY ALLEVIATION SCHEME				

UNREMITTED DEDUCTIONS FROM SALARY	BAL. B/D	DEDUCTIONS DURING YR.	REMITTANCES DURING YR.	BAL. C/D
PRESIDENTIAL MVA SCHEME				
PRESIDENTIAL PIONEER CAR REFURBISHING LOAN SCHEME				
REFUSE DISPOSAL DEDUCTION				
LOAN DEDUCTIONS				
PAYCUT RECOVERABLE				
OTHER DEDUCTIONS				



36	ACCRUED EXPENSES (INCLUDING PENSION & GRATUITY)		2023	2022
			N	N
	Personnel Emoluments		-	-
	Pension, Gratuity & Accrued Right	SPL 15	24,948,098,507.08	25,296,598,803.62
	Professional Fees			
	Goods & Services			
	Utilities			
	Staff Claims			
	Recurrent Overhead Payable			
	Others: Accrued Right			
	Fixed Asset Expenditure Payables	SPL 15	3,703,020,999.62	3,206,749,135.20
	TOTAL		28,651,119,506.70	28,503,347,938.82
37	CURRENT PORTION OF BORROWING		2023	2022
			N	N
	EDSG Bond & Others		15,961,420,425.56	-
	Bi-Lateral Loans		-	-
	Multi-Lateral Loans		6,752,527,129.55	<u>-</u>
	Total		22,713,947,555.11	
38	PUBLIC FUNDS		2023	2022
38.1	TRUST FUNDS			
	EDUCATION TRUST FUND			
	PETROLUEM TECHNOLOGY DEVELOPMENT FUND			
38.2	REVOLVING FUNDS			
38.3	OTHER FUNDS			
	Police Reward Fund			
	Prison Reward Fund			
	Armed Forces Reward Fund			
	Nigerian Ex-Servicemen Reward Fund			
	Cocoa Research Institute of Nigeria Fund			
	Fertilizer Revolving Fund			
	Sinking Fund for Judgment Debt Fund			
	GRANDTOTAL			
	1			1

39	BORROWINGS	Opening Balance	Addition During the Year	Repayments During the Year	Adjustments During the Year	Closing Balance
		N	N	N	N	N
39.1A	INTERNAL LOAN STOCK	-	_			
	Short Term Borrowings	-	-	-	-	-
	Sub-Total					



	BORROWINGS		Opening Balance	Addition During	Repayments	Adjustments	Adjustment for	Current Portion of	Closing Balance
				the Year	During the Year	During the Year	Exchange Rate	Long term	
							(gain)/Loss	Borrowing	
39.1B	LONG-TERM BORROWINGS		-	-					
	EDSG Bond & Other Long Term	SPL 16				-		15,961,420,425.56	
	Borrowings		107,932,353,749.37	21,654,443,078.50	17,242,083,515.86	13,399,684,316.04			82,983,608,570.41
	Bi-Lateral Loans	SPL 16							
	Multi-Lateral Loans	SPL 16							
			117,140,288,610.64	22,662,739,997.09	4,655,704,389.06	<u>-</u>	147,665,139,074.30	6,752,527,129.55	276,059,936,163.42
	SUB-TOTAL					=			
			225,072,642,360.01	44,317,183,075.59	21,897,787,904.92	13,399,684,316.04	147,665,139,074.30	22,713,947,555.11	359,043,544,733.83
	TOTAL BORROWINGS					-	_		
			225,072,642,360.01	44,317,183,075.59	21,897,787,904.92	13,399,684,316.04	147,665,139,074.30	22,713,947,555.11	359,043,544,733.83

40	RESERVES	Opening Balance	Addition During the Year	Adjustments During the Year	Closing Balance
		N	N	N	N
	Statement of Financial				
	Performance - Surplus/(Deficit)	ı		ı	-
	Valuation Reserve	340,138,170,844.42		13,397,174,658.52	353,535,345,502.94



41	Accumulated Surpluses/(Deficits)		2023	2022
			N	N
	Opening Balance		191,112,872,492.29	133,778,570,626.13
	Surplus/(Deficit) for the Year		32,470,459,404.89	56,271,384,839.26
	Adjustments During the Year	SPL 17	19,380,049.17	1,062,917,026.89
	BAL. B/D		223,602,711,946.34	<u>191,112,872,492.29</u>

42	FEDERATION ACCOUNTS	2023	2022
		N	N
	BAL. C/D		
	ADD:RECEIPTS		
	Statutory Allocation	15,482,516,422.59	25,276,843,983.13
	FAAC Special Allocations	-	374,531,464.68
	13% Mineral Derivation	23,257,457,142.48	37,509,965,954.85
	Exchange Rate Gain	16,501,184,551.71	379,069,602.01
	Refund of N10b Loan Deduction	449,862,977.85	6,731,509,891.56
	Refund of Excess Bank Charges	95,438,201.18	104,953,928.23
	Other FGN FAAC Fund	41,229,704,525.81	2,605,728,545.24
	FSP Budget Support Facility	774,540,588.75	
	FG Loan (Bailout) to pay Salary		

FEDERATION ACCOUNTS	2023	2022
Non-Oil Revenue	1,824,620,478.28	1,627,682,484.43
Share of VAT	39,005,807,206.59	26,847,258,386.77
Excess Crude	8,171,610,482.01	8,717,820,699.22
Refund of CAC'S Loan	4,120,037,254.63	2,149,868,075.52
Ecological Fund	1,101,401,684.18	1,888,117,172.88
Health Intervention	1,148,389,206.48	37,648,043.94
Stabilization Funds	-	-
Bailout	717,177,027.15	-
Bond Issuance	3,875,000,000.00	-
Tota Receipt	<u>157,754,747,749.69</u>	114,250,998,232.46
`		
LESS:		
Payment at Source (Note 43)	12,186,408,739.12	10,807,143,183.90
AMOUNT DISTRIBUTED BY FAAC		
Net Received	145,568,339,010.57	103,443,855,048.56



43	PAYMENTS AT SOURCE		
	Restructuring of Commercial Banks Loan		
	to FGN Bonds	1,101,401,684.18	1,888,117,172.88
	Foreign Loan to States/FGN Recovery	717,177,027.15	2,149,868,075.52
	Budget Support Facility	774,540,588.75	1,858,897,413.00
	Refund of N10b Loan Deduction	449,862,977.93	
	Judgement Debt	1,148,389,206.48	37,648,043.94
	Abura Oil	-	4,872,612,478.56
	Commercial Agric Credit (CAC)	4,120,037,254.63	
	Bond	3,875,000,000.00	=
		12,186,408,739.12	10,807,143,183.90
	Payment at Source: This Represents Payme	ents made Directly from Feder	ation Account before
	Distributing to the 3 Tiers of Government b	y FAAC	
44	Purchase and Construction of Assets	2023	2022
		N	N
		-	-
	List of MDA: Administrative Sector	10,899,805,079.24	6,951,396,896.67
	List of MDA: Economic Sector	91,230,592,746.32	70,237,149,666.31
	List of MDA: Law and Justice Sector	52,802,500.00	261,116,907.50
	List of MDA: Regional Sector	-	-
	List of MDA: Social Sector	23,283,095,033.11	11,602,764,032.84
	Total Details of Capital Expenditures	125,466,295,358.67	<u>89,052,427,503.32</u>

SUPPLEMENTARY NOTE 1A

GOVERNMENT SHARE OF FAAC (STATUTORY REVENUE)

		2023			2022	
	Α	В	A+B	Α	В	A+B
MONTH	NET RECEIPT	DEDUCTION AT	GROSS RECEIPT	NET RECEIPT	DEDUCTION AT	GROSS RECEIPT
		SOURCE			SOURCE	
	N	N	N	N	N	N
JANUARY	658,905,091.79	1,392,513,125.65	2,051,418,217.44	262,477,315.87	862,671,616.37	1,125,148,932.24
FEBRUARY	548,633,067.40	1,625,921,126.65	2,174,554,194.05	737,928,395.68	862,671,616.89	1,600,600,012.57
MARCH	1,340,213,642.46	1,625,921,126.65	2,966,134,769.11	1,715,073,033.74	904,415,190.67	2,619,488,224.41
APRIL	862,434,420.42	1,009,716,723.49	1,872,151,143.91	1,372,762,359.56	915,421,617.17	2,288,183,976.73
MAY	1,941,552,677.58	1,153,152,128.92	3,094,704,806.50	980,702,632.44	904,415,190.67	1,885,117,823.11
JUNE	1,087,970,164.05	930,873,509.00	2,018,843,673.05	2,270,643,967.88	904,415,190.67	3,175,059,158.55
JULY	1,620,766,569.93	930,873,509.00	2,551,640,078.93	3,351,857,767.25	923,820,544.37	4,275,678,311.62
AUGUST	1,251,817,447.91	944,781,201.31	2,196,598,649.22	1,365,003,736.49	904,415,190.67	2,269,418,927.16
SEPTEMBER	1,467,783,733.93	854,808,605.74	2,322,592,339.67	1,561,507,874.49	904,904,052.60	2,466,411,927.09
OCTOBER	1,098,489,166.36	697,465,508.00	1,795,954,674.36	1,234,140,201.25	904,415,190.67	2,138,555,391.92
NOVEMBER	1,431,143,463.14	697,465,508.00	2,128,608,971.14	2,658,895,230.09	911,162,592.48	3,570,057,822.57
DECEMBER	2,172,806,976.85	322,916,666.63	2,495,723,643.48	7,765,851,468.39	904,415,190.67	8,670,266,659.06
	15,482,516,421.82	12,186,408,739.04	27,668,925,160.86	25,276,843,983.13	10,807,143,183.90	36,083,987,167.03

SHARE OF STATUTORY ALLOCATION

	2023					
	E= A+B+C+D	Α	В	С	D	
MONTH	TOTAL SRA &	STATUTORY	SHARE OF EXCESS	VALUE ADDED	SHARE OF	SHARE OF
	OTHER AGENCIES	ALLOCATION: OTHER	CRUDE OIL	TAX ALLOCATION	STATUTORY	STATUTORY
		AGENCIES	ACCOUNT		ALLOCATION	ALLOCATION
	N	N	N	N	N	¥
JANUARY	7,173,302,119.73	2,492,300,549.06	-	2,629,583,353.23	2,051,418,217.44	1,125,148,932.24
FEBRUARY	7,463,417,894.38	2,573,835,216.38	ı	2,715,028,483.95	2,174,554,194.05	1,600,600,012.57
MARCH	9,946,403,824.94	4,565,314,734.36	-	2,414,954,321.47	2,966,134,769.11	2,619,488,224.41
APRIL	11,479,140,827.21	7,339,948,658.82	-	2,267,041,024.48	1,872,151,143.91	2,288,183,976.73
MAY	10,262,562,867.69	4,223,648,292.90	-	2,944,209,768.29	3,094,704,806.50	1,885,117,823.11
JUNE	9,323,699,145.15	4,165,330,327.56	-	3,139,525,144.54	2,018,843,673.05	3,175,059,158.55
JULY	11,415,470,287.73	5,774,355,607.73	-	3,089,474,601.07	2,551,640,078.93	4,275,678,311.62
AUGUST	16,276,444,406.34	10,202,947,665.04	-	3,876,898,092.08	2,196,598,649.22	2,269,418,927.16
SEPTEMBER	17,404,165,465.92	11,972,319,312.13	-	3,109,253,814.12	2,322,592,339.67	2,466,411,927.09
OCTOBER	9,397,415,347.86	4,007,022,291.13	-	3,594,438,382.37	1,795,954,674.36	2,138,555,391.92
NOVEMBER	16,553,876,927.74	10,572,419,666.57	-	3,852,848,290.03	2,128,608,971.14	3,570,057,822.57
DECEMBER	31,058,848,634.23	23,190,573,059.79	- 1	5,372,551,930.96	2,495,723,643.48	8,670,266,659.06
	157,754,747,748.92	91,080,015,381.47		39,005,807,206.59	27,668,925,160.86	<u>36,083,987,167.03</u>

GOVERNMENT SHARE OF FAAC (STATUTORY REVENUE)

		2023		2022		
	Α	В	A+B	Α	В	A+B
MONTH	NET RECEIPT	DEDUCTION AT	GROSS RECEIPT	NET RECEIPT	DEDUCTION AT	GROSS RECEIPT
		SOURCE			SOURCE	
	N	N	N	N	N	N
JANUARY	658,905,091.79	1,069,596,458.98	1,728,501,550.77	262,477,315.87	862,671,616.37	1,125,148,932.24
FEBRUARY	548,633,067.40	1,069,596,458.98	1,618,229,526.38	737,928,395.68	862,671,616.89	1,600,600,012.57
MARCH	1,340,213,642.46	1,069,596,458.98	2,409,810,101.44	1,715,073,033.74	904,415,190.67	2,619,488,224.41
APRIL	862,434,420.42	686,800,056.82	1,549,234,477.24	1,372,762,359.56	915,421,617.17	2,288,183,976.73
MAY	1,941,552,677.58	686,800,056.82	2,628,352,734.40	980,702,632.44	904,415,190.67	1,885,117,823.11
JUNE	1,087,970,164.05	374,548,841.33	1,462,519,005.38	2,270,643,967.88	904,415,190.67	3,175,059,158.55
JULY	1,620,766,569.93	374,548,841.33	1,995,315,411.26	3,351,857,767.25	923,820,544.37	4,275,678,311.62
AUGUST	1,251,817,447.91	531,891,939.07	1,783,709,386.98	1,365,003,736.49	904,415,190.67	2,269,418,927.16
SEPTEMBER	1,467,783,733.93	531,891,939.07	1,999,675,673.00	1,561,507,874.49	904,904,052.60	2,466,411,927.09
OCTOBER	1,098,489,166.36	374,548,841.33	1,473,038,007.69	1,234,140,201.25	904,415,190.67	2,138,555,391.92
NOVEMBER	2,326,588,600.77	-	2,326,588,600.77	2,658,895,230.09	911,162,592.48	3,570,057,822.57
DECEMBER	1,277,361,839.99	4,249,548,841.33	5,526,910,681.32	<u>7,765,851,468.39</u>	904,415,190.67	8,670,266,659.06
	15,482,516,422.59	11,019,368,734.04	26,501,885,156.63	25,276,843,983.13	10,807,143,183.90	36,083,987,167.03

SHARE OF STATUTORY ALLOCATION

			2023			2022
	E= A+B+C+D	Α	В	С	D	
MONTH	TOTAL SRA & OTHER AGENCIES	STATUTORY ALLOCATION: OTHER AGENCIES	SHARE OF EXCESS CRUDE OIL ACCOUNT	VALUE ADDED TAX ALLOCATION	SHARE OF STATUTORY ALLOCATION	SHARE OF STATUTORY ALLOCATION
	N	N	N	N	N	N
JANUARY	6,850,385,453.06	2,492,300,549.06	-	2,629,583,353.23	1,728,501,550.77	1,125,148,932.24
FEBRUARY	6,997,065,822.28	2,663,807,811.95	-	2,715,028,483.95	1,618,229,526.38	1,600,600,012.57
MARCH	9,480,051,752.84	4,655,287,329.93	-	2,414,954,321.47	2,409,810,101.44	2,619,488,224.41
APRIL	11,156,224,160.54	7,339,948,658.82	-	2,267,041,024.48	1,549,234,477.24	2,288,183,976.73
MAY	10,513,387,822.74	4,940,825,320.05		2,944,209,768.29	2,628,352,734.40	1,885,117,823.11
JUNE	8,857,347,073.05	4,255,302,923.13	-	3,139,525,144.54	1,462,519,005.38	3,175,059,158.55
JULY	10,949,118,215.63	5,864,328,203.30	-	3,089,474,601.07	1,995,315,411.26	4,275,678,311.62
AUGUST	15,953,527,739.67	10,292,920,260.61	-	3,876,898,092.08	1,783,709,386.98	2,269,418,927.16
SEPTEMBER	17,096,969,050.61	11,988,039,563.49	-	3,109,253,814.12	1,999,675,673.00	2,466,411,927.09
OCTOBER	9,058,778,429.83	3,991,302,039.77	-	3,594,438,382.37	1,473,038,007.69	2,138,555,391.92
NOVEMBER	16,751,856,557.37	10,572,419,666.57	-	3,852,848,290.03	2,326,588,600.77	3,570,057,822.57
DECEMBER	34,090,035,672.07	23,190,573,059.79	<u>=</u>	5,372,551,930.96	5,526,910,681.32	8,670,266,659.06
	157,754,747,749.69	92,247,055,386.47	-	39,005,807,206.59	26,501,885,156.63	36,083,987,167.03



SUPPLEMENTARY NOTE 2

TAX REVENUE

_	-	<u>2023</u>	<u>2022</u>
CODE	PARTICULARS	ACTUAL	ACTUAL
12010101	Personal Taxes	27,695,015,833	17,797,051,440
12010104	Stamp Duty	107,331,842	107,881,599
12010105	Pool Betting Tax	208,925,413	263,933,876
12010106	Development Tax/Levy	253,075,052	23,768,602
12010107	Capital Gain Tax	61,374,454	68,621,848
12010108	Direct Assessment	1,951,946,815	2,271,160,780
12010109	Withholding Tax	5,094,177,795	3,023,992,534
12010110	Consumption Tax	684,688,098	626,458,716
12010112	Tax Audit	<u>5,580,433,377</u>	<u>4,883,889,051</u>
		41,636,968,679.20	29,066,758,445.63

SUPPLEMENTARY NOTE 3: NON - TAX **REVENUE**

		<u>2023</u>	<u>2022</u>
		ACTUAL	ACTUAL
12020100	Licences (Note 3.1)	1,658,489,639	1,490,183,678
12020400	Fees (Note 3.2)	14,031,661,175	12,470,143,418
12020500	Fines (Note 3.3)	426,949,943	563,031,366
12020600	Sales (Note 3.4)	288,253,340	328,784,305
12020700	Earnings (Note 3.5)	34,532,932	39,117,540
12020800	Rent on Government Buildings (Note 3.6)	532,533,476	183,222,560
12020900	Rent on Lands and Others (Note 3.7)	<u>564,197,100</u>	1,228,258,585
		17.536.617.604	16.302.741.451

	-	<u>2023</u>	<u>2022</u>
	PARTICULARS	ACTUAL	ACTUAL
Note 3.1	LICENCES		
12020109	Radio/Television Station Licensing	-	1,118,000.00
12020109	Registation Of Voluntary Organisation	211,000.00	1
12020123	Registration Fees for NGOs	920,739.42	536,000.00
12020129	Pool Betting & Casino Licences/	51,454,694.36	45,520,629.37
12020132	Motor Vehicle License	1,582,165,568.63	1,414,789,508.87
12020133	Drivers' Licences		-
12020134	Patent Medicine & Drug Stores L	395,000.00	35,000.00
12020135	Private Schools Licences		64,000.00
12020136	Health Facilities Licences	23,342,636.50	28,120,539.86
			-
		<u>1,658,489,639</u>	<u>1,490,183,678</u>



Note 3.2	FEES	<u>2023</u>	<u>2022</u>
		ACTUAL	ACTUAL
12020401	Court Fees	596,993,829.03	611,490,872.49
12020402	Registration of Bus Premises		
12020403	News/Communication		
12020404	Trade Union Fees	29,500.00	
12020410	Electrical Inspectorate Fees		
12020412	Research Testing Fees		
12020413	Films Censorship/ Production F		
12020417	Contractor Registration Fees	45,683,776.06	19,387,450.00
12020418	Marriage/ Divorce Fees		
12020424	Accreditation Fees		
12020427	Tender Fees	24,811,140.36	99,985,894.24
12020428	Fire Safety Certificate Fees		
12020436	Bill Board Advertisement Fees		
12020437	Deeds Registration Fees	284,174,285.23	304,620,765.67
12020438	Survey/ Planning/ Building Fees	1,062,959,909.60	963,111,873.94
12020440	Medical Consultancy Fees	2,002,000,000	
12020441	Laboratory Fees		
12020442	Association Fees		
12020443	Birth & Death Registration Fees		
12020446	Agricultural/Vetinary Services		
12020447	Land Use Fees	528,195,636.55	212,963,169.44
12020448	Development Levies	185,640,128.48	138,631,445.63
12020449	Business/Trade Operating Fees	111,749,424.42	90,709,573.40
12020450	Inspection Fees	111,743,424.42	30,703,373.40
12020451	Timber & Forest Fees	456,260,292.93	324,323,309.09
12020453	Applications Fees	1,265,398,826.64	1,020,089,445.07
12020454	Parking Fees	224,003,490.00	133,595,830.00
12020456	School Tuition/Registration/Exa	7,832,589,033.93	7,686,968,967.33
12020450	Building Plan Approval Fees	7,832,363,033.33	7,000,500,507.55
12020461	Title Transfer Fees		
12020461	Publication Fees		
12020463	Hospital Service Registration F	685,143,821.32	3,329,510.00
12020464	Hospital Service Charges	083,143,821.32	535,453,052.60
12020465	Sports/Recreational Facilities	12,983,126.59	5,844,000.00
12020467	Traffic Offence	86,333,676.35	122,563,272.89
12020487	Contract Agreement	583,431,577.01	733,461.49
12020481	Public Address Equipment Fees	303,431,377.01	564,250.00
		2 115 000 00	
12020485	Attestation Fees	2,115,000.00	4,266,875.10
12020493	Haulage Fees Benin Central Park	43,164,700.79	119,312,089.20
12020494	Benin Central Park	=	72,198,310.00
		14,031,661,175.29	12,470,143,417.58
Note 3.3	FINES AND PENALTIES		
12020501	Fines/Penalties	104,903,386.63	78,857,103.44
12020502	Court Fines	7,986,173.72	30,664,730.48
12020503	Dislodging Of Effluent/Pollutio		
12020505	Forestry Line	<u>314,060,382.64</u>	453,509,531.73
		426,949,942.99	563,031,365.65



		<u>2023</u>	<u>2022</u>
		ACTUAL	ACTUAL
Note 3.4	SALES		
12020601	Sales Of Journal & Publications	-	42,994,558.21
12020604	Sales Of Stores/Scraps/Unservic	3,130,000.00	33,795,137.50
12020606	Sales Of Bills Of Entries/Appli		
12020609	Proceeds From Sales Of Farm Pro	207,168,829.71	233,145,019.56
12020611	Proceeds From Sales Of Govt. Ve		
12020612	Proceeds From Sales Of Drugs An	74,311,510.47	17,257,089.26
12020608	Sales Of Improved Seeds/Chemica		
12020617	Sales Of Plan Phostat Print/Map	3,643,000.00	<u>1,592,500.00</u>
		<u>288,253,340.18</u>	<u>328,784,304.53</u>

Note 3.5			
12020701	Earnings From Consultancy Service	10,000	-
12020702	Earnings From Laboratory Service	-	-
12020703	Earnings From Hire Of Plants & Equipment	2,969,563	
12020707	Earnings From Medical Services		1,186,480
12020708	Earnings From Agricultural Production		
12020709	Earnings From Tourism/Culture	4,396,609	9,676,500
12020711	Earnings From Commercial Activities	27,156,760	28,250,560
12020714	Earnings From Ict Services		4,000
12020715	Maintenance/Repairs Fees		
12020716	Newspaper	-	-
12021402	Insurance Claims	-	-
		<u>34,532,931.54</u>	39,117,540.00

Note 3.6	RENT ON GOVERNMENT BUILDINGS		
12020803	Rent On Govt Buildings	531,533,475.59	183,222,560.08
12020805	Rent On Building At Aerodromes	1,000,000.00	=
		532,533,475.59	183,222,560.08

This consist of rent from Edo Houses in Lagos and Abuja including collections from Estate and other Government **Buildings in Benin City**

Note 3.7	RENT ON LANDS AND OTHERS		
12020901	Rent on Govt. Land	502,400,000.00	1,218,496,885.82
12020902	Rent On Oil Plot & Aerodromes	61,797,099.80	9,761,698.90
12020903	Rents & Premium On The Allocation of Land	-	-
12020906	Rents On Govt. Properties	- 1	-
		564,197,099.80	1,228,258,584.72

Rent on Land is made up of rent received from BUA Cement PLC for the use of government Land

SUPPLEMENTARY NOTE 4

	INVESTMENT INCOME		
12021102	Dividend Received (Spl. Note 4.1)	557,365,884.12	74,331,274.10
12021103	Other Investment Income	-	-
12021212	Interest On Treasury Bills	. 1	1.1
		557,365,884.12	74,331,274.10



SUPPLEMENTARY NOTE 4.1

Dividend: This is made up of		
Okomu Oil	534,035,227.50	70,650,625.50
UACN	1,178,717.56	3,482,574.62
Fidson Health Care	193,800.42	160,165.80
Rubber Estate Nigeria	21,853,660.50	-
Transcorp PLC	47,250.00	-
GRDS Eterna	13,500.00	-
Wema Bank PLC	30,408.12	26,808.16
Light House Registrar Ltd	<u>13,320.02</u>	<u>11,100.02</u>
	557,365,884.12	74,331,274.10

SUPPLEMENTARY NOTE 5

	BANK INTEREST		
12021210	Bank Interest	15,510,622	10,079,288.51

Bank Interest consist of interest received from bank balances held with FCMB and Access Bank

SUPPLEMENTARY NOTE 5a

AIDS AND GRANTS	<u>2023</u>	<u>2022</u>
DOMESTIC AIDS AND GRANTS		-
Health Special Intervention	203,562,674.38	244,202,202.45
Security Intervention	207,909,126.86	226,393,592.00
SFTAX 2021 APA	2,976,418,200.00	411,350,000.00
SFTAX		2,932,105,000.00
NDDC/EDSOGPADEC	800,000,000.00	-
COVID Grant		-
Save 1 Million Lives National Immunization Plus day	16,325,580.00	-
Small Holder Horticultural Empowerment Project (SHEP)		-
FGN Grant for Social and Gender Issues		-
State Cash Transfer Unit	5,000,000.00	7,314,200.00
State Operation Co-ordination Unit (SOCU)		175,041,043.30
FGN Grant for Heath Development		-
Donation	2,070,007,491.94	1,957,278,873.00
	6,279,223,073.18	<u>5,953,684,910.75</u>
FOREIGN AIDS AND GRANTS		
UNICEF Grant for Heath Development	36,861,500.00	-
ECOWAS-PACBAO 11	-	-
W.B/EDSG (IDEAS Project)	-	429,500,000.00
	36,861,500.00	429,500,000.00
TOTAL AIDS & GRANTS	6,316,084,573	6,383,184,910.75

SUPPLEMENTARY NOTE 5b

OTHER CAPITAL RECEIPTS		
Ecological Fund Receipt	728,537,301.28	1,039,085,210.89



SUPPLEMENTARY NOTE 6

RE-IMBURSEMNT/MISC. INCOME	<u>2023</u>	<u>2022</u>
Audit Fees: Auditor General - State	3,259,245.95	9,423,380.02
Audit Fees: Auditor General - LG	-	-
Edo State Internal Revenue Service		6,704,467.34
Miscellaneous Income	34,907,195.01	2,472,722.95
	39,441,440.96	18,600,570.31

Audit fees are remittances by External Auditors for the audit of the State's Agencies and Parastatals. This is charged as 25% of the Audit fees payable to the Auditors.

Miscellaneous Income is made up of Receipts/Bank lodgements not properly classified during the year.



Supplementary Note: 1

STATEMENT OF RECURRENT REVENUE

FOR THE YEAR ENDED 31ST DECEMBER 2023

CODE	DESCRIPTION			Year Ended	d 31st December 2023				31st Dece	mber 2022
			Estimates		Actual	Surplus	Shorfall	Remarks	Estimates	Actual
		Initial	Supplementary	Final						
40	Opening Balance	3,000,000,000.00	9,310,224,887.48	12,310,224,887.48					12,310,224,887.48	
13000000	AIDS & GRANTS									
13020302	Domestic grants	14,100,000,000.00	(7,100,000,000.00)	7,000,000,000.00	6,279,223,073.15	-	720,776,926.85		7,000,000,000.00	5,953,684,911.08
13020402	Foreign Grants	-	-		36,861,500.00	36,861,500.00	-			429,500,000.00
	Total - Aids & Grants	14,100,000,000.00	(7,100,000,000.00)	7,000,000,000.00	6,316,084,573.15	36,861,500.00	720,776,926.85	-	7,000,000,000.00	6,383,184,911.08
14000000	CAPITAL DEVELOPMENT FUND (CDF) RECEIPTS									
14020201	Ecological Fund & Other Capital Receipts	39,755,439,897.93	1,733,573,883.59	41,489,013,781.52	728,537,301.28	-	40,760,476,480.24		41,489,013,781.52	1,039,085,210.89
14000000	Loan & Debts			-					-	
14030100	Domestic Loans/FSP Budget Support	12,000,000,000.00	(6,890,000,000.00)	5,110,000,000.00	21,654,443,078.50	16,544,443,078.50	-		5,110,000,000.00	23,903,061,651.26
14030200	International Loans	12,400,000,000.00	700,000,000.00	13,100,000,000.00	22,662,739,997.09	9,562,739,997.09	-		13,100,000,000.00	-
	Total - CDF Receipts	64,155,439,897.93	(4,456,426,116.41)	59,699,013,781.52	45,045,720,376.87	26,107,183,075.59	40,760,476,480.24		59,699,013,781.52	24,942,146,862.15
	STATUTORY ALLOCATION									
11010101	Statutory Allocation (SRA)	43,919,231,554.29	(8,000,000,000.00)	35,919,231,554.29	27,219,062,183.78	-	14,049,897,385.51		35,919,231,554.29	36,083,987,167.03
11010104	13% Mineral Derivative	17,949,118,673.38	15,164,536,212.63	33,113,654,886.01	23,257,457,142.48	-	9,856,197,743.53		33,113,654,886.01	37,509,965,954.85
11010105	Budget Augumentation		-	-		-	-		-	
11010106	Exchange Rate Gain	296,036,809.96	(174,038,304.88)	121,998,505.08	16,501,184,551.71	16,379,186,046.63	-		121,998,505.08	379,069,602.01
11010107	Bail out (ISPO)		-			-	-		-	
11010118	NDA Nkwori Refund			-		-	-		-	
11010108	NNPC Refunds			-		-	-		-	
11010109	Refund of London/Paris Club		-	-		-	-		-	
11010110	Refund by Rivers State			-		-	-		-	
11010111	Refund of N10 Billion			-	449,862,977.93	449,862,977.93	-		-	431,149,205.09
	1% Special Health Intervention			-		-	-		-	
11010112	Excess Bank Charges	16,043,065.49	123,895,505.48	139,938,570.97	95,438,201.18	-	44,500,369.79		139,938,570.97	104,953,928.23
11010113	Other FG FAAC Funds including Special									
	Allocation	4,762,300,327.88	445,112,979.20	5,207,413,307.08	49,401,315,007.82	44,911,078,727.89	-		5,207,413,307.08	15,587,609,376.73
	Total - Statutory Allocation	66,942,730,431.00	7,559,506,392.43	74,502,236,823.43	116,924,320,064.90	61,740,127,752.45	23,950,595,498.83		74,502,236,823.43	90,096,735,233.94
	NAT.	22 762 722 475 27	2 700 000 002 22	27 462 722 477 77	20 005 007 206 52	44 542 002 724 22			27 462 722 475 27	25 047 250 265 77
	VAT	23,763,723,475.37	3,700,000,000.00	27,463,723,475.37	39,005,807,206.59	11,542,083,731.22	-		27,463,723,475.37	26,847,258,386.77
	Excess Crude	-	-	-		-	-		-	11,953,554,292.39
<u> </u>	Tabel	22 762 722 475 27	2 700 000 000 00	27 462 722 475 27	20 005 007 206 50	- 44 542 002 724 22	-			20 000 012 672 16
	Total	23,763,723,475.37	3,700,000,000.00	27,463,723,475.37	39,005,807,206.59	11,542,083,731.22	•	L	27,463,723,475.37	38,800,812,679.16

STATEMENT OF RECURRENT REVENUE FOR THE YEAR ENDED 31ST DECEMBER 2023 Contd.

CODE	DESCRIPTION	Year Ended 31st December 2023								mber 2022
			Estimates		Actual	Surplus	Shorfall	Remarks	Estimates	Actual
		Initial	Supplementary	Final						
	Non-Oil Revenue				1,824,620,478.28	1,824,620,478.28	-			1,627,682,484.43
	Refund of Police									
	refund of Judiciary									
	Capital Refund									
	Pension Reimbursement									
	FG Loan (Bailout) to pay Salaries									
	Total -	-	-		1,824,620,478.28	1,824,620,478.28	-	-		1,627,682,484.43
	SHARE OF FAAC									
		90,706,453,906.37	11,259,506,392.43	101,965,960,298.80	157,754,747,749.77	73,282,211,483.67	23,950,595,498.83	_	101,965,960,298.80	130,525,230,397.53
	OTHER NON-EXCHANGE TRANSACTIONS									
	Personal Taxes	29,364,679,713.38	-	29,364,679,713.38	41,636,968,679.20	12,272,288,965.82	ı		29,364,679,713.38	29,066,758,445.63
	Licences	420,601,125.56	10,000,000.00	430,601,125.56	1,658,489,638.91	1,227,888,513.35	-		430,601,125.56	1,490,183,678.10
	Mining Rent & Royalties									
	Fees	18,987,182,061.92	(9,353,937,070.44)	9,633,244,991.48	14,031,661,876.94	4,398,416,885.46	-		9,633,244,991.48	12,470,143,417.58
	Fines	365,345,000.00	130,259,472.96	495,604,472.96	426,949,942.99	-	68,654,529.97		495,604,472.96	563,031,365.65
	Total - Other Non-exchange Transactions	49,137,807,900.86	(9,213,677,597.48)	39,924,130,303.38	57,754,070,138.04	17,898,594,364.63	68,654,529.97	-	39,924,130,303.38	43,590,116,906.96
		_							_	_
	EXCHANGE TRANSACTIONS									
	Sales	833,650,681.52	150,372,434.00	984,023,115.52	288,253,340.18	-	695,769,775.34		984,023,115.52	328,784,304.53
	Earnings	272,595,000.00	50,000,000.00	322,595,000.00	34,532,931.54	-	288,062,068.46		322,595,000.00	39,117,540.00
	Rent on Government Property	238,500,000.00	-	238,500,000.00	532,533,475.59	294,033,475.59	-		238,500,000.00	183,222,560.08
	Rent on Lands & Others	36,000,000.00	-	36,000,000.00	564,197,099.80	528,197,099.80	-		36,000,000.00	1,228,258,584.72
	Investment Income	41,556,649.02	-	41,556,649.02	557,365,884.12	515,809,235.10	-		41,556,649.02	74,331,274.10
	Interest	-		-	15,510,621.89	15,510,621.89	-		-	10,079,288.51
	Audit fee	48,000,000.00	=	48,000,000.00	3,259,245.95	-	44,740,754.05		48,000,000.00	16,127,847.36
	Exchange Rate Gains									
	Re-Imbursement/Misc.			-	34,907,195.01	34,907,195.01	-		-	2,472,722.95
	Gains on Disposal of Assets									
	Shares on Surplus/(Deficit) in Association									
	Companies			-		-	-		-	
	Total - Exchange Transactions	1,470,302,330.54	200,372,434.00	1,670,674,764.54	2,030,559,794.08	1,388,457,627.39	1,028,572,597.85	-	1,670,674,764.54	1,882,394,122.25
	Total IGR - Non-exchange and Exchange									
	Transactions	50,608,110,231.40	(9,013,305,163.48)	41,594,805,067.92	59,784,629,932.12	19,287,051,992.02	1,097,227,127.82	<u>-</u>	41,594,805,067.92	45,472,511,029.21
				-					_	
	GRAND TOTAL (REVENUE)	222,570,004,035.70	-	222,570,004,035.72	268,901,182,631.91	118.713.308.051.28	66,529,076,033.74	_	222,570,004,035.72	207,323,073,199.97

SUPPLEMENTARY NOTE 7a

STATEMENT OF RECURRENT EXPENDITURE (PERSONNEL COST)

FOR THE YEAR ENDED 31ST DECEMBER 2023

CODE	DESCRIPTION			Year Ended 31st Dece	ember 2023				31st December 2022	
			Estimates		Actual	Savings	Excess	Remarks	Estimates	Actual
		Initial	Supplementary	Final						
	ADMINISTRATIVE SECTOR									
0-11111300100	Dept. Of Govt. House & Protocool (GHP)	117,000,000.00	(19,419,348.63)	97,580,651.37	95,067,669.98	2,512,981.39	-		90,000,000.00	81,813,395.81
0-11100100100	Office of the Governor (OEG)	, ,	8,000,000.00	8,000,000.00	, ,	8,000,000.00	-		-	, ,
0-11100100900	Edo State Rapid Response Agency (RRA)			-		-	-		-	
0-11100100200	Office of the Deputy Governor	52,000,000.00	(6,064,399.63)	45,935,600.37	36,877,111.89	9,058,488.48	-		40,000,000.00	30,227,973.80
0-11100300100	Office of SSG			-		-	-		_	
0-11100700100	Director of Cabinet Political & Special Services	55,000,000.00	(9,460,270.31)	45,539,729.69	40,381,523.56	5,158,206.13	-		50,000,000.00	48,320,984.50
0-16100101800	Directorate of Central Administration (General Services)	4,500,000,000.00	708,183,222.09	5,208,183,222.09	6,078,324,802.84	-	870,141,580.75		4,000,000,000.00	3,966,978,461.21
0-16100101900	Special Overhead (Political Appointee Dept.)			-		-	-		-	
0-11111100100	Ministry of Investment & Public Private Partnership			-		-	-		-	
0-11100100300	Skill Development Agency			-		-	-		-	
0-12400100100	Ministry of Public Safety and Security	50,000,000.00	(30,928,219.99)	19,071,780.01	18,922,019.81	149,760.20	-		20,000,000.00	5,948,779.67
0-11100100100	Edo State Public Procurement Agency	65,000,000.00	(14,787,613.82)	50,212,386.18	51,510,530.82	-	1,298,144.64		55,000,000.00	48,352,650.39
0-11102100200	Edo State Liaison Office Lagos			-		-	-		-	
0-11102100200	Edo State Liaison Office Abuja					-			-	
0-12100100100	Office of Head of Service	58,500,000.00	(3,452,502.49)	55,047,497.51		55,047,497.51	-		-	



REPORT OF THE AUDITOR-GENERAL OF EDO STATE

0-12500500100	Director Estab, Training &								
	Manpower Dev.			-	54,653,811.53	-	54,653,811.53	45,000,000.00	44,169,813.83
0-11103500100	Edo State Pensions Bureau			-		_	-	_	
0-12300100100	Ministry of Communication & Orientation	130,000,000.00	(23,764,297.61)	106,235,702.39	104,562,223.50	1,673,478.89	-	100,000,000.00	99,908,411.59
0-12300300100	Edo Broadcasting Service (EBS)	230,000,000.00	(80,069,799.18)	149,930,200.82	143,708,809.35	6,221,391.47	-	150,000,000.00	134,394,582.21
0-12305500100	Bendel Newspaper Limited	150,000,000.00	13,706,057.00	163,706,057.00	156,789,717.36	6,916,339.64	-	150,000,000.00	144,944,563.11
0-14000100100	Office of the Auditor General (State)	130,000,000.00	(28,131,043.35)	101,868,956.65	92,007,123.92	9,861,832.73	-	100,000,000.00	89,591,968.24
0-14000200100	Office of the Auditor General (L.G)	65,000,000.00	(6,160,837.95)	58,839,162.05	50,722,739.87	8,116,422.18	-	50,000,000.00	45,196,820.23
0-14000300100	Audit Service Commission	6,500,000.00	(5,790,143.90)	709,856.10		709,856.10	-	5,000,000.00	
0-14700100100	Civil Service Commission	71,500,000.00	(5,081,123.36)	66,418,876.64	49,730,647.09	16,688,229.55	-	55,000,000.00	45,730,871.01
0-11200300100	Edo State House of Assembly	2,900,000,000.00	(540,506,124.05)	2,359,493,875.95	2,370,431,119.12	-	10,937,243.17	1,750,000,000.00	1,636,651,975.47
0-11200400100	House of Assembly Commission	100,000,000.00	(40,000,000.00)	60,000,000.00	9,642,271.44	50,357,728.56	-	-	
0-14800100100	Edo State Independent Electoral Commission	88,400,000.00	12,626,748.17	101,026,748.17	66,418,069.17	34,608,679.00	-	68,000,000.00	62,505,741.51
0-14900100100	Local Govt. Service Commission	<u>26,000,000.00</u>	(8,000,000.00)	18,000,000.00	-	18,000,000.00	-	3	-
	Total - Administrative Sector	8,794,900,000.00	(79,099,697.01)	8,715,800,302.99	9,419,750,191.25	233,080,891.83	937,030,780.09	6,728,000,000.00	6,484,736,992.58
	ECONOMIC SECTOR								
0-21500100100	Min. Of Agriculture & Natural Resources	680,000,000.00	(153,975,462.24)	526,024,537.76	596,990,385.75	-	70,965,847.99	515,000,000.00	482,335,435.30
0-22000100100	Ministry of Finance	400,000,000.00	(192,594,465.48)	207,405,534.52	206,043,824.09	1,361,710.43	-	345,000,000.00	259,951,471.11
0-22000700100	Office of Accountant General	15,424,500,000.00	3,332,368,723.19	18,756,868,723.19	111,434,685.34	18,645,434,037.85	-	105,000,000.00	87,400,288.79
0-22000700100	Project Finance Mgt Unit			-			-		

STATEMENT OF RECURRENT EXPENDITURE (PERSONNEL COST) FOR THE YEAR ENDED 31ST DECEMBER 2023 Contd.

CODE	DESCRIPTION			Year Ended 31st De	cember 2023				31st Decen	nber 2022
			Estimates		Actual	Savings	Excess	Remarks	Estimates	Actual
		Initial	Supplementary	Final						
0-22000704200	Central Internal Audit	-	-	-		-			-	
0-22000800100	Edo Internal Revenue									
	Service	1,200,000,000.00	=	1,200,000,000.00	946,647,039.34	253,352,960.66			1,200,000,000.00	1,195,568,518.17
0-22200100100	Min. Of Industry, Trade &									
	Co-operative	145,000,000.00	37,834,984.14	182,834,984.14	180,748,676.24	2,086,307.90	-		141,000,000.00	138,614,182.25
0-22800100100	Min. Of Science and									
	Technology	240,000,000.00	(55,689,279.78)	184,310,720.22	175,436,873.15	8,873,847.07	-		192,000,000.00	141,410,045.48
0-22200100200	Board for Technical Education			-		-	-		_	
0-22800700100	Information Technology									
	Agency	230,000,000.00	(87,879,016.51)	142,120,983.49	135,648,085.44	6,472,898.05	-		180,000,000.00	148,374,283.29
0-22900100100	Min. Of Transport									
		100,000,000.00	(100,000,000.00)	-		-	-		-	
0-22905500100	Edo State Traffic Mgt									
	Agency (EDSTMA)	650,000,000.00	53,316,453.75	703,316,453.75	689,206,965.85	14,109,487.90	-		630,000,000.00	599,991,775.53
0-23100100100	Edo State Electricity									
	Regulatory Commission	145,500,000.00	(36,421,922.43)	109,078,077.57	117,057,398.40	-	7,979,320.83		117,000,000.00	102,680,951.95
0-23305200100	Min. Of Mining, Oil & Gas	FF 000 000 00	(16 200 771 67)	20 711 220 22	27 570 204 06	1 121 044 27			42 000 000 00	20 500 214 42
0-23400100100	Min. Of Roads & Bridges	55,000,000.00	(16,288,771.67)	38,711,228.33	37,579,284.06	1,131,944.27	-		42,000,000.00	38,509,314.42
0-23400100100	Will. Of Rodus & Bridges	325,000,000.00	(61,332,660.73)	263,667,339.27	263,212,006.84	455,332.43	_		250,000,000.00	237,094,952.40
0-23600100100	Min. Of Arts, Culture &	323,000,000.00	(01,332,000.73)	203,007,333.27	203,212,000.04	433,332.43			230,000,000.00	237,034,332.40
0 23000100100	Diaspora	100,000,000.00	22,209,464.05	122,209,464.05	119,103,664.91	3,105,799.14	_		112,000,000.00	102,341,909.03
0-23800100100	Min. Of Budget, Planning	===,===,===	==,==0,	===,===,	==0/=00/00=	0,200,0002				
	& Eco. Dev.	-	50,000,000.00	50,000,000.00	-	50,000,000.00	-		-	-
0-25200100100	Min. of Water Resources									
		540,000,000.00	(122,570,366.74)	417,429,633.26	403,928,634.10	13,500,999.16	-		415,000,000.00	372,510,931.30
0-25300100100	Min. of Pysical Planning &									
	Urban Dev.	263,000,000.00	(32,500,274.53)	230,499,725.47	223,772,198.11	6,727,527.36	-		110,000,000.00	109,491,388.19
0-25300100300	Edo Development Control Agency	-	-	-		-	-		_	
0-25305300100	Edo State Dev. & Prop.									
	Authority (EDPA)	26,000,000.00	7,681,350.28	33,681,350.28	33,317,476.85	363,873.43	-		20,000,000.00	19,603,827.97
0-26000100100	Lands Bureau									
0-26000200100	Edo State Geographical									
	Info. System (Edo GIS)	150,000,000.00	12,203,869.16	162,203,869.16	161,288,834.17	915,034.99	-		<u>150,000,000.00</u>	142,266,852.08
	Total - Economic Sector	20,674,000,000.00	11,392,762,624.46	23,330,362,624.46	4,401,416,032.64	19,007,891,760.64	78,945,168.82		4,524,000,000.00	4,178,146,127.26
			==,00=,.0=,0==140		.,,,	_5,00.,002,.00104	. 0,0 .0,200.02		.,52 .,555,550,66	.,2.0,2.0,227120





REPORT OF THE AUDITOR-GENERAL OF EDO STATE

	LAW & JUSTICE SECTOR								
0-31801100100	Judicial Service								
	Commission	100,100,000.00	(19,125,653.61)	80,974,346.39	76,626,944.01	4,347,402.38	-	77,000,000.00	72,868,074.01
0-32600100100	Min. Of Justice	565,500,000.00	(114,113,195.51)	451,386,804.49	430,724,597.95	20,662,206.54	-	435,000,000.00	434,976,233.50
0-32605100100	Law Reform Commission (LRC)	-	27,000,000.00	27,000,000.00		27,000,000.00	-	_	
0-32605100100	Edo State Judiciary (HCJ)	2,860,000,000.00	(465,811,681.74)	2,394,188,318.26	2,437,642,329.88	-	43,454,011.62	2,200,000,000.00	2,084,684,042.94
0-32605200100	Customary Court Dept.	-	-	-		_	_		-
	Total - Law & Justice Sector	3,525,600,000.00	(572,050,530.86)	2,953,549,469.14	2,944,993,871.84	52,009,608.92	43,454,011.62	2,712,000,000.00	2,592,528,350.45
	SOCIAL SECTOR								
0-51300100100	Min. of Youths & Social Mobilization	150,800,000.00	(19,631,345.47)	131,168,654.53	115,577,333.37	15,591,321.16	-	116,000,000.00	99,471,707.47
0-51400100100	Min. of Social Dev. & Gender Issues	120,000,000.00	(21,174,059.05)	98,825,940.95	102,887,401.32	-	4,061,460.37	88,000,000.00	87,615,076.59
0-51700100100	Ministry of Education	9,543,320,241.56	1,503,422,861.11	11,046,743,102.67	9,047,401,930.34	1,999,341,172.33	-	9,410,000,000.00	9,230,336,833.78
0-51706500100	State Universal Basic Education Board	2,952,800,000.00	(2,606,766,760.11)	346,033,239.89	324,061,735.29	21,971,504.60	-	340,000,000.00	256,417,240.56
0-52100100100	Min. of Health (Including SSC)	10,652,400,000.00	1,005,518,437.53	11,657,918,437.53	8,508,291,633.90	3,149,626,803.63	-	8,295,000,000.00	8,199,324,630.45
0-53500100100	Min. of Environment & Public Utilities	466,000,000.00	(140,903,193.17)	325,096,806.83	318,956,059.27	6,140,747.56	-	320,000,000.00	255,043,410.76
0-53900100100	Edo State Sports Commission	1,200,000,000.00	-	1,200,000,000.00	1,360,486,218.37	-	160,486,218.37	1,000,000,000.00	999,252,948.22
0-55100100100	Min. for Local Govt. Affairs	104,000,000.00	625,353.09	104,625,353.09	101,642,831.08	2,982,522.01	-	80,000,000.00	66,644,330.96
	Ministry for Community & Chieftancy Affairs	-	-	-	-	-	-	20,000,000.00	19,375,043.37
0-55100400100	Local Govt. Service Commission			-		-		-	
21020201	Contributory Pension	-	-	-		-	-	_	-
	Total - Social Sector	25,189,320,241.56	(278,908,706.07)	24,910,411,535.49	19,879,305,142.94	5,195,654,071.29	164,547,678.74	19,669,000,000.00	19,213,481,222.16

STATEMENT OF RECURRENT EXPENDITURE (PERSONNEL COST) FOR THE YEAR ENDED 31ST DECEMBER 2023 Contd.

CODE	DESCRIPTION			Year Ended 31st De	cember 2023				31st Decen	nber 2022
			Estimates Actual S			Savings	Excess	Remarks	Estimates	Actual
		Initial	Supplementary	Final						
21010103	CRF SALARIES									
21010103 A	Office of the Governor	8,000,000.00	-	8,000,000.00	9,053,718.26	-	1,053,718.26		8,000,000.00	7,535,580.42
21010103 B	Office of the Deputy Governor	8,000,000.00	-	8,000,000.00	7,295,942.67	704,057.33	-		8,000,000.00	7,157,768.54
21010103 C	Civil service Commission	22,000,000.00	-	22,000,000.00	17,118,682.07	4,881,317.93	-		22,000,000.00	15,291,629.74
21010103 D	Auditor General (State)	15,000,000.00	-	15,000,000.00	5,683,969.68	9,316,030.32	-		15,000,000.00	7,979,138.70
21010103 E	Auditor General (LG)	6,500,000.00	-	6,500,000.00	6,161,279.95	338,720.05	-		6,500,000.00	
21010103 F	Law Reform Commission	10,000,000.00	-	10,000,000.00	-	10,000,000.00	-		10,000,000.00	
21010103 G	State Independent Electoral Commission	20,000,000.00	-	20,000,000.00	33,983,660.30	-	13,983,660.30		20,000,000.00	49,657,393.86
21010103 H	House of Assembly Service Commission	25,000,000.00	-	25,000,000.00	50,736,481.46	-	25,736,481.46		25,000,000.00	45,932,711.09
21010103	Edo State Health Insurance Commission	30,000,000.00	-	30,000,000.00	-	30,000,000.00	-		30,000,000.00	
21010103 J	Edo State Audit Commission	40,000,000.00	-	40,000,000.00	19,745,069.84	20,254,930.16	-		40,000,000.00	22,481,358.16
				-		-	-		-	
		Ξ.	<u>-</u>	<u>-</u>	<u> </u>	Ξ.			<u> </u>	<u>-</u>
	Total - CRF Salaries	184,500,000.00	-	184,500,000.00	149,778,804.23	75,495,055.79	40,773,860.02		184,500,000.00	156,035,580.51
	GRAND TOTAL	<u>58,368,320,241.56</u>	10,462,703,690.52	60,094,623,932.08	<u>36,795,244,042.90</u>	24,564,131,388.47	1,264,751,499.29		33,817,500,000.00	<u>32,624,928,272.96</u>



SUMMARY OF RECURRENT EXPENDITURE (PERSONNEL) FOR THE YEAR ENDED 31ST DECEMBER 2022

2021				YEAR 2023		
		STATE GOVERNMENT (B)				
ACTUAL	CODE	PERSONNEL COST	ACTUAL	AVERAGE MONTHLY COST	ANNUAL BUDGET	% OF BUDGETED AMOUNT ACHIEVED
6,618,291,214.93	0-11111300100/ 0-14800100100	Administrative Sector	9,549,783,925.64	795,815,327.14	8,850,300,302.99	108
4,178,146,127.26	0-21500100100/ 0-26000100100	Economic Sector	4,401,416,032.64	366,784,669.39	23,330,362,624.46	19
2,615,009,708.61	0-31800100100/ 0-32605200200	Law & Justice Sector	2,964,738,941.68	247,061,578.47	3,003,549,469.14	99
19,213,481,222.16	0-51300100100/ 0-55100400100	Social sector	19,879,305,142.94	1,656,608,761.91	24,910,411,535.49	80
32,624,928,272.96		TOTAL	36,795,244,042.90	3,066,270,336.91	60,094,623,932.08	

SUPPLEMENTARY NOTE 8

STATEMENT OF CONSOLIDATED REVENUE FUND CHARGES - SOCIAL CONTRIBUTION AND BENEFITS FOR THE YEAR ENDED 31ST DECEMBER 2023

CODE	DESCRIPTION			Year Ended 31st	December 2023				31st Dece	mber 2022
		Estimates			Actual	Savings	Excess		Estimates	Actual
		Initial	Supplementary	Final						
	SOCIAL CONTRIBUTION									
21020201	State Health Insurance Contribution				519,296,245.56	80,703,754.44	-		400,000,000.00	370,928,310.90
		400,000,000.00	200,000,000.00	600,000,000.00						
21020202	Contributory Pension (Employer's)	1,800,000,000.00	200,000,000.00	2,000,000,000.00	1,724,191,567.72	275,808,432.28	-		1,800,000,000.00	1,703,847,053.70
21020203	Group Life Insurance	200,000,000.00	150,000,000.00	350,000,000.00	377,163,674.81		27,163,674.81		200,000,000.00	225,848,824.01
21020206	Accrued Pension Rights Sinking Fund	1,000,000,000.00	1,500,000,000.00	2,500,000,000.00	1,457,059,852.31	1,042,940,147.69		ı	1,000,000,000.00	1
	Total - Social Contribution	3,400,000,000.00	2,050,000,000.00	5,450,000,000.00	4,077,711,340.40	1,399,452,334.41	27,163,674.81	-	3,400,000,000.00	2,300,624,188.61
	SOCIAL BENEFITS									
21030101	Gratuities & Death Benefits/Other									
	Contributions	1,000,000,000.00	-	1,000,000,000.00	1,989,126,214.88	-	989,126,214.88		1,000,000,000.00	3,122,261,428.70
21030102	Pensions	10,700,000,000.00	-	10,700,000,000.00	10,449,037,252.94	250,962,747.06	-		10,700,000,000.00	10,044,814,802.56
21020206	Accrued Pension Rights Sinking Fund		-	-			-		-	
22010104	State Health Insurance Contribution									
			=	=	=		=	ı	=	=
	Total - Social Benefits	11,700,000,000.00	-	11,700,000,000.00	12,438,163,467.82	250,962,747.06	989,126,214.88		11,700,000,000.00	13,167,076,231.26
	GRAND TOTAL	15,100,000,000.00	2,050,000,000.00	17,150,000,000.00	16,515,874,808.22	1,650,415,081.47	1,016,289,889.69	_	15,100,000,000.00	15,467,700,419.87
		_	_		_	_	_	_	_	_



SUPPLEMENTARY NOTE 8.1

CONSOLIDATED REVENUE FUND CHARGES - SOCIAL CONTRIBUTION FOR YEAR ENDED 31ST DECEMBER 2023

		202	23			202	2		
монтн	CP (EMPLOYER'S CONTRIBUTION)	NHIS CONTRIBUTION	GROUP LIFE INSURANEC	CONTRIBUTION TO OTHER EMPLOYEES	TOTAL	CP (EMPLOYER'S CONTRIBUTION)	NHIS CONTRIBUTION	GROUP LIFE INSURANEC	TOTAL
	N	-	N	N	N	N	-	N	N
JANUARY	160,498,935.03	43,530,914.84	-	211,972,597.56	416,002,447.43	115,627,760.75	25,946,071.70		141,573,832.45
FEBRUARY	158,849,410.95	43,460,272.21	64,949,608.00	206,752,908.52	474,012,199.68	116,074,141.88	25,927,907.80		142,002,049.68
MARCH	158,731,132.02	43,710,698.77	•	213,041,686.54	415,483,517.33	116,357,407.17	26,154,121.86	•	142,511,529.03
APRIL	158,576,074.60	43,589,441.42		207,083,037.36	409,248,553.38	115,495,864.36	26,711,112.91	31,000,000.00	173,206,977.27
MAY	155,742,321.37	39,757,832.01	34,690,451.86	206,847,644.85	437,038,250.09	127,498,887.38	30,610,025.23	64,949,608.01	223,058,520.62
JUNE	154,089,734.74	42,909,416.97	-	-	196,999,151.71	147,452,055.39	33,859,507.15		181,311,562.54
JULY	156,809,721.12	42,884,702.74	138,761,807.51	197,161,079.47	535,617,310.84	155,550,364.78	36,500,760.11	-	192,051,124.89
AUGUST	155,277,732.25	42,943,842.59	-	199,016,190.87	397,237,765.71	157,799,180.50	-		157,799,180.50
SEPTEMBER	155,572,890.03	43,240,003.86	-	-	198,812,893.89	161,523,575.21	39,971,656.25	64,949,608.00	266,444,839.46
OCTOBER	-	43,301,958.38	-	-	43,301,958.38	164,794,517.63	40,803,093.72		205,597,611.35
NOVEMBER	154,763,073.34	44,303,794.75	34,690,451.86	-	233,757,319.95	163,717,088.37	42,213,960.63	64,949,608.00	270,880,657.00
DECEMBER	155,280,542.27	45,663,367.02	104,071,355.58	15,184,707.14	320,199,972.01	161,956,210.28	42,230,093.54	-	204,186,303.82
TOTAL	1,724,191,567.72	519,296,245.56	377,163,674.81	1,457,059,852.31	4,077,711,340.40	1,703,847,053.70	370,928,310.90	225,848,824.01	2,300,624,188.61

SUPPLEMENTARY NOTE 8.2
CONSOLIDATED REVENUE FUND CHARGES - SOCIAL BENEFITS FOR YEAR ENDED 31ST DECEMBER

		20	23					2022		
MONTH	PENSION	GRATUITIES	DEATH BENEFIT	CONTRIBUTION TO OTHER EMPLOYEES	TOTAL	PENSION	GRATUITIES	DEATH BENEFIT	CONTRIBUTION TO OTHER EMPLOYEES	TOTAL
	N	N	N	N		N	N	N	N	
JANUARY	848,435,275.82	-	_		848,435,276	843,788,758.73	195,924,381.15	84,124,055.64	372,820,288.10	1,496,657,484
FEBRUARY	846,179,429.37	32,673,656.13	33,010,813.48		911,863,899	854,861,157.26	3,040,459.23	7,615,038.28	-	865,516,655
MARCH	844,853,581.81	30,649,384.80	72,962,983.61		948,465,950	826,400,664.60	54,198,541.66	68,905,802.54	-	949,505,009
APRIL	838,299,339.63	9,006,545.88	-		847,305,886	823,325,954.08	11,747,754.85	28,987,425.16	-	864,061,134
MAY	850,866,223.54	27,902,373.20	44,730,421.18		923,499,018	814,356,058.46	45,039,806.68	38,342,944.98	-	897,738,810
JUNE	842,703,605.13	31,131,176.00	-		873,834,781	787,768,609.01	32,351,547.19	-	-	820,120,156
JULY	844,632,180.52	192,813,604.60	80,887,766.22		1,118,333,551	828,592,591.65	30,597,911.68	100,551,421.38	-	959,741,925
AUGUST	843,391,572.72	278,528,203.00	60,717,439.10		1,182,637,215	827,024,733.76	-	-	-	827,024,734
SEPTEMBER	843,841,751.20	200,957,487.89	-		1,044,799,239	877,229,562.55	6,371,585.75	11,613,241.21	-	895,214,390
OCTOBER	820,565,148.94	189,260,034.67	29,638,920.23		1,039,464,104	854,427,889.38	31,910,261.62	88,872,827.34	1,647,330,192.07	2,622,541,170
NOVEMBER	827,155,804.22	269,632,057.71	45,612,764.67		1,142,400,627	856,037,837.07	20,052,330.52	108,340,441.13		984,430,609
DECEMBER	<u>1,198,113,340.04</u>	<u>284,467,959.78</u>	74,542,622.73	=	<u>1,557,123,923</u>	<u>851,000,986.01</u>	43,012,166.62	90,511,003.92	_	<u>984,524,157</u>
TOTAL	<u>10,449,037,252.94</u>	1,547,022,483.66	442,103,731.22	=	12,438,163,467.82	10,044,814,802.56	474,246,746.95	627,864,201.58	2,020,150,480.17	13,167,076,231.26

SUPLEMENTARY NOTE 9

STATEMENT OF RECURRENT EXPENDITURE (OVERHEAD COST)

FOR THE YEAR ENDED 31ST DECEMBER 2023

CODE	DESCRIPTION			Year Ended 31st I	December 2023				31st Decem	ber 2022
			Estimates		Actual	Savings	Excess		Estimates	Actual
		Initial	Supplementary	Final				Remarks		
	ADMINISTRATIVE SECTOR									
0-11111300100	Dept. Of Govt. House & Protocool (GHP)	6,500,000,000.00	2,500,000,000.00	9,000,000,000.00	8,972,083,396.35	27,916,603.65			5,570,815,498.14	29,184,501.86
0-11100100100	Office of the Governor (OEG)	9,340,000,000.00	310,566.42	9,340,310,566.42	9,323,436,630.00	16,873,936.42	-		8,951,642,508.21	38,357,491.79
0-11100100900	Edos State Rapid Response Agency (RRA)			-		-	_			_
0-11100100200	Office of the Deputy Governor	1,300,000,000.00	-	1,300,000,000.00	1,299,145,200.00	854,800.00			799,824,563.00	175,437.00
0-11100300100	Office of SSG	1,026,000,000.00	190,070,175.00	1,216,070,175.00	1,209,643,540.00	6,426,635.00	1		736,942,100.00	12,057,900.00
0-11101700100	Directorate of Cabinet Political & Special Services	50,000,000.00	(18,112,400.00)	31,887,600.00	31,776,245.31	111,354.69			37,886,700.00	12,113,300.00
0-11110500100	Directorate of Central Admin (General Services)	1,070,000,000.00	(430,262,135.00)	639,737,865.00	624,152,990.00	15,584,875.00			217,459,850.12	2,540,149.88
0-11110500200	Special Overhead	500,000,000.00	(82,006,013.67)	417,993,986.33	398,937,500.00	19,056,486.33	-		436,342,481.00	13,657,519.00
0-11100200100	Special Adviser's Office			-		-	-			-
0-11100100300	Skill Development Agency			-		-	-			-
0-11100102000	Ministry of Public Safety and Security	50,000,000.00	(38,112,650.00)	11,887,350.00	11,846,100.00	41,250.00			7,259,000.00	22,741,000.00
0-11100100100	Edo State Public Procurement Agency	75,000,000.00	(3,389,161.66)	71,610,838.34	71,487,914.92	122,923.42			69,420,459.82	5,579,540.18
0-11111100100	Public Private Partnership	-	-	-		-	-			_
0-11102100200	Edo State Liaison Office Lagos	20,000,000.00	(8,085,500.00)	11,914,500.00	11,584,600.00	329,900.00			14,531,844.97	5,468,155.03
0-11102100200	Edo State Liaison Office Abuja	320,000,000.00	25,012,150.00	345,012,150.00	337,228,422.03	7,783,727.97	-		184,393,429.70	95,606,570.30
0-12100100100	Office of Head of Service	720,000,000.00	(177,140,012.95)	542,859,987.05	540,687,604.70	2,172,382.35	-		184,679,670.22	15,320,329.78
0-12500100200	Human Capital Enhancement Program	-	-	-		-	-			-



REPORT OF THE AUDITOR~GENERAL OF EDO STATE

		Initial	Supplementary	Final	Actual	Savings	Excess	Remarks	Estimates	Actual
0-12500500100	Directorate of Estab, Training & Manpower Dev.			-		-	-			-
0-11103500100	Edo State Pension Bureau (ESPB)	20,000,000.00	(8,839,250.00)	11,160,750.00	10,194,500.00	966,250.00	-		13,300,200.00	6,699,800.00
0-12300100100	Ministry of Communication & Orientation	105,000,000.00	18,307,650.00	123,307,650.00	122,967,837.81	339,812.19			99,702,749.97	297,250.03
0-12300100200	Documentary/Enlightenment Campaign	80,000,000.00	(57,753,937.50)	22,246,062.50	21,944,025.00	302,037.50			50,974,700.00	29,025,300.00
0-14000100100	Office of the Auditor General (State)	150,000,000.00	(96,501,750.00)	53,498,250.00	52,838,250.00	660,000.00			46,013,710.00	986,290.00
0-14000200100	Office of the Auditor General (L.G)	30,000,000.00	(4,746,750.00)	25,253,250.00	24,135,241.90	1,118,008.10	-		8,141,254.32	8,858,745.68
0-14000300100	Audit Service Commission	20,000,000.00	(167,000.00)	19,833,000.00	19,742,900.00	90,100.00			21,803,350.00	2,196,650.00
0-14700100100	Civil Service Commission	35,000,000.00	(13,518,800.00)	21,481,200.00	21,443,200.00	38,000.00			30,638,700.00	4,361,300.00
0-11200300100	Edo State House of Assembly	2,550,000,000.00	(372,681,631.25)	2,177,318,368.75	2,174,803,308.34	2,515,060.41			1,213,435,445.36	196,564,554.64
0-11202100100	Office of the Speaker	150,000,000.00	(36,400,000.00)	113,600,000.00	87,486,332.00	26,113,668.00	-		6,160,000.00	93,840,000.00
0-11200300200	EDHA Printing/Other Material	5,000,000.00	(5,000,000.00)	-		-	-			5,000,000.00
0-11202100200	Office of Clerk	100,000,000.00	(65,125,000.00)	34,875,000.00	6,300,000.00	28,575,000.00	-		3,000,000.00	47,000,000.00
0-11200400100	House of Assembly Commission	20,000,000.00	(5,011,250.00)	14,988,750.00	12,964,371.44	2,024,378.56	-		6,527,530.81	13,472,469.19
0-14900100100	Local Government Service Commission	10,000,000.00	(3,125,000.00)	6,875,000.00	5,750,000.00	1,125,000.00	-		9,894,981.77	105,018.23
0-14800100100	Edo State Independent Electoral Commission	100,000,000.00	(53,289,910.00)	46,710,090.00	43,040,560.00	3,669,530.00	-		38,141,798.00	1,858,202.00
	Total - Administrative Sector	24,346,000,000.00	1,254,432,389.39	25,600,432,389.39	25,435,620,669.80	164,811,719.59			18,758,932,525.41	663,067,474.59

STATEMENT OF RECURRENT EXPENDITURE (OVERHEAD COST) FOR THE YEAR ENDED 31ST DECEMBER 2023 Contd.

	ECONOMIC SECTOR	Initial	Supplementary	Final	Actual	Savings	Excess	Remarks	Estimates	Actual
0-21500100100	Min. Of Agriculture & Natural Resources									
		250,000,000.00	(157,316,700.00)	92,683,300.00	92,497,540.00	185,760.00			150,000,000.00	41,055,138.00
0-22000100100	Ministry of Finance									
	,	640,000,000.00	(88,290,000.00)	551,710,000.00	457,496,549.68	94,213,450.32	=		600,000,000.00	340,862,778.91
0-22000700100	Office of Accountant General									
		2,637,466,276.32	1,464,706,105.35	4,102,172,381.67	4,074,172,394.98	27,999,986.69	-		2,000,000,000.00	1,729,570,381.10
0-22000700100	Project Finance Mgt Unit									
		5,000,000.00	(2,000,000.00)	3,000,000.00		3,000,000.00	=		4,000,000.00	





REPORT OF THE AUDITOR-GENERAL OF EDO STATE

		Initial	Supplementary	Final	Actual	Savings	Excess	Remarks	Estimates	Actual
0-22000704200	Central Internal Audit	_	_	_		_	_		_	
0-22000704200	Investment Promotion Bureau			_		_	_		_	
0-22000800100	Edo Internal Revenue Service	1,200,000,000.00	_	1,200,000,000.00	1,196,954,026.07	3,045,973.93			1,300,000,000.00	1,201,793,523.39
0-22200100100	Min. Of Industry, Trade & Cooperative	75,000,000.00	(41,969,850.00)	33,030,150.00	30,738,188.00	2,291,962.00	_		60,000,000.00	35,786,200.00
0-22800100100	Min. Of Science and Technology	785,000,000.00	(383,463,375.00)	401,536,625.00	372,382,290.00	29,154,335.00	-		115,000,000.00	86,142,250.00
0-22200100200	Board for Technical Education		(000) 100)010100	-	0. =/20=/=00.00		-		-	55/2 :=/=55:55
0-22800700100	Information Technology Agency	200,000,000.00	30,000,000.00	230,000,000.00	211,043,244.12	18,956,755.88	-		500,000,000.00	337,176,849.00
0-22900100100	Edo State Transport Agency	30,000,000.00	(17,836,687.50)	12,163,312.50	852,685,377.93	-	-		20,000,000.00	748,543,786.00
0-22905500100	Edo State Traffic Mgt Agency (EDSTMA)	80,000,000.00	10,000,000.00	90,000,000.00	85,812,557.23	4,187,442.77	-		80,000,000.00	79,618,712.00
0-23100100100	Edo State Electricity Regulation Commission	1,870,000,000.00	154,661,433.99	2,024,661,433.99	2,011,945,927.71	12,715,506.28	-		610,000,000.00	511,545,123.51
0-23101200100	Min. of Water Resources	160,000,000.00	(97,194,400.00)	62,805,600.00	59,197,000.00	3,808,600.00	-		134,000,000.00	72,086,600.00
0-23305200100	Min. Of Minning, Oil & Gas	40,000,000.00	(19,359,700.00)	20,640,300.00	20,546,200.00	94,100.00			25,000,000.00	20,132,250.00
0-23400100100	Min. Of Road & Bridges	60,000,000.00	(31,134,120.00)	28,865,880.00	19,345,670.00	9,520,210.00	-		30,000,000.00	17,179,993.76
0-23600100100	Min. Of Tourism Culture & National Orientation	460,000,000.00	(411,501,350.00)	48,498,650.00	31,797,100.00	16,701,550.00	-		50,000,000.00	26,846,650.00
0-23800100100	Min. Of Budget, Planning & Eco. Dev.	20,000,000.00	25,000,000.00	45,000,000.00	33,299,000.00	11,701,000.00	-		35,000,000.00	27,514,750.00
0-25300100100	Min. of Physical Planning & Urban Dev.	1,541,300,000.00	(758,703,543.55)	782,596,456.45	772,843,325.34	9,753,131.11			450,000,000.00	448,840,239.13
0-25300100300	Edo Development Control Agency	-	5,000,000.00	5,000,000.00	2,000,000.00	3,000,000.00	-		40,000,000.00	39,500,000.00
0-25305300100	Edo State Dev. & Prop. Agency (EDPA)	75,000,000.00	(56,786,053.12)	18,213,946.88	18,056,631.25	157,315.63	-		38,000,000.00	16,662,119.53
0-25300100200	Land Use Charge			-		-	-		-	
0-26000100100	Lands Bureau			-		-	-		-	
0-26000200100	Edo State Geographical Info. System (Edo GIS)	<u>85,000,000.00</u>	25,000,000.00	110,000,000.00	<u>109,144,573.73</u>	<u>855,426.27</u>	<u>-</u>		<u>85,000,000.00</u>	<u>85,069,839.36</u>
	Total - Economic Sector	10,213,766,276.32	(351,188,239.83)	9,862,578,036.49	10,451,957,596.04	251,342,505.88	-		6,326,000,000.00	5,865,927,183.69

REPORT OF THE AUDITOR-GENERAL OF EDO STATE

		Initial	Supplementary	Final	Actual	Savings	Excess	Remarks	Estimates	Actual
	LAW & JUSTICE SECTOR									
0-31801100100	Judicial Service Commission	28,000,000.00	(4,000,000.00)	24,000,000.00	22,500,000.00	1,500,000.00	-		28,000,000.00	18,000,000.00
0-32600100100	Min. Of Justice	90,000,000.00	1,504,543,332.50	1,594,543,332.50	1,484,815,000.00	109,728,332.50			90,000,000.00	64,384,050.00
0-32600100200	Legal Consultancy	100,000,000.00	-	100,000,000.00	36,669,200.00	63,330,800.00	-		90,000,000.00	67,951,900.00
0-32605100100	Law Reform Commission (LRC)	15,000,000.00	(5,500,000.00)	9,500,000.00	9,487,400.00	12,600.00	-		15,000,000.00	10,306,000.00
0-32605100100	Edo State Judiciary (HCJ)	270,000,000.00	80,000,000.00	350,000,000.00	345,766,516.67	4,233,483.33	-		270,000,000.00	256,084,848.21
0-32605100200	Office of the State Chief Judge	20,000,000.00	0.04	20,000,000.04	18,333,333.33	1,666,666.71	-		20,000,000.00	
0-32605100300	Election Petition Tribunal	5,000,000.00	(5,000,000.00)						5,000,000.00	
0-32605100700	Retreat for Judges	30,000,000.00	(30,000,000.00)	-		-	-		30,000,000.00	
0-32605100800	Special Overhead for Judiciary	300,000,000.00	(151,858,370.92)	148,141,629.08	131,961,086.05	16,180,543.03			300,000,000.00	299,000,000.00
0-32605100900	ESTACODE for Edo State Judiciary	30,000,000.00	(30,000,000.00)	-	-	-	-		20,000,000.00	-
0-32605200100	Edo State Multi-door Court House	20,000,000.00	(14,000,000.00)	6,000,000.00	5,996,000.00	4,000.00	=		20,000,000.00	5,994,000.00
	Total - Law & Justice Sector	908,000,000.00	1,344,184,961.62	2,252,184,961.62	2,055,528,536.05	196,656,425.57	-		888,000,000.00	721,720,798.21
0-51300100100	Min. of Youths & Social Mobilisation	105,000,000.00	(21,909,550.00)	83,090,450.00	63,674,425.00	19,416,025.00	-		63,000,000.00	58,729,340.00
0-51400100100	Min. of Social Development & Gender Issues (Women Affairs & Social Dev.)	245,000,000.00	(142,221,930.07)	102,778,069.93	58,334,500.00	44,443,569.93	-		128,000,000.00	70,826,600.00
0-51700100100	Ministry of Education	836,000,000.00	(91,173,105.00)	744,826,895.00	713,321,029.25	31,505,865.75	-		161,000,000.00	92,937,900.00
0-51700100000	Educational Institution	25,000,000.00	(18,893,125.00)	6,106,875.00	6,755,594,504.12	-	(6,749,487,629.12)		15,000,000.00	6,239,845,807.74
0-51706500100	State Universal Basic Education Board	281,000,000.00	(231,912,500.00)	49,087,500.00	48,725,000.00	362,500.00			45,000,000.00	44,804,383.73
0-52100100100	Min. of Health (Including SSC)	1,783,000,000.00	(456,956,239.35)	1,326,043,760.65	1,307,540,078.36	18,503,682.29	-		982,000,000.00	964,187,885.76
0-53500100100	Min. of Environment & Sustainability	796,000,000.00	(168,461,510.00)	627,538,490.00	597,016,120.39	30,522,369.61	-		526,000,000.00	311,181,779.02
0-53900100100	Edo State Sports Commission	1,190,000,000.00	(13,563,131.06)	1,176,436,868.94	1,164,071,445.96	12,365,422.98	-		420,000,000.00	412,413,400.00
0-55100100100	Min. for Local Government	50,000,000.00	(21,482,000.01)	28,517,999.99	27,764,400.21	753,599.78	-		10,000,000.00	6,747,625.00
0-55100100100	Council of Traditional Rulers & Chiefs	20,000,000.00	(20,000,000.00)	-		-	-		-	
0-55100300100	Ministry of Community and Chieftaincy Affairs	-	-	-	-	-	-		30,000,000.00	29,174,650.00
0-55100400100	Local Govt. Service Commission									
21020201	Contributory Pension									
	Total - Social Sector	5,331,000,000.00	(1,186,573,090.49)	4,144,426,909.51	10,736,041,503.29	157,873,035.34	(6,749,487,629.12)		2,380,000,000.00	8,230,849,371.25
							,			
		40,798,766,276.32	<u>1,060,856,020.69</u>	41,859,622,297.01	48,679,148,305.18	<u>5,410,600,646.04</u>	(6,749,487,629.12)		<u>29,016,000,000.00</u>	33,577,429,878.56



ACTUAL	CODE	OVERHEAD COST	ACTUAL	AVERAGE MONTHLY COST	ANNUAL BUDGET	% OF BUDGETED AMOUNT ACHIEVED
2022				2023		
18,758,932,525.41	0-11111300100/ 0-14800100100	Administrative Sector	25,435,620,669.80	2,119,635,055.82	25,600,432,389.39	106
5,865,927,183.69	0-21500100100/ 0-26000100100	Economic Sector	10,451,957,596.04	870,996,466.34	9,862,578,036.49	92
721,720,798.21	0-31800100100/ 0-32605200200	Law & Justice Sector	2,055,528,536.05	171,294,044.67	2,252,184,961.62	91
8,230,849,371.25	0-51300100100/ 0-55100400100	Social sector	10,736,041,503.29	<u>894,670,125.27</u>	<u>4,144,426,909.51</u>	<u>253</u>
33,577,431,900.56		TOTAL	48,679,148,305.18	4,056,595,692.10	41,859,622,297.01	

SUPPLEMENTARY NOTE 10

CONSOLIDATED REVENUE FUND CHARGES - CONTINGENCY & FINANCIAL CHARGES - GENERAL

	MISCELLANEOUS EXPENSES GENERAL (CONTINGENCY)	Initial	Supplementary	Final	Actual	Savings	Excess	Remarks	Estimates	Actual
22021041 A	1% Statutorily allocation for Health Dev.	251,248,655.45	(251,248,655.45)	-	-	-	-		-	-
22021041 B	Future Gen. Fund/ Allocation for Edu. Dev.	-		=	-	-	-	-	-	=
	Total - 1% Stat. Alloc. for Health & Education	251,248,655.45	(251,248,655.45)	-	-	-	-		-	-
22020900	FINANCIAL CHARGES - GENERAL									
22020901	Bank Charges (Local)	86,217,620.87	0.00	86,217,620.87	416,001,245.61	-	329,783,624.75		90,000,000.00	901,749,597.41
22020904	Others: Contractual Obligations	36,321,207.45	0.00	36,321,207.45	1,161,799,360.90	-	1,125,478,153.45		35,000,000.00	539,269,230.10
22020905	Servicing of External Loans	2,318,936,950.77	0.00	2,318,936,950.77	-	2,318,936,950.77	-		2,100,000,000.00	-
22020907	Servicing of Bonds	6,744,241,032.72	0.00	6,744,241,032.72	-	6,744,241,032.72	-		1,300,000,000.00	-
22020908	Servicig of Internal Loans	15,413,973,261.92	0.00	15,413,973,261.92	13,154,170,606.44	2,259,802,655.48	-		14,062,702,965.38	13,609,487,415.52
22020909	Guaranteed Loans	1,417,668,054.99	0.00	1,417,668,054.99	89,800,000.00	1,327,868,054.99	-		6,181,128,211.57	1,451,858,414.24
	Remittance to Bond sinking funds	10,800,000,000.00	0.00	10,800,000,000.00	-	10,800,000,000.00	_	_	7,200,000,000.00	_
	Sub-Total - financial Charges	36,817,358,128.71	0.00	36,817,358,128.71	14,821,771,212.95	23,450,848,693.96	1,455,261,778.20		30,968,831,176.95	16,502,364,657.27
	Principal Loan Repayment	-	0.00	-	21,897,787,904.92	-	21,897,787,904.92		-	19,898,193,768.20
	Total - Financial Charges - General	36,817,358,128.71	0.00	36,817,358,128.71	36,719,559,117.87	23,450,848,693.96	23,353,049,683.12		30,968,831,176.95	36,400,558,425.47
	GRAND TOTAL	37,068,606,784.17	(251,248,655.45)	<u>36,817,358,128.71</u>	36,719,559,117.87	23,450,848,693.96	23,353,049,683.12	_	30,968,831,176.95	36,400,558,425.47

RECEIVABLES

SUPPLEMENTARY NOTE 11.1: ADVANCES TO MWCCE

	N	N
Balance B/f		1,690,000,000
Addition within the Year		=
Total		1,690,000,000.00
Repayment		=
Total		1,690,000,000.00

SUPPLEMENTARY NOTE 11.2

ADVANCES

Non Personal	N	N	N
	Opening Balance	Change in the Year	Closing Balance
Others	1,816,145,777.31	• II	1,816,145,777.31
GRAND TOTAL	<u>1,816,145,777.31</u>	•	<u>1,816,145,777.31</u>

SUPPLEMENTARY NOTE 11.3

ROLL OUT TECHNOLOGY TO LOCAL GOVERNMENT COUNCILS

	N	N
Balance B/F		7,988.23
Advances within the year		
JAN June		
July - Dec.		-
Total		7,988.23
Less: Repayment within the Year		
JAN June		
July - Dec.		
Total		-
BALANCE		<u>7,988.23</u>

SUPPLEMENTARY NOTE 11.4

ADVANCES ON FGN BAILOUT TO LOCAL GOVERNMENT COUNCILS

	N	N
Bailout Advances to LGCs	6,056,579,703	
LESS:		
LGCs Bailout Deposit Paid	(1,078,603,449)	4,977,976,254
Balance		4,977,976,253.61

SUPPLEMENTARY NOTE 11.5

RECEIVABLES

	N	N
SRA	2,172,806,976.85	
13% MINERAL DERIVATION	909,795,822.91	
		3,082,602,799.76
VAT		5,372,551,930.96
EXCHANGE RATE GAIN		2,342,936,391.16
OTHER FAAC FUNDS		9,263,321,427.87
ECOLOGICAL FUND		29,274,345.50
		20,090,686,895.27

SUPPLEMENTARY NOTE 12

PREPAYMENTS MADE TO CONTRACTING FIRMS FOR BUILDING, INFRASTRUCTURES & OTHER SERVICES

		PREPAYMENT	PREPAYMENT RETIRED	NET BALANCE	TOTAL BALANCE
		N	N	N	N
	<u>Year 2018</u>				
1	INFRASTRUCTURE				
	Sector Works LTD	12,380,952.38	-	12,380,952.38	
	ENVIRONMENT, SEWAGE & DUMP SITE				
2	Peculiar Ultimate LTD	258,178,961.41	-	258,178,961.41	
	Total	270,559,913.79	=	270,559,913.79	270,559,913.79
	<u>Year 2019</u>				
1	<u>INFRASTRUCTURE</u>				
i	Mackfranklyn Engr.	43,500,000.00	-	43,500,000.00	
2	<u>BUILDING</u>				
i	Sector Works	149,302,859.75	-	149,302,859.75	
ii	Favic Constructures	118,765,044.14	-	118,765,044.14	
iii	Peculiar Ultimate LTD	581,368,572.66	581,368,572.66	-	
iv	Pekuric LTD	114,262,109.61	-	114,262,109.61	
	Total	1,007,198,586.16	=	=	425,830,013.50
	<u>Year 2020</u>				
1	INFRASTRUCTURE				
	Sector Works LTD	43,750,000.00	-	43,750,000.00	43,750,000.00
	Raycon & Company Ltd	87,500,000.00	87,500,000.00	-	-
	Mackfranklyn Engr. Services Ltd	113,750,000.00	-	113,750,000.00	113,750,000.00
	Sub-Total	245,000,000.00	-	157,500,000.00	157,500,000.00

2	MINISTRY OF PHYSICAL PLANNING				
	Pekuric Nig. Ltd	-		-	
	Prefab Tech. Const. Ltd	103,284,316.04	103,284,316.04	-	
	A & K Construction Coy Ltd	8,274,277.07	8,274,277.07	-	
	Favic Const. Coy Ltd	21,875,000.00	21,875,000.00	-	
				1	
	Sub-Total	133,433,593.11	133,433,593.11	ı	

PREPAYMENTS MADE TO CONTRACTING FIRMS FOR BUILDING, INFRASTRUCTURES & OTHER SERVICES Contd.

		PREPAYMENT	PREPAYMENT RETIRED	NET BALANCE	TOTAL BALANCE
3	MINISTRY OF EDUCATION				
	Bridge Int. Academic	-		-	
	Sageto Nig. Limited	349,000,000.00	-	349,000,000.00	
	Sub-Total	349,000,000.00	-	349,000,000.00	349,000,000.00
		727,433,593.11	<u>-</u>	<u>727,433,593.11</u>	<u>727,433,593.11</u>
	Year 2021		_	_	_
		-	-	-	-
1	MINISTRY OF EDUCATION				
	SAGETO LIMITED	87,500,000.00	-	87,500,000.00	87,500,000.00
2	MIN. OF ENVIRONMENT & PUBLIC UTILITY				
	HITECH CONSTRUCTION COMPANY LIMITED	87,500,000.00	-	87,500,000.00	87,500,000.00
			_	_	_
	TOTALS	175,000,000.00	0.00	175,000,000.00	175,000,000.00
	GRAND TOTAL	2,180,192,093.06	<u>-</u>	2,180,192,093.06	1,377,889,927.29

SUPPLEMENTARY NOTE 13 INVESTMENTS - (MOFI)

COMPANY	AMOUNT
	N
11 PLC	308,256.00
Access Bank of Nigeria	23,069.00
AIICO Plc	17,061,595.81
Beta Glass Plc	718,740.00
Cadbury	34,783.70
Chellarams Plc	324,455.04
CileasingGold	1,600,000.00
Cornerstone Insurance	148,000.20
Dunlop Nigeria Plc	900.00
Eterna Plc	669,000.00
FBNH	98,339.80



REPORT OF THE AUDITOR-GENERAL OF EDO STATE

	FCMB Group Plc	4,321,890.65
	Fidelity Bank	2,175,000.00
	Fidson Healthcare Plc	3,203,316.00
	First Int'l. Bank PLC	200,000,000.00
	Guinness Shares	64,883,095.20
	Meyer Plc	73,912.40
	Oando Plc	163,440.48
	Okomu Oil Palm Plc	1,938,741,750.00
	Old Sunu Assurance Plc	188,500.00
	PZ Industries Plc	236,749.65
	Royal Exchange Assurance Plc	783,245.66
	Staco Insurance Plc	264,000.00
	Sunu Assurance Plc	37,700.00
	Transcorp PLC	1,186,500.00
	UACN PIc	20,442,313.00
	Union Bank of Nigeria	457,001.30
	Unity Bank Plc	1,281,086.95
	Updc Reit	4,025,181.00
	Wapic	232.00
	Wema Bank PLC	1,039,997.40
	Zenith Bank PLC	20,890,895.00
		_
Total		2,285,382,946.24
Unquoted Investment		
Agriprenure		1,120,755,246.69
Azura Power West African Limited		193,720.00
Benin City River Port Project (Gelegele)		118,169,836.88
C&I Leasing		400,000.00
GRDS ETERNA		510,000.00
JaPaul Gold & Ventures		115,780.00
Radisson Hotel		591,140,043.47
Benin Enterprise Project		382,663,562.15
Total		
Grand Total: Investment		<u>2,213,948,189.19</u> <u>4,499,331,135.43</u>
Grand Total. Investillent		4,433,331,133.43

Supplementary Note: 14

STATEMENT OF CAPITAL RECEIPTS

FOR THE YEAR ENDED 31ST DECEMBER 2023

CODE	DESCRIPTION			Year Ended 31s	st December 2023			31st December 2022	
			Estimates		Actual	Surplus	Shortfall	Estimates	Actual
		Initial	Supplementary	Final					
	Transfer From Consolidated Revenue								
	Opening Balance								
14030100	Internal Loans	3,000,000,000.00		3,000,000,000.00		-	3,000,000,000.00	8,500,000,000.00	23,903,061,651.26
14030200	External Loans	16,446,000,000.00	2,500,000,000.00	18,946,000,000.00	22,662,739,997.09	3,716,739,997.09	-	6,100,000,000.00	-
13020302	Domestic Grants	4,000,000,000.00	(1,000,000,000.00)	3,000,000,000.00	2,992,743,780.00	-	7,256,220.00	5,400,000,000.00	
13020402	Foreign Grants			-		-	_	_	
14020201	Ecological Fund/Other Capital Receipts	47,075,560,000.00	(20,742,247,926.45)	26,333,312,073.55	728,537,301.28	-	25,604,774,772.27	32,119,590,490.82	6,994,085,210.89
14020101	Short Term Loan			-		-	_	_	
41060102	Bi-Lateral Loan			-		-	-	-	
14030100	International Loans			-		-	-	-	
42030100	Long Term Borrowings			-		-	_	-	
	Miscellaneous/Contingency			-		-	-	-	
	GRAND TOTAL	70,521,560,000.00	(19,242,247,926.45)	51,279,312,073.55	26,384,021,078.37	3,716,739,997.09	28,612,030,992.27	52,119,590,490.82	30,897,146,862.15

Supplementary Note: 14a

STATEMENT OF CAPITAL EXPENDITURE BY MDAs

FOR THE YEAR ENDED 31ST DECEMBER 2023

CODE	DESCRIPTION			Year E	nded 31st December 2023				31st December 2022	
			Estimates		Actual	Savings	Excess	Remarks	Estimates	Actual
		Initial	Supplementary	Final						
		N	N	N	N	N	N		N	H
	ADMINISTRATIVE SECTOR									
0-11100100100	Office of the Governor (OEG)					_			_	
0-11100100200	Office of the Deputy Governor	20,000,000.00	(15,000,000)	5,000,000	1,900,000.00	3,100,000.00	_		12,000,000.00	5,212,000.00
0-11100100100	Edo State Public Procurement Agency (EDPPA)	60,000,000.00	(60,000,000)	-	,,	-			40,000,000.00	-, ,
0-16100100100	Office of Secretary to the State Government	5,000,000.00	(1,306,000)	3,694,000	2,694,000.00	1,000,000.00	-		5,000,000.00	2,860,600.00
0-16100100700	Community & Social Dev. Prog (CSDP)	413,450,000.00	(151,820,000)	261,630,000	261,450,000.00	180,000.00			443,450,000.00	281,820,000.00
0-16100100800	Sustainable Development Goals Programmes		-	-	, ,	-	-		10,000,000.00	
0-16100101800	Director of Cabinet Political & Special Services			-		-	-		-	
0-11102100200	Edo State Liaison Office Lagos			-		-	_			
0-11102100200	Edo State Liaison Office Abuja			-		-	-		-	
0-11103500100	Edo State Pension Bureau			-		-	_		-	
0-16100101800	General ServiceS (Directorate of Central Administration)	4,000,000,000.00	(500,000,000)	3,500,000,000	3,483,687,539.97	16,312,460.03			3,114,613,919.45	2,813,210,445.63
0-11111300100	Govt. House & Protocool (GHP)	5,260,000,000.00	4,803,205,281	10,063,205,281	5,713,785,768.61	4,349,419,511.93			3,786,550,180.00	3,256,467,204.04
0-11200300100	Edo State House of Assembly	1,500,000,000.00	(600,000,000)	900,000,000	18,000,000.00	882,000,000.00	-		400,000,000.00	
0-11200400100	House of Assembly Service Commission	100,000,000.00	(74,966,000)	25,034,000		25,034,000.00	-		20,000,000.00	485,000.00
0-12300100100	Ministry of Communication & Orientation	700,000,000.00	-	700,000,000	441,731,896.25	258,268,103.75	-		400,000,000.00	125,338,000.00
0- 12400100100	Ministry Of Public Safety And Security	132,000,000.00	(124,934,600)	7,065,400	4,605,400.00	2,460,000.00	-		-	-
0-12300100300	Community Development			-		-				-

REPORT OF THE AUDITOR~GENERAL OF EDO STATE

STATEMENT OF CAPITAL EXPENDITURE BY MDAs FOR THE YEAR ENDED 31ST DECEMBER 2023 Contd.

CODE	DESCRIPTION			Year E	nded 31st December 2023				31st Dece	mber 2022
			Estimates		Actual	Savings	Excess	Remarks	Estimates	Actual
		Initial	Supplementary	Final						
		N	N	N	N	N	N		N	N
0-12500100100	Office of the Head of Service	1,100,000,000.00	(700,000,000)	400,000,000	354,486,461.90	45,513,538.10	-		500,000,000.00	433,433,897.00
0-12500500100	Directorate of Estab., Trainning & Manpower			-	-	-	-		-	-
0-14000100100	Office of the Auditor General (State)	35,000,000.00	(35,000,000)	-		-	-		23,000,000.00	8,939,250.00
0-14000200100	Office of the Auditor General (L.G)	7,000,000.00	(7,000,000)	-		-	-		3,000,000.00	-
0-14700100100	Civil Service Commission	10,000,000.00	(10,000,000)	-		-	-		3,000,000.00	678,000.00
0-14800100100	Edo State Independent Electoral Commission	1,018,000,000.00	(218,000,000)	800,000,000	617,464,012.51	182,535,987.49	-		40,000,000.00	22,452,500.00
0-11111100100	Ministry of Investment & Public Private Partnership	-		-		-	-		-	
0-11111100200	Public-Private Partnership	100,000,000.00	(100,000,000)	-		-	-		-	
0-11102000100	Poverty Alleviation Programme	-	-	-	-	-	-	-	-	-
	Total - Admin Sector	14,460,450,000	2,205,178,681	16,665,628,681	10,899,805,079	5,765,823,602	453,507,540	-	8,800,614,099	6,950,896,974
0-21500100100	Min. Of Agriculture	1,125,000,000	(625,000,000)	500,000,000	485,082,226	14,917,774.28			536750313	471969041.9
0-21500100100	Livestock	250,000,000	(250,000,000)	-		-	-		-	
0-21500100100	Fisheries	-	-	-		-	-		-	
0-21502100100	College of Agriculture & Natural Resources	2,700,000,000	-	2,700,000,000	2,440,013,418	259,986,581.59	-		1,844,057,589	1,375,495,472
0-21510200200	FADAMA	1,200,000,000	(744,542,800)	455,457,200	411,127,800.00	44,329,400.00			-	
0-21510900100	Forestry			-		-	-		-	
0-22000100100	Ministry of Finance	18,079,107,756	(3,372,810,709)	14,706,297,047	14,684,752,610	21,544,436.56			8,239,879,483	5,828,073,661
0-22000700100	Office of Accountant General			-		-	-		-	
0-22000800100	Edo State Internal Revenue Service (EIRS)	1,000,000,000.00	-	1,000,000,000	225,000,000.00	775,000,000.00	-		805,000,000.00	380,872,857.66
0-22201800100	Edo State Investment Promotion Council	100,000,000.00	(98,600,000.00)	1,400,000		1,400,000.00	-		20,000,000.00	
0-22200100100	Min. Of Wealth Creation, Cooperative & Employment	4,000,000,000	(1,700,000,000)	2,300,000,000	1,887,210,227.08	412,789,772.92	-		564,000,000.00	118,699,338.98
0-22800100100	Min. Of Science and Technology	4,345,753,000	(2,625,000,000)	1,720,753,000	1,554,820,571.31	165,932,428.69	-		1,020,330,604.00	831,816,962.94
0-22800700100	Dir. Of Information Technology (ICT) Agency	3,500,000,000	1,000,000,000	4,500,000,000	3,409,251,471.70	1,090,748,528.30	-		5,458,873,037.22	4,508,171,232.08

STATEMENT OF CAPITAL EXPENDITURE BY MDAs FOR THE YEAR ENDED 31ST DECEMBER 2023 Contd.

CODE	DESCRIPTION			Year E	nded 31st December 2023				31st December 2022	
			Estimates		Actual	Savings	Excess	Remarks	Estimates	Actual
		Initial	Supplementary	Final						
		N	N	N	N	N	N		N	N
0-22900100100	Edo State Transport Authority	11,955,000,000	(6,000,000,000)	5,955,000,000	1,877,556,370.21	4,077,443,629.79	-		20,000,000.00	6,864,650.00
0-22905500100	Edo State Traffic Mgt Agency (EDSTMA)	30,000,000	(24,065,000)	5,935,000	4,995,112.50	939,887.50			23,000,000.00	6,244,750.00
0-23100100100	Edo State Electricity Regulation Commission	6,718,000,000	(4,500,000,000)	2,218,000,000	868,195,521.80	1,349,804,478.20	-		3,058,735,250.10	2,973,624,106.05
0-23100300100	Rural Electrification Board	400,000,000	-	400,000,000	40,910,912.90	359,089,087.10			190,000,000.00	68,715,559.79
0-23305200100	Min. Of Minning, Oil & Gas	100,000,000	-	100,000,000	45,703,000.00	54,297,000.00	-		30,000,000.00	9,754,450.00
0-23305300100	Oil Producing Area Develoment									
	Commission (EDSOGPADEC)	5,000,000,000	3,500,000,000	8,500,000,000	8,204,610,213.15	295,389,786.85	-		5,000,000,000.00	4,799,041,050.41
0-23400100100	Min. Of Infrastructure	37,228,616,500	92,481,219	37,321,097,719	31,895,468,178.44	6,925,629,540.06	-		26,506,647,074.30	25,173,226,311.82
0-25200100100	Ministry of Water Resources									
		100,000,000	(85,680,700)	14,319,300	14,319,300.00	-	-		74,000,000.00	47,902,096.65
0-25210200100	Edo State Urban Water Board	950,000,000	(450,000,000)	500,000,000	188,722,061.41	311,277,938.59	-		357,000,000.00	303,623,257.75
0-11100100900	Edo Rapid Response Agency									
0-23600100100	Ministry of Tourism Culture And National Orientation	1,550,000,000	(92,050,000)	1,457,950,000	1,026,593,062.50	431,356,937.50	-		1,510,000,000.00	1,506,487,500.00
0-23800100100	Min. Of Budget, Planning & Eco. Dev.	-	-	-		_	-		_	
0-23800100200	Other Capital Proj Govt Counterpart Cash Contribution Fund (GCCC)	2,620,000,000	(802,000,000)	1,818,000,000		1,818,000,000.00	-		1,920,000,000.00	1,516,574,353.76
0-23800100300	SEEFOR	6,178,616,500	(2,000,000,000)	4,178,616,500	4,079,764,538.72	98,851,961.28			5,091,238,000.00	5,006,000,000.00
0-11101300200	Community & Social Development Prog. (CSDP)			-		-	-		-	
0-23800100200	Millennium Development Goals (MDGS)			-		-	-		-	
0-25300100100	Ministry Of Housing, Urban and Regional Planning and Development	1,900,000,000	1,160,434,321	3,060,434,321	2,314,192,765.54	746,241,555.24	-		1,680,832,804.71	217,800,609.66
0-25300100200	Edo State Public Building Maintenance Agency	15,000,000,000	(300,000,000)	14,700,000,000	12,882,388,913.14	1,817,611,086.86	-		14,550,000,000.00	13,506,760,801.76
0-25305300100	Edo State Dev. & Prop. Authority (EDPA)	1,500,000,000	(1,422,787,260)	77,212,740	9,579,845.34	67,632,895.00	-		175,000,000.00	32,339,481.02
0-26000100100	Lands Bureau									
0-26000200100	Edo State Geographical Info. System (Edo GIS)	1,500,000,000.00	(239,913,063)	1,260,086,937	<u>1,180,334,625.96</u>	79,752,310.82	=		1,800,000,000.00	<u>1,547,592,121.11</u>
	Total - Economic Sector	122,851,477,256.30	(17,579,533,992.85)	105,271,943,263.45	89,730,592,746.61	21,219,967,017.13			80,475,344,155.32	70,237,649,666.31

STATEMENT OF CAPITAL EXPENDITURE BY MDAs FOR THE YEAR ENDED 31ST DECEMBER 2023 Contd.

CODE	DESCRIPTION			Year E	nded 31st December 2023				31st December 2022	
			Estimates		Actual	Savings	Excess	Remarks	Estimates	Actual
0.04004400400	LAW & JUSTICE SECTOR	Initial	Supplementary	Final						
0-31801100100	Edo State Judicial Service Commission	_		_					2,000,000.00	
0-32600100100	Ministry Of Justice								2,000,000.00	
		200,000,000.00	(191,500,000)	8,500,000.00	8,500,000.00	-	-		30,000,000.00	16,080,407.50
0-32605100100	Law Reform Commission (LRC)		-			-	_		-	
0-32605100100	Edo State Judiciary (HCJ)	4,300,000,000.00	(4,200,000,000)	100,000,000.00	44,302,500.00	55,697,500.00			475,000,000.00	245,036,500.00
0-32605400100	Edo State Multi-Door Court Houses	4,300,000,000.00	(4,200,000,000)	100,000,000.00	44,302,300.00	33,097,300.00				243,030,300.00
0-32605200100	Customary Court of Appeal	-	-	-		-	<u> </u>		5,000,000.00	
		=	<u>-</u>	-	ž.	1	= =	Ξ.	Ī.	<u> </u>
	Total - Law & Justice Sector	4,500,000,000.00	(4,391,500,000.00)	108,500,000.00	52,802,500.00	55,697,500.00	-		512,000,000.00	261,116,907.50
	SOCIAL SECTOR									
0-51300100100	Min. of Youths & Social MobilizationDevelopment	300,000,000.00	(292,734,000)	7,266,000.00	962,000.00	6,304,000.00	-		25,000,000.00	14,224,800.00
0-53905100200	Sports Commision	1,200,000,000.00	(683,751,550)	516,248,450.00	514,106,450.00	2,142,000.00			400,000,000.00	360,211,625.00
0-51400100100	Ministry Of Social Dev. & Gender	_,,	(555): 52/555/	220,210,120100		=,= :=,=====			,,	540,,4-0100
	Issues	1,073,620,000.00	(1,067,410,000)	6,210,000.00		6,210,000.00	-		58,500,000.00	8,636,500.00
0-51400100200	Physical Challenged Persons	-	-	-		-	-		-	
0-51706500100	Ministry of Education	7,400,000,000.00	(4,400,000,000)	3,000,000,000.00	2,529,935,284.03	470,064,715.97			2,827,000,000.00	644,777,510.00
0-51706500200	State Basic Education Board (SUBEB)	12,000,000,000.00	(7,263,014,247)	4,736,985,753.33	4,589,307,249.49	147,678,503.84			5,259,328,824.00	2,192,682,191.85
0-52100100100	Ministry of Health	17,844,732,502.14	(1,500,000,000)	16,344,732,502.14	14,768,474,959.55	1,576,257,542.59	-		8,436,885,780.00	1,517,968,171.94
0-53500100100	Ministry of Environment	2,000,000,000.00	(1,004,899,734)	995,100,266.39	829,132,106.13	165,968,160.26	_		1,067,000,000.00	1,062,558,234.05
0-53500100200	Edo State Flood, Erosion and Watershed Management Agency (FEWMA)	2,000,000,000.00	(1,927,925,769)	72,074,231.18	50,678,983.91	21,395,247.27			5,800,000,000.00	5,798,250,000.00
0-55100100100	Ministry for Local Govt.	6,000,000.00	(4,512,000)	1,488,000.00	498,000.00	990,000.00	_		6,000,000.00	3,455,000.00
0-55100200100	Community Development	.,,	(, , , , , , , , , , , , , , , , , , ,		,	_			_	-,,
0-55100400100	Local Government Service Commission	-		-	-	-			-	-
	Total - Social Sector	43,824,352,502.14	(18,144,247,299.10)	25,680,105,203.04	23,283,095,033.11	2,397,010,169.93	-		23,879,714,604.00	11,602,764,032.84
		.5,524,532,502.14		_3,000,103,203.04		2,337,010,103.33			23,013,114,004.00	11,002,707,032.04
	GRAND TOTAL	185,636,279,758.44	(37,910,102,611.41)	147,726,177,147.03	125,466,295,358.67	29,438,498,288.65	-		113,667,672,858.77	89,052,427,503.32

SUPPLEMENTARY NOTE 14B

STATEMENT OF FIXED ASSET BY MDAs FOR THE YEAR ENDED 31ST DECEMBER, 2023

CODE	DESCRIPTION	Building	Plants & Equipments	Transport Equipment	Office Equipment	IT Equipment	Furniture & Fittings	Roads & Infrastructure	Intangible Assets	Environment, Sewage Dump Site	Specialized Asset	Investment Property	Total
0.4444200400	ADMINISTRATIVE SECTOR												
0-11111300100	Dept. Of Govt. House & Protocool (GHP)			320,000,000.00	11,972,302.33		1,723,822.67	3,605,384,136.16	1,774,705,507.45				5,713,785,768.61
0-11100100100	Office of the Governor (OEG)	-	-	320,000,000.00	11,972,302.33	-	1,723,822.07	3,003,384,130.10	1,774,705,507.45	-	-	-	5,/15,/65,/66.01
0-11100100100	Office of the Governor (OEG)												
0-11100100200	Office of the Deputy Governor												
		-	-	-	1,900,000.00	-	-	-	-	-	-	-	1,900,000.00
0-11100300100	Office of SSG												
		-	-	-	-	-	410,000.00	261,450,000.00	2,284,000.00	-	-	-	264,144,000.00
0-11100700100	Director of Cabinet Political &												
	Special Services												
0-11110500100	Director of Central Admin			2 402 607 520 07									2 402 607 520 07
0-11111100100	Ministry of Investment & Public	-	-	3,483,687,539.97	-		-	-	-	-	-	-	3,483,687,539.97
0-11111100100	Private Partnership												
0-11100100100	Edo State Public Procurement												
0 11100100100	Agency												
0-11102100200	Edo State Liaison Office Lagos												
0-11102100200	Edo State Liaison Office Abuja												
0-12100100100	Office of Head of Service												
	_	-	-	-	-	-	-	-	354,486,461.90	-	-	-	354,486,461.90
0-12500500100	Director ET & MS												
0-11103500100	Edo State Pension Bureau (E. S P												
0 11100500100	B)												
0-12300100100	Ministry of Communication &												
	Orientation	7,320,313.30	142,730,278.75	-	287,931,304.20	-	-	-	3,750,000.00	-	-	-	441,731,896.25
0- 12400100100	Ministry Of Public Safety And												
	Security	-	-	-	-	-	400,000.00	-	4,205,400.00	-	-	-	4,605,400.00
0-12300100200	Documentary/Enlightenment												
0.44000400400	Campaign Office of the Auditor General					-							
0-14000100100	(State)												
0-14000200100	Office of the Auditor General												
	(L.G)												
0-14700100100	Civil Service Commission												
0-11200300100	Edo State House of Assembly	18,000,000.00											18,000,000.00
0-11200400100	House of Assembly Commission												
0-14800100100	Edo State Independent Electoral				4 400 000		200 000		645 004 045 -:				
	Commission	=	Ξ.	Ξ	1,100,000.00	=	380,000.00	Ξ	615,984,012.51	Ξ	=	= =	617,464,012.51
	Total - Administrative Sector	25,320,313.30	142 730 278 75	3,803,687,539.97	302,903,606.53	_	2,913,822.67	3,866,834,136.16	2,755,415,381.86	_	_		10,899,805,079.24
		25,520,513.30	142,/30,2/8./5	3,003,007,339.97	302,303,000.53		2,313,822.67	3,800,834,130.16	2,/33,413,361.86	·		-	10,633,603,079.24



REPORT OF THE AUDITOR~GENERAL OF EDO STATE

STATEMENT OF FIXED ASSET BY MDAs FOR THE YEAR ENDED 31ST DECEMBER, 2023 Contd.

	ECONOMIC SECTOR												
CODE	DESCRIPTION	Building	Plants & Equipments	Transport Equipment	Office Equipment	IT Equipment	Furniture & Fittings	Roads & Infrastructure	Intangible Assets	Environment, Sewage Dump Site	Specialized Asset	Investment Property	Total
0-21500100100	Min. Of Agriculture & Natural												
	Resources	1,618,227,294.13	-	-	-	-	-	459,196,050.00	1,258,800,100.00	-	-	-	3,336,223,444.13
0-22000100100	Ministry of Finance	12,895,399,333.13	-	(11,794,017.80)	-	-	-	-	1,801,147,295.16	-	-	-	14,684,752,610.49
0-22000700100	Office of Accountant General												
0-22000700100	Project Finance Mgt Unit												
0-22000800100	Edo Internal Revenue Service	112,500,000.00	-	-	-	-	-	-	112,500,000.00	-	-	-	225,000,000.00
0-22200100100	Min. Of Business, Trade and Cooperatives	1,880,235,227.08	-	-	-	-	967,000.00	-	6,008,000.00		-	-	1,887,210,227.08
0-22800100100	Min. Of Science and Technology	137,231,679.20	318,888,892.11	-	-	-	-	-	1,098,700,000.00	-	-	-	1,554,820,571.31
0-22800700100	Dir. Of Information Comm. & Tech.	-	-	-	259,699,788.84	-	-	3,149,551,682.86	-	-	-	-	3,409,251,471.70
0-22900100100	Edo State Transport Authority	1,535,305,017.44	142,363,367.77	8,297,065.00	-	-	-	-	191,590,920.00	-	-	-	1,877,556,370.21
0-22905500100	Edo State Traffic Mgt Agency												
	(EDSTMA)	-	1,945,000.00	1,185,295.00	-	-	-	-	1,864,817.50	-	-	-	4,995,112.50
0-32100100100	Edo State Electricity Regulation Commission							868,195,521.80	-	-	-	-	868,195,521.80
0-25200100100	Min. of Water Resources	-	-	-	-	-	-	12,342,750.00	1,976,550.00	-	-	-	14,319,300.00
0-32100200100	State Urban Water Board	-	-	-	-	-	-	188,722,061.41	-	-	-	-	188,722,061.41
0-32100300100	Rural Electrification Board	-	-	-	-	-	-	40,910,912.90	-	-	-	-	40,910,912.90
0-23305200100	Min. Of Solid Minerals, Oil & Gas	26,999,000.00	495,000.00	-	-	-	-	9,810,000.00	8,399,000.00	-		-	45,703,000.00
0-32100100100	Edo State Oil Producing Area & Develoment Commission	-	-	-	-	-	-	8,204,610,213.15	-	-	-	-	8,204,610,213.15
0-32100100100	Edo Rapid Response Agency												
0-23400100100	Min. Of Infrastructure	-	5,446,171.33	-	-	-	-	33,390,022,007.11	-	-	-	-	33,395,468,178.44
0-23600100100	Min. Of Tourism Culture And National Orientation	2,950,000.00	-	-	-	-	-	-	1,023,643,062.50	-	-	-	1,026,593,062.50
0-23800100100	Min. Of Budget, Planning & Eco. Dev.	-	-	-	-	-	-	4,079,764,538.72	-	-	-	-	4,079,764,538.72
0-25300100100	Min. of Physical Planning & Urban Dev.	10,225,210,325.22	-	-	-	-	1,797,937,727.33	1,859,240,860.59	1,314,192,765.54	-	-	-	15,196,581,678.68
0-25300100300	Land Use Charge												
0-25305300100	Edo State Dev. & Prop. Authority (EDPA)	9,579,845.34	-	-	-	-	-	-	-	-	-	-	9,579,845.34
0-26000100100	Lands Bureau												
0-26000200100	Edo State Geographical Info. System (Edo GIS)	-	698,239,508.00	-	-	-	-	-	482,095,117.96	-	-	-	1,180,334,625.96
	Total - Economic Sector	28,443,637,721.54	1,167,377,939.21	(2,311,657.80)	259,699,788.84	-	1,798,904,727.33	52,262,366,598.54	7,300,917,628.66	-	-	-	91,230,592,746.32

STATEMENT OF FIXED ASSET BY MDAs FOR THE YEAR ENDED 31ST DECEMBER, 2023 Contd.

	LAW & JUSTICE SECTOR	Building	Plants & Equipments	Motor Vehicles	Office Equipment	IT Equipment	Furniture & Fittings	Roads & Infrastructure	Intangible Assets	Environment, Sewage Dump Site	Specialized Asset	Investment Property	Total
0-31801100100	Judicial Service Commission												-
0-32600100100	Min. Of Justice	8,500,000.00	-	-	-	-	-	-	-	-	-	-	8,500,000.00
0-32600100200	Legal Consultancy												-
0-32605100100	Law Reform Commission (LRC)												-
0-32605100100	Edo State Judiciary (HCJ)	44,302,500.00	-	-	-	-	-	-	-	-	-	-	44,302,500.00
0-32605100200	Office of the State Chief Judge												-
0-32605100300	Election Petition Tribunal												-
0-32605100800	Special Overhead for Judiciary	-	-	-	-	-	-	-	-	-	-	_	-
	Total - Law & Justice Sector	52,802,500.00	-	-	-	-	-	-	-	-	-	-	52,802,500.00
	SOCIAL SECTOR												
0-51300100100	Min. of Youths & Development	-	-	-	-	-	-	-	-	-	962,000.00	-	962,000.00
0-51400100100	Min. of Women Affairs & Social Dev.												
0-51700100100	Ministry of Education	2,080,636,484.03	-	-	22,790,000.00	-	-	-	426,508,800.00	-	-	-	2,529,935,284.03
0-51706500100	State Basic Education Board (SUBEB)	71,464,710.00	-	-	-	-	-	-	4,517,842,539.49	-	-	-	4,589,307,249.49
0-52100100100	Min. of Health (Including SSC)	5,225,343,676.03	5,865,907,972.30	-	-	-	-		3,677,223,311.22	-	-	-	14,768,474,959.55
0-53500100100	Min. of Environment & Public Utilities	-	-	_	-	-	480,000.00	60,000,000.00	210,000,000.00	609,331,090.04	-	-	879,811,090.04
0-55100100100	Ministry for Local Government	-	-	-	498,000.00	-	-	-	_	-	-	-	498,000.00
0-55100100100	Min. of Community & Chieftaincy Affairs												
0-55100400100	Local Govt. Service Commission												
0 - 53905100100	Edo State Sports Commission	362,002,450.00	-	-	-	_	_	-	152,104,000.00	-	_	_	514,106,450.00
	Total - Social Sector	7,845,052,320.06	5,865,907,972.30	-	23,288,000.00	-	480,000.00	60,000,000.00	8,983,678,650.71	609,331,090.04	962,000.00	-	23,283,095,033.11
	GRAND TOTAL	36,366,812,854.90	7,176,016,190.26	3,801,375,882.17	<u>585,891,395.37</u>	=	1,802,298,550.00	56,189,200,734.70	19,040,011,661.23	609,331,090.04	962,000.00		125,466,295,358.67

SUPPLEMENTARY NOTE 15:

PAYABLES ACCRUING FROM CAPITAL AND RECURRENT LIABILITIES AS AT 31ST DECEMBER 2023

	NOTE	N	N
Fixed Asset Expenditure Payable	SPL 15.1	3,703,020,999.62	
Pension Arrears Payable	SPL 15.2	-	
Gratuities Payable	SPL 15.2	24,948,098,507.08	-
Others: Accrued Right	SPL 15.2	-	<u> </u>
Total Payable			28,651,119,507.00
Less:			
Accrued Expenditure B/F			
Change in Payable for the year for cashflow			
Purpose			28,651,119,507.00

SUPPLEMENTARY NOTE 15.1

CAPITAL PAYABLES

MDAS	BUILDING	INFRASTRUCTURE	OFFICE EQUIPMENT	FURNITURE AND FITTINGS	PLANT & MACHINERY	INVESTMENT	MOTOR VEHICLE	SEWAGE/DRAINAGE NETWORK	INVENTORIES	SPECIALIZED ASSETS	INTANGIBLE ASSETS	TOTALS
	N	N	N	N	N	N	-	-	N	-	N	N
DIRECTORATE OF CENTRAL ADMIN							272,245,218.75					272,245,219
EDO GIS		96,624,000.00										96,624,000
EDPA	11,019,470		1,075,000		9,486,775						50,000,000	71,581,245
MIN. OF ENVIRONMENT & SUSTAINABILITY		239,702,720.27									14,347,875.00	254,050,595
GOVERNMENT HOUSE AND PROTOCOL												-
INFORMATION & COMMUNICATION AGENCY			3,528,000									3,528,000
MIN. OF FINANCE												-
MINISTRY OF AGRICULTURE		214,233,515.96	935,000.00									215,168,516
EDO STATE FLOOD EROSION & WATERSHED MGT. AGENCY											9,671,572	9,671,572
MINISTRY OF INDUSTRY, TRADE & INVESTMENT											21,626,250.00	21,626,250
MINISTRY OF PUBLIC SECURITY & SAFETY		-	1,960,000.00									1,960,000
MINISTRY OF EDUCATION	-											-
EDO STATE URBAN WATER CORPORATION		26,939,240										26,939,240

REPORT OF THE AUDITOR-GENERAL OF EDO STATE

MDAS	BUILDING	INFRASTRUCTURE	OFFICE EQUIPMENT	FURNITURE AND FITTINGS	PLANT & MACHINERY	INVESTMENT	MOTOR VEHICLE	SEWAGE/DRAINAGE NETWORK	INVENTORIES	SPECIALIZED ASSETS	INTANGIBLE ASSETS	TOTALS
MINISTRY OF HEALTH							72	NEW OWN		7.002.0	3,625,000	3,625,000
MINISTRY OF INFRASTRUCTURE		1,787,781,664.00									142,121,225	1,929,902,889
MINISTRY OF PHYSICAL PLANNING		1,707,701,004.00									142,121,223	-
PRIMARY HEALTH CARE											10,746,000	10,746,000
EDO STATE SPORTS COMMISSION		154,246,000									10,7 10,000	154,246,000
SUBEB											80,184,713	80,184,713
ELECTRICITY REGULATORY COMMISSION		319,635,030	1,495,000									321,130,030
EDO SKILLS DEVELOPMENT AGENCY										22,997,279		22,997,279
EDO STATE PUBLDING & MAINTENACE AGENCY		178,429,124										178,429,124
EDSIEC												-
HIGH COURT												-
RAPID RESPONSE AGENCY												_
MINISTRY OF YOUTH & SPECIAL DUTIES											3,850,000	3,850,000
RURAL ELECTRICITY BOARD	_	24,515,328.02		=	<u> </u>	=		1	_	<u>-</u>	Ξ	24,515,328
TOTAL	11,019,470	3,042,106,622	8,993,000	-	9,486,775	•	272,245,219	-	-	22,997,279	336,172,634	3,703,021,000

SUPPLEMENT	ARY
LOTE 45 0	

RECURRENT PAYABLES

CRFC (Pension + Gratuities)												TOTALS
Pension Arrears	Pension Bureau	-	-	-	-	-	-	-	-	-	-	-
Gratuity Arrears	Pension Bureau	-	-	-	-	-	-	-	-	-	-	24,948,098,507
Accrued Right	Pension Bureau	-	-	-	-	-	-	-	-	-	-	=
Total	=	Ξ	Ξ	=	=	Ξ	Ξ	1	=	=	Ξ	24,948,098,507
GRAND TOTAL - PAYABLES	11,019,470	3,042,106,622	8,993,000	=	9,486,77 <u>5</u>	=	272,245,219	=	=	22,997,279	336,172,634	28,651,119,507

CLOSING BALANCES OF OTHER LOANS AS AT 31ST DECEMBER 2023

NOTE		Opening Balance as at 1st Jan. 2023	Receipts: Jan - June, 2023	Repayment: Jan - June, 2023	Balance as at 30th June 2023	Receipts: July -Dec., 2023	Repayment: July - Dec., 2023	Adjustment in Opening Balance	Effect Of Change In Exchnage Rate	Current Portion of Long term Borrowing	Balance 31st Decemder, 2023
	INTERNAL LOANS										
IL 5	Bank Debt of N11,939b Restructured	10,416,518,152.49	-	178,773,016.53	10,237,745,135.96	-	64,135,566.16			242,908,582.69	9,930,700,987.11
IL 6	FGN N15.942 Billion Bailout for Salary (EDSG/15 LGCs)	13,105,123,508.94	-	288,718,681.86	12,816,404,827.08	-	298,635,113.86			587,353,795.72	11,930,415,917.50
IL 7	N10 Billion Excess Crude Project Loan	8,286,332,538.75	-	179,339,965.69	8,106,992,573.06	-	215,009,696.70			394,349,662.39	7,497,633,213.97
IL 8	N16.869 Biilion Monthly FSP/Budget Support	17,340,929,296.56	-	78,519,211.71	17,262,410,084.85	-	-			78,519,211.71	17,183,890,873.14
IL9	EDSG Bonds	13,769,060,524.87	15,270,300.42	3,266,666,666.72	10,517,664,158.57	12,780,418,653.07	2,450,000,000.04			5,716,666,666.76	15,131,416,144.84
IL 10	N2b CBN MSME Dev. Fund (MSMEDF)	1,666,666,666.67	-	-	1,666,666,666.67	-	-		-	39,793,903.53	1,626,872,763.14
IL 11	N5 Billion CAC Comm Agric Credit	251,259,810.14	-	251,259,810.31	(0.17)	=	-	ē	-	-	(0.17)
IL 12	N20b First Bank CFF Loans	11,653,696,192.07	4,726,769,781.94	3,599,574,679.27	12,780,891,294.74	2,631,984,343.07	4,871,451,107.01	-		8,471,025,786.28	2,070,398,744.52
IL 13	FGN Bridging Facility	18,043,082,742.84	-	-	18,043,082,742.84	-	-			430,802,816.48	17,612,279,926.36
	Delta State Abura Field Refund	13,399,684,316.04		-	13,399,684,316.04		-	(13,399,684,316.04)		-	-
	1.5m Sterling Bank Facility & Other Loans	=	-	=	Ξ	1,500,000,000.00	1,500,000,000.00	Ξ	=	=	=
		107,932,353,749.37	<u>4,742,040,082.36</u>	7,842,852,032.09	104,831,541,799.64	<u>16,912,402,996.14</u>	<u>9,399,231,483.77</u>	(13,399,684,316.04)		<u>15,961,420,425.6</u>	<u>82,983,608,570.41</u>
		Opening Balance as at 1st Jan. 2023	Receipts: Jan - June, 2023	Repayment: Jan - June, 2023	Balance as at 30th June 2023	Receipts: July -Dec., 2023	Repayment: July - Dec., 2023	Adjustment in Opening Balance	Effect Of Change In Exchnage Rate	Current Portion of Long term Borrowing	Balance 31st Decemder, 2023
	EXTERNAL LOANS									_	
EL 1	N114.1 Billion Other External Loans (DMO)**	117,140,288,610.64	22,662,739,997.09	2,408,411,341.08	137,394,617,266.65		2,247,293,047.98	-	147,665,139,074.30	6,752,527,129.55	276,059,936,163.42
EL 2	External Loans - Donor Agencies	=	=	=	=	=	=	=	=	=	=
	Total External Loan	117,140,288,610.64	22,662,739,997.09	2,408,411,341.08	137,394,617,266.65	-	2,247,293,047.98	-	147,665,139,074.30	6,752,527,129.55	276,059,936,163.42
	GRAND TOTAL	225,072,642,360.01	<u>27,404,780,079.45</u>	10,251,263,373.17	242,226,159,066.29	<u>16,912,402,996.14</u>	<u>11,646,524,531.75</u>	(13,399,684,316.04)	<u>147,665,139,074.30</u>	22,713,947,555.1	<u>359,043,544,733.83</u>

N11.939 BILLION COMM. BANK RESTRUCTURED LOAN

	Principal	Interest	Total	Capital Receipt	Balance
Opening Balance 01/01/2023	1,522,092,471.34	11,065,355,519.94	12,587,447,905.28	11,938,610,580.83	10,416,518,152.4
Opening Balance Adjustment					
January	28,888,135.94	128,454,961.80	157,343,097.74		10,387,630,016.5
February	29,245,145.15	128,097,952.59	157,343,097.74		10,358,384,871.4
March	29,606,566.40	127,736,531.34	157,343,097.74		10,328,778,305.0
April	29,972,454.22	127,370,643.52	157,343,097.74		10,298,805,850.7
May	30,342,863.80	127,000,233.94	157,343,097.74		10,268,462,986.9
June	30,717,851.02	126,625,246.72	157,343,097.74		10,237,745,135.9
July	31,870,847.80	125,472,249.94	157,343,097.74		10,205,874,288.3
August	32,264,718.36	125,078,379.38	157,343,097.74		10,173,609,569.8
September	-	-	-		10,173,609,569.8
October	-	-	-		10,173,609,569.8
November	-	-	-		10,173,609,569.8
December					10,173,609,569.8
For the year	242,908,582.69	1,015,836,199.23	1,258,744,781.92	<u> </u>	
Balance as at	1,765,001,097.03	12,081,191,762.17	13,846,192,730.20	11,938,610,580.83	10,173,609,569.
31/12/2023					

SUPPLEMENTARY NOTE IL 6

N15,942 BILLION CBN (FGN) SALARY BAILOUT LOAN (EDSG & 15 LGCs)

	Principal	Interest	Total	Capital Receipt	Balance
Opening Balance 01/01/2023	2,836,998,032.83	7,863,378,922.88	10,113,086,722.45	15,942,121,541.77	13,105,123,508.94
Prior Year Repayment Adjustment					
January	45,023,073.73	102,507,266.72	147,530,340.45		13,060,100,435.21
February	45,367,222.70	102,163,125.75	147,530,348.45		13,014,733,212.51
March	55,567,186.25	91,963,062.20	147,530,248.45		12,959,166,026.26
April	46,138,748.73	101,391,499.18	147,530,247.91		12,913,027,277.53
May	49,750,742.21	97,779,507.14	147,530,249.35		12,863,276,535.32
June	46,871,708.24	100,658,524.21	147,530,232.45		12,816,404,827.08
July	50,465,483.67	97,064,752.78	147,530,236.45		12,765,939,343.41
August	47,615,741.77	99,904,494.68	147,520,236.45		12,718,323,601.64
September	47,979,708.67	99,550,527.78	147,530,236.45		12,670,343,892.97
October	51,545,934.40	95,984,302.05	147,530,236.45		12,618,797,958.57
November	48,740,466.33	98,789,770.12	147,530,236.45		12,570,057,492.24
December	52,287,779.02	95,242,457.43	147,530,236.45	_	12,517,769,713.22
For the year	587,353,795.72	1,182,999,290.04	1,770,353,085.76		
Balance as at 31/12/2023	3,424,351,828.55	9,046,378,212.92	11,883,439,808.21	15,942,121,541.77	12,517,769,713.22

N10.00 BILLION EXCESS CRUDE (CAPITAL PROJECT) LOAN

	Principal	Interest	Total	Capital Receipt	Balance
Opening Balance 01/01/2023	1,713,667,461.35	4,341,482,043.56	6,055,149,504.91	10,000,000,000.00	8,286,332,538.75
Prior Year Repayment Adjustment					
January	27,940,039.43	64,901,016.54	92,841,055.97		8,258,392,499.32
February	28,153,608.50	64,687,447.47	92,841,055.97		8,230,238,890.82
March	34,608,059.66	58,232,996.31	92,841,055.97		8,195,630,831.16
April	28,633,348.37	64,207,707.60	92,841,055.97		8,166,997,482.79
May	30,916,373.08	61,924,682.89	92,841,055.97		8,136,081,109.71
June	29,088,536.65	63,752,519.32	92,841,055.97		8,106,992,573.06
July	31,360,245.01	61,480,810.96	92,841,055.97		8,075,632,328.05
August	29,550,597.20	63,290,458.77	92,841,055.97		8,046,081,730.85
September	46,623,168.66	63,290,458.77	109,913,627.43		7,999,458,562.19
October	44,734,977.76	60,809,973.26	105,544,951.02		7,954,723,584.43
November	30,248,923.94	62,592,132.03	92,841,055.97		7,924,474,660.49
December	32,491,784.13	60,349,271.84	92,841,055.97		7,891,982,876.36
For the year	394,349,662.39	749,519,475.76	1,143,869,138.15		
Balance as at 31/12/2023	2,108,017,123.74	5,091,001,519.32	7,199,018,643.06	10,000,000,000.00	7,891,982,876.36

SUPPLEMENTARY NOTE IL 8

N17.569 BILLION MONTHLY FSP (BUDGET SUPPORT) LOAN

	DR	DR		CR	
	Principal	Interest	Total	Capital Receipt	Balance
	N	N	N	N	N
Opening Balance	228,070,703.44	3,081,287,791.27	3,309,358,494.71	17,569,000,000.00	17,340,929,296.56
01/01/2023					
lanuari.	12 042 201 67	142.064.916.09	154 000 117 75		17 220 005 004 00
January	12,843,301.67	142,064,816.08	154,908,117.75		17,328,085,994.89
February	12,939,626.44	141,968,491.31	154,908,117.75		17,315,146,368.45
March	13,036,673.63	141,871,444.12	154,908,117.75		17,302,109,694.82
April	13,134,448.69	141,773,669.06	154,908,117.75		17,288,975,246.13
May	13,232,957.05	141,675,160.70	154,908,117.75		17,275,742,289.08
June	13,332,204.23	141,575,913.52	154,908,117.75		17,262,410,084.85
July			-		17,262,410,084.85
August	-	-	-		17,262,410,084.85
September	-	-	-		17,262,410,084.85
October	-	-	-		17,262,410,084.85
November	-	-	-		17,262,410,084.85
December	-	-	_ _		17,262,410,084.85
For the year	<u>78,519,211.71</u>	<u>850,929,494.79</u>	929,448,706.50		_
Balance as at	306,589,915.15	3,932,217,286.06	4,238,807,201.21	17,569,000,000.00	17,262,410,084.85
31/12/2023					



EDSG BONDS

	DR	DR		CR	
	Principal	Interest	Total	Capital Receipt	Balance
	N	N	N	N	N
Opening Balance 01/01/2023	8,983,333,333.48	4,216,666,666.52	13,200,000,000.00	22,752,393,858.35	13,769,060,524.87
January	816,666,666.68	383,333,333.32	1,200,000,000.00	10,898,114.69	12,963,291,972.88
February	408,333,333.34	191,666,666.66	600,000,000.00	4,372,185.73	12,559,330,825.27
March	408,333,333.34	191,666,666.66	600,000,000.00		12,150,997,491.93
April	816,666,666.68	383,333,333.32	1,200,000,000.00		11,334,330,825.25
May	408,333,333.34	191,666,666.66	600,000,000.00		10,925,997,491.91
June	408,333,333.34	191,666,666.66	600,000,000.00		10,517,664,158.57
July	408,333,333.34	191,666,666.66	600,000,000.00		10,109,330,825.23
August	408,333,333.34	191,666,666.66	600,000,000.00	131,102,175.26	9,832,099,667.15
September	408,333,333.34	191,666,666.66	600,000,000.00	245,168,325.89	9,668,934,659.70
October	408,333,333.34	191,666,666.66	600,000,000.00	1,154,802,601.69	10,415,403,928.05
November	408,333,333.34	191,666,666.66	600,000,000.00	110,888,398.00	10,117,958,992.71
December	408,333,333.34	191,666,666.66	600,000,000.00	11,138,457,152.23	20,848,082,811.60
For the year	<u>5,716,666,666.76</u>	2,683,333,333.24	8,400,000,000.00	12,795,688,953.49	
Balance as at 31/12/2023	14,700,000,000.24	6,899,999,999.76	21,600,000,000.00	<u>35,548,082,811.84</u>	20,848,082,811.60

SUPPLEMENTARY NOTE IL 10

N2 BILLION CBN MSME DEVELOPMENT FUND (MSMEDF) TO MWCCE

	DR	DR		CR	
	Principal	Interest	Total	Capital Receipt	Balance
	N	N	N	N	N
Opening Balance 01/01/2023	333,333,333	15,638,558	348,971,892	2,000,000,000.00	1,666,666,666.67
January	-	-	-		1,666,666,666.67
February	-	-	-		1,666,666,666.67
March	-	-	-		1,666,666,666.67
April	-	-	-		1,666,666,666.67
May	-	-	-		1,666,666,666.67
June	-	-	-		1,666,666,666.67
July	-	-	-		1,666,666,666.67
August	-	-	-		1,666,666,666.67
September	-	-	-		1,666,666,666.67
October	-	-	-		1,666,666,666.67
November	-	-	-		1,666,666,666.67
December					1,666,666,666.67
For the year	333,333,333	15,638,558	348,971,892		
Balance as at 31/12/2023	666,666,667	31,277,117	697,943,783	2,000,000,000.00	<u>1,666,666,666.67</u>

N5 BILLION CAC COMM AGRIC CREDIT

	DR	DR		CR	
	Principal	Interest	Total	Capital Receipt	Balance
	N	N	N	N	N
Opening Balance 01/01/2023	5,445,924,985	794,777,174	6,240,702,159	5,697,184,795.00	251,259,810.14
Opening Balance Adjustment					
January	125,151,586	1,920,589	127,072,175		126,108,224.06
February	126,108,224	963,951	127,072,175		- 0.17
March	-	-	-		- 0.17
April	-	-	-		- 0.17
May	-	-	-		- 0.17
June	-	-	-		- 0.17
July	-	-	-		- 0.17
August	-	-	-		- 0.17
September	-	-	-		(0)
October	-	-	-		(0)
November	-	-	-		(0)
December			<u>-</u>		(0)
For the year	251,259,810	2,884,539	254,144,350		
Balance as at 31/12/2023	5,697,184,795	797,661,713	6,494,846,509	5,697,184,795	(0)

SUPPLEMENTARY NOTE IL 12

N20 BILLION FIRST BANK CFF LOANS

	DR	DR		CR	
	Principal	Interest	Total	Capital Receipt	Balance
	N	N	N	N	N
Opening Balance 01/01/2023	5,188,668,287	1,847,378,865	7,036,047,152	18,183,553,667.26	11,653,696,192.07
Adjustment					11,653,696,192.07
January	516,628,793	190,553,530	707,182,323	1,498,019.46	11,138,565,418.35
February	527,998,804	179,183,520	707,182,323		10,610,566,614.72
March	551,199,730	155,982,594	707,182,323	8,925,114.93	10,068,292,000.10
April	601,918,378	171,387,848	773,306,226		9,466,373,622.34
May	662,471,889	171,432,495	833,904,384	200,847,834.06	9,004,749,567.05
June	739,357,086	196,175,818	935,532,904	4,515,498,813.49	12,780,891,294.74
July	764,884,608	198,918,087	963,802,694	63,529,913.66	12,079,536,600.84
August	856,668,201	186,920,050	1,043,588,251	12,806,499.70	11,235,674,899.89
September	845,607,498	228,789,312	1,074,396,810	59,032,859.15	10,449,100,261.13
October	872,860,805	237,106,739	1,109,967,545	-	9,576,239,456.08
November	642,139,826	242,467,678	884,607,504	19,661,260.58	8,953,760,891.00
December	889,290,170	236,226,246	1,125,516,416	2,476,953,809.98	10,541,424,530.80
For the year	8,471,025,786	2,395,143,918	10,866,169,704	7,358,754,125	
Balance as at 31/12/2023	13,659,694,073	4,242,522,783	17,902,216,856	25,542,307,792.27	10,541,424,530.80

FGN BRIDGING FACILITY

	DR	DR		CR	
	Principal	Interest	Total	Capital Receipt	Balance
	N	N	N	N	N
Opening Balance	-	-	-	18,043,082,742.84	18,043,082,742.84
01/01/2023					
January	-	-	-		18,043,082,742.84
February	-	-	-		18,043,082,742.84
March	-	-	-		18,043,082,742.84
April	-	-	-		18,043,082,742.84
May	-	-	-		18,043,082,742.84
June	-	-	-		18,043,082,742.84
July	-	-	-		18,043,082,742.84
August	-	-	-		18,043,082,742.84
September	-	-	-		18,043,082,742.84
October	-	-	-		18,043,082,742.84
November	-	-	-		18,043,082,742.84
December		<u> </u>			18,043,082,742.84
For the year			-	-	
Balance as at	<u> </u>		-	18,043,082,742.84	18,043,082,742.84
31/12/2023					<u></u>

SUPPLEMENTARY NOTE IL 14

DELTA STATE ABURA FIELD REFUND

	DR	DR		CR	
	Principal	Interest	Total	Capital Receipt	Balance
	N	N	N	N	N
Opening Balance 01/01/2023	6,090,765,598.20	-	6,090,765,598.20	19,490,449,914.24	13,399,684,316.04
Prior Year Repayment Adjustment	13,399,684,316.04		13,399,684,316.04		(13,399,684,316.04)
January	ı	-	ı		-
February	-		-		-
March	-	-	-		-
April	-	-	-		-
May	-	-	-		-
June	-	-	-		-
July	-	-	-		-
August	-	-	-		-
September	-	-	-		-
October	-	-	-		-
November	-	-	-		-
December	-				-
For the year	<u>-</u>				
Balance as at 31/12/2023	19,490,449,914.24		19,490,449,914.24	19,490,449,914.24	

1.5 BILLION STERLING BANK FACILITY

	DR	DR		CR	
	Principal	Interest	Total	Capital Receipt	Balance
	N	N	N	N	N
Opening Balance 01/01/2023		-			
Prior Year Repayment Adjustment			-		-
January	-	-	-		-
February	-	-	-		-
March	-	-	-		-
April	-	-	-		-
May	-	-	-		-
June	-	-	-		-
July	-	-	-	1,500,000,000.00	1,500,000,000.00
August	290,165,273.45	25,000,000.00	315,165,273.45		1,209,834,726.55
September	295,001,361.34	20,163,912.11	315,165,273.45		914,833,365.21
October	299,918,050.70	15,247,222.75	315,165,273.45		614,915,314.51
November	304,916,684.88	10,248,588.57	315,165,273.45		309,998,629.63
December	309,998,629.63	5,166,643.82	315,165,273.45		-
For the year	1,500,000,000.00	75,826,367.25	1,575,826,367.25	1,500,000,000.00	
Balance as at 31/12/2023	1,500,000,000.00	75,826,367.25	1,575,826,367.25	1,500,000,000.00	

SUPPLEMENTARY NOTE EL 1 N106.5 BILLION OTHER EXTERNAL LOAN (DMO) BALANCES AS AT 31ST DECEMBER 2023

	Data storal	Inda na st	Do solist	D-1
	Principal	Interest	Receipt	Balance
	N	N	N	N
Opening Balance 01/01/2023	111,957,283,248.05	-	5,183,005,362.59	117,140,288,610.64
Opening Balance Adjustment			-	
	111,957,283,248.05	-	5,183,005,362.59	117,140,288,610.64
Receipt During the Year	22,662,739,997.09			22,662,739,997.09
Effect of Change in Exchange Rate	147,665,139,074.30	-		147,665,139,074.30
Restateted Opening Balance	394,242,445,567.49	-	10,366,010,725.18	287,468,167,682.03
January - June 2023	2,408,411,341.08	-		2,408,411,341.08
July - December 2023	2,247,293,047.98	-		2,247,293,047.98
For the year	4,655,704,389.06	-		4,655,704,389.06
BALANCE AS AT 31ST DECEMBER 2023	389,586,741,178.43	<u>-</u>	10,366,010,725.18	282,812,463,292.97

	EXTERNAL LOANS - DONOR AGENCIES				
1-Dec	NG_CARES		NG CARES PROJECT	1,979,366,842.43	
30-Nov	IDA (EDO BE	ST)	IDA (EDO BEST)	19,883,373,154.66	
12-Dec	FOREIGN LO	AN FROM IFAD (WB)	IFAD (MIN. OF AGRIC)	800,000,000.00	
				22,662,739,997.09	

EFFECT OF RETROSPECTIVE RESTATEMENT (RESERVE)

	2023	2022
	N	N
Derecognition of Delta State oil Field Indebtedness	13,399,684,316	(19,490,449,914)
Opening Balance Adjustment in DMO Figures	-	20,380,004,346.64
Recognition of Special administrative advance	52,121,431	(803,877,411)
Recognition of Financial Assets Investment	(54,782,012)	884,794,000.74
Adjustment in Accrued Expenses	150,923.86	819,010,822.47
	13,397,174,658.52	<u>1,789,481,844.94</u>

EFFECT OF RETROSPECTIVE RESTATEMENT (Accumulated Surplus)

Adjustment in Balances Held by MDAs	(103,920,614)	(94,044,273)
Account writeten off		(431,779,594)
Opening Balance Adjustment	(81,461,761)	(697,184,795)
Recognition of Repayment of Delta state Abura Oil field Indebtedness		
expensed in 2021		1,218,153,120
Adjustment in Other Prior Year Receipts	204,762,423.98	1,067,772,569.53
	19,380,049.17	1,062,917,026.89

SUPPLEMENTARY NOTE 18

OTHER OPERATING ACTIVITIES FOR CASHFLOW PURPOSE

Changes in		
Receivables	(7,383,417,795.21)	(5,794,702,613.39)
Prepayment	-	2,599,691,406.89
Accrued Expenses	147,771,567.88	(3,062,360,881.78)
Loan Granted	-	0.00
Reserve & Surplus	16,870,391.83	<u>16,739,670,865.61</u>
	(7,218,775,835.50)	10,482,298,777.33

SFTAS GRANTS RECEIPTS AND EXPENDITURE

Edo State participated in the World Bank assisted States Fiscal Transparency, Accountability and Sustainability Program for Results (SFTAS PforR) having met the Eligibility Criteria for 2018, 2019,2020 and 2021. The amount of Grant earned is determined by Disbursment Linked Results achieved by the State as defined in Subsidiary Grant Agreement dated xx-xx-xxxx. The achievement of performance by the State is verified by an Independent Verification Agent. The Program Expenditure Framework for SFTAS Program comprises expenditures incurred in the following budget lines:

Department of Finance

Department of Budget and Economic Planning

State Board of Internal Revenue

Office of the Accountant-General

Total

2023		2022			2021			2020			
Personnel	Overheads	Total	Personnel	Overheads	Total	Personnel	Overheads	Total	Personnel	Overheads	Total
									51,433,839.70	426,262,801.05	477,696,640.75
206,043,824.09	457,496,549.68	663,540,373.77	36,916,818.69	339,221,778.91	376,138,597.60	59,329,370.25	253,454,287.43	312,783,657.68	31,433,833.70	420,202,801.03	477,030,040.73
									107,745,682.38	25,283,150.00	133,028,832.38
	3,299,000.00	3,299,000.00	137,034,652.42	27,514,750.00	164,549,402.42	107,108,130.22	39,474,650.00	146,582,780.22			
									784,087,866.15	596,460,614.12	1,380,548,480.27
946,647,039.34	1,916,954,026.07	2,863,601,065.41	895,568,518.17	1,201,793,523.39	2,097,362,041.56	897,041,589.97	2,013,733,023.21	2,910,774,613.18			
									55,621,268.37	464,887,818.06	520,509,086.43
111,434,685.34	2,001,672,394.98	2,113,107,080.32	87,400,288.79	1,697,701,251.10	1,785,101,539.89	65,719,866.43	996,560,284.90	1,062,280,151.33			
	4,379,421,970.73	5,643,547,519.50							998,888,656.60	1,512,894,383.23	2,511,783,039.83
1.264.125.548.77			1,156,920,278.07	3,266,231,303.40	4,423,151,581.47	1,129,198,956.87	3,303,222,245.54	4,432,421,202.41			

The State was found eligible to participate in the Program for 2018, 2019, 2020 and 2021 for verification and disbursements occurred during the year.

Verification and disbursement for additional financing in 2021 is to occur in 2022 and 2023. The disbursements below were received as grants from the Federal Government in the State's (Consolidated Revenue Fund) and are reflected in the activity and balances under Note 24.1 for cash and bank balances).

S/No	Details	2023	2022	2021	2020	2019
1	Amount earned for 2018 performance				\$6.00M	-
2	Amount earned for 2019 performance			-	\$7.90M	-
3	Amount earned for 2020 Covid-19 Response Performance			\$10.00M		
4	Amount earned for 2020 Additional Financing	\$7M				
5	Amount earned for 2021 Performance		<u>\$10M</u>	Ī	_	ı
	Total	<u>\$7M</u>	\$10.00M	\$10.00M	\$13.90M	-1



SUPPLEMENTARY NOTE 19B

Edobest Program-for-Result (PforR) Disclosure note for receipts and Expenditure

Edo State is participating in the World Bank assisted Edo Basic Education Sector and Skills Transformation (EDOBEST) program-for Results (PforR) having met the eligibility criteria for 2019/2020, 2021, 2022 and for year 0 and year 1 respectively.

The amount of loan received is determined by disbursement linked results achieved by the state as defined in the financing agreement between the Federal Republic of Nigeria and the International Development Association (IDA) dated December 29th, 2020.

The achievement of performance by the state is verified by an independent verification agent. The program expenditure framework for Edobest program comprises expenditure incurred in the following budget lines below.

	2023				2022			2021			2020			2019		
	PERSONNEL	OVERHEAD	CAPITAL	PERSONNEL	OVERHEAD	CAPITAL	PERSONNEL	OVERHEAD	CAPITAL	PERSONNEL	OVERHEAD	CAPITAL	PERSONNEL	OVERHEAD	CAPITAL	TOTAL
MINISTRY OF EDUCTION	9,047,401,930.34	707,321,029.25	2,129,935,284.03	217,044,261.00	57,216,800.00	650,277,510.00	195,619,085.00	34,203,650.00	124,959,232.41	169,237,130.09	115,577,514.00	884,903,200.24	132,868,855.56	157,071,245.35	13,905,759,952.14	16,644,738,435.79
SUBEB	2,638,408,280.07	54,725,000.00	7,089,307,249.49	2,797,300,639.75	44,804,383.73	4,052,948,365.80	2,365,559,462.90	18,195,659.50	6,754,723,523.16	2,483,952,950.71	20,071,907.36	491,929,313.65	2,373,212,306.79	18,242,184.20	4,052,948,365.80	25,473,889,063.35
EDO SKILLS DEVELOPMENT AGENCY	145,308,293.19	289,284,640.00	1,554,820,571.31	1	51,746,000.00	831,816,962.94	1	53,060,014.40	-	-	21,584,719.00	•	1	86,679,484.00	-	1,044,887,180.34
				-	-	-	-	-	=	=	-	-	-	-	1	-
TOTAL	11,831,118,503.60	1,051,330,669.25	10,774,063,104.83	3,014,344,900.75	153,767,183.73	5,535,042,838.74	2,561,178,547.90	105,459,323.90	6,879,682,755.57	2,653,190,080.80	157,234,140.36	1,376,832,513.89	2,506,081,162.35	261,992,913.55	17,958,708,317.94	43,163,514,679.48

The disbursements below were received as loans from the world bank in the states' (CAPITAL DEVELOPMENT FUND) and are reflected in the activity and balances under note 24.1 (Cash and Bank balances)



		2023	2023	2022	2022
DLI	Details	\$	N	\$	N
1	Amount earned for Primary				
	Schools Implementing Edobest	2,393,955.20	1,874,466,921.60	7,900,584.44	3,262,941,373.72
2	Amount earned for JSS				
	Implementing Edobest	8,915,089.16	6,980,514,812.28	3,846,951.44	1,588,790,944.72
3	Amount earned for Dev &				
	Implementation of Edobest home	1,436,373.12	1,124,680,152.96	6,011,555.48	2,482,772,413.24
	Program				
4	Amount earned for Dev &				
	Implementation of BEMIS	1,915,164.16	1,499,573,537.28	2,833,543.44	1,170,253,440.72
5	Amount earned for Dev &				
	Implementation of a Learning	1,436,373.12	1,124,680,152.96	944,514.48	390,084,480.24
	Assessment Strategy & Systems				
6	Amount earned for Quality		3,748,933,843.20		
	Assurance & Accreditation of Pre-	4,787,910.40		2,395,732.96	989,437,712.48
	Service Programs				
7	Amount earned for the				
	Establishment of Governance	3,830,328.32	2,999,147,074.56	4,722,572.40	1,950,422,401.20
	Structure to Provide Strategic				
	Policy etc				
8	Delivery of Digital Skills	-	-	-	-
	Tatal Association and C. R				
	Total Amount earned & Received	24 745 402 40	10 251 006 404 04		
	in 2023	24,715,193.48	19,351,996,494.84		
	Total	24 715 102 40	10 251 006 404 04	20 655 454 64	11 024 702 766 22
		24,715,193.48	19,351,996,494.84	28,655,454.64	11,834,702,766.32



MINISTRIES AND PARASTATALS (PERSONNEL COST)

2022	YEAR ENDED DECEMBER 2023							
ACTUAL	Ministry/Department/Parastatal		Actual	2023 Budget	Excess	Savings		
			N	N	N	N		
99,908,411.59	Ministry of Communication & Orientation	мосо	72,732,126	106,235,702.39		33,503,576.03		
134,394,582.21	Edo Broadcasting Service (EBS)	EBS	143,708,809	149,930,200.82		6,221,391.47		
	Edo Communication Office	ECO	31,830,097	-				
144,944,563.11	Bendel Newspapers Limited	BNC	156,789,717	163,706,057.00		6,916,339.64		
<u>379,247,556.91</u>	Total		405,060,750.21	419,871,960.21		46,641,307.14		
431,118,905.30	Ministry of Agric. & Natural Resources	MANR	457,885,684	469,210,888.67		11,325,204.95		
27,216,530.00	College of Agriculture Iguoriakhi	CAI	117,104,702	31,413,649.09	85,691,052.94	-		
	College of Agriculture Agenebode	CAA						
	College of Agriculture Uromi	CAU						
24,000,000.00	Edo State Agric. Development Program	ADP	22,000,000	25,400,000.00	-	3,400,000.00		
	Edo State Committee on Community Farms	CCF						
-	Tree Crop Unit	TCU						
482,335,435.30	Total		<u>596,990,385.75</u>	<u>526,024,537.76</u>	<u>85,691,052.94</u>	14,725,204.95		
599,991,775.53	Edo State Transport Managment Agency	EDTSMA	689,206,966	703,316,453.75	-	14,109,487.90		
599,991,775.53	Total		689,206,965.85	703,316,453.75	= =	14,109,487.90		
67,915,480.21	Ministry of Water Resources	MEWR	47,749,742	48,763,323.57	-	1,013,581.27		
304,595,451.09	Edo State Urban Water Board	SUWB	324,784,951	336,671,566.04	-	11,886,615.20		
<u>-</u>	EDO STATE SMALL TOWN RURAL WATER SUPPLY & SANITATION AGENCY	STRUWASSA	-	31,994,743.65	_	31,994,743.65		
<u>372,510,931.30</u>	Total		372,534,693.14	417,429,633.26	<u>-</u>	44,894,940.12		
80,339,819.82	Mins. Of Arts & Culture	MACT	119,103,665	122,209,464.05	-	3,105,799.14		
22,002,089.21	Edo State Council for Arts & Culture	ESAC	0					
=	Tourism Board	ТВ	<u>-</u>					
102,341,909.03	Total		119,103,664.91	122,209,464.05	=	<u>3,105,799.14</u>		

REPORT OF THE AUDITOR~GENERAL OF EDO STATE

MINISTRIES AND PARASTATALS (PERSONNEL COST) Contd.

			Actual	2023 Budget	Excess	Savings
92,123,432.82	Ministry of Physical Planning & Urban Dev.	MPPUD	113,022,746	116,921,538.27	-	3,898,792.11
142,266,852.08	Edo GIS	Edo GIS	161,288,834	162,203,869.16	-	915,034.99
17,367,955.37	Edo Public Building & Maintenance Agency		110,749,452	113,578,187.20	-	2,828,735.25
19,603,827.97	Edo State Dev. & Property Agency	EDPA	33,317,477	33,681,350.28	<u>-</u>	363,873.43
271,362,068.24	Total		418,378,509.13	<u>426,384,944.91</u>	=	<u>8,006,435.78</u>
62,719,915.55	Ministry Of Youth Development	MOYS	69,317,860	82,213,208.45	-	12,895,348.55
790,842,567.65	Edo State Sports Commission	ESC	1,011,313,489	1,200,000,000.00	-	188,686,511.19
36,751,791.92	Edo State Fire Service	EFS	46,259,473	48,955,446.08	-	2,695,972.61
126,113,502.10	Bendel Insurance		250,273,158		250,273,157.62	-
82,296,878.47	Edo Queens		99,379,572	-	99,379,571.94	-
. 1	Football Academy	FA	Ц	Ξ.	-	-
<u>1,098,724,655.69</u>	Total		1,476,543,551.74	<u>1,331,168,654.53</u>	<u>349,652,729.56</u>	<u>204,277,832.35</u>
73,215,076.59	Ministry Of Social development and Gender Issues	WASD	94,559,361	98,825,940.95	-	4,266,579.84
	Christian Pilgrim Welfare Board	CPWB		-	-	-
	Muslim Pilgrim Welfare Board	MPWB		-	-	-
	State Emegency Management Agency	SEMA		-	-	-
	Skill Acquisition Centre/Treated/Cured Lunatics	SAC		-	-	-
	Remand Homes	RH		-	-	-
	Rehabilitation of Destitutes	ROD		-	-	-
	Orphans and Vulnerable Children	ovc		-	-	-
	Child Right Law(Committee on Implementation)	CRLC		-	-	-
	Project Cherilove	PC		-	-	-
14,400,000.00	Committee on Human Trafficking	СОНТ	8,328,040	-	8,328,040.21	-
	Celebration/Act of United Nations Res.	COUN		-	-	-
<u> </u>	Women Fund for Economic Empowerment/Pub	WFEE	<u>-</u>	<u>-</u>	<u>-</u>	<u> </u>
<u>87,615,076.59</u>	Total		102,887,401.32	<u>98,825,940.95</u>	<u>8,328,040.21</u>	<u>4,266,579.84</u>
			Actual	2022 Budget	Fyeese	Cardena
217,044,260.61	Ministry of Education	MOE	Actual 238,714,353	2023 Budget 248,705,226.43	Excess	Savings 9,990,873.50
217,044,200.01	Agency for Adults and Non-formal Education	AANE	230,/14,353	240,703,220.43	-	2,250,073.50
600,000,000.00	Ambrose Alli University, Ekpoma	AANE	600,000,000	600,000,000.00	-	
300,000,000.00	Edo University Iyamho	EUI	300,000,000	300,000,000.00	-	<u>-</u>
300,000,000.00	College of Education, Ekiadolor	CEE	300,000,000	300,000,000.00	-	-
1,675,884.58	Michael Imoudu Inst. Of Physical Edu., Afuze	MIPE	0		-	-
1,075,884.58	iviichaei imoudu inst. Of Physical Edu., Afuze	IVIIPE	0		-	



REPORT OF THE AUDITOR~GENERAL OF EDO STATE

MINISTRIES AND PARASTATALS (PERSONNEL COST) Contd.

	·		Actual	2023 Budget	Excess	Savings
-	Institute of Continuing Education	ICE	-			-
7,199,000,597.26	Post Primary Education Board	PPEB	6,998,279,978	7,358,723,643.08	-	360,443,664.73
-	Ethiope Publishing Corp. Benin City	EPC	-	-	-	-
13,308,103.53	State Library Board	SLB	13,629,489	14,716,953.01	-	1,087,464.17
279,048,375.84	Edo State Polytechnic, Usen	ITM	279,048,376	295,326,197.76	-	16,277,821.92
254,957,027.52	College of Education, Igueben	CEI	254,957,028	269,829,510.63	-	14,872,483.11
365,302,584.44	Board for Technical Education Benin City	BTE	362,772,707	380,784,383.21	-	18,011,676.35
	State Universal Education Board	SUBEB		-	-	-
	Tayo Akpata University of Education	TAUE			-	-
	EDO SUPPORTING TEACHERS TO ACHIEVE RESULT (EDO STAR) PROJECT	EDOSTAR		1,578,657,188.55		
256,417,240.56	State Universal Basic Education Board	SUBEB	324,061,735	346,033,239.89	=	21,971,504.60
<u>9,486,754,074.34</u>	Total		9,371,463,665.63	<u>11,392,776,342.56</u>	<u>-</u>	442,655,488.38
499,882,170.44	Ministry of Health	МОН	495,021,684	515,869,102.12	-	20,847,418.17
5,472,504,068.24	Hospital Management Board	НМВ	5,990,641,412	5,769,298,975.48	221,342,436.67	
186,054,474.26	Edo State College of Nursing Sciences	CLS	208,447,005.40	225,283,366.90		16,836,361.50
-	Ossiomo Leposarium	OL	-	22,860,000.00	-	22,860,000.00
102,605,186.59	EDO STATE HEALTH INSURANCE COMMISSION	HIC	161,749,112	159,694,037.36	2,055,074.44	
1,938,278,730.92	EDO STATE PRIMARY HEALTH CARE AGENCY	PHC	1,645,232,421	4,964,912,955.67	=	3,319,680,535.07
<u>8,199,324,630.45</u>	Total		<u>8,501,091,633.90</u>	<u>11,657,918,437.53</u>	223,397,511.11	<u>3,380,224,314.74</u>
	Edo Public Procurement Agency	EDPPA				
48,352,650.39	Edo Public Procurement Agency	EDPPA	51,510,531	50,212,386.18	1,298,144.64	-
48,352,650.39	Total		51,510,530.82	50,212,386.18	1,298,144.64	
227,691,655.72	Ministry of Environment and Public Utilities	ME&S	253,081,777	240,012,315.93	13,069,461.44	
21,374,937.49	Edo State Environmrnt & Waste Mgt Board	EWMB	26,414,116	43,394,918.43	-	16,980,802.71
	Edo State Signage Agency	EDSA		-	-	-
	Edo State Forestry Commission	EDFC		-	-	
	Edo State Environmental Protection Agency	EDSPA		-	-	-
5,976,817.55	Edo State Flood, Erosion & Watershed Mgt Agency (FEWMA)	FEWMA	39,460,166.18	41,689,572.47	<u> </u>	2,229,406.29
<u>255,043,410.76</u>	Total		318,956,059.27	325,096,806.83	<u>13,069,461.44</u>	19,210,209.00
21,383,604,174.53	GRAND TOTAL		22,423,727,811.67	27,471,235,562.52	681,436,939.90	4,182,117,599.34

SUPPLEMENTARY NOTE 21



REPORT OF THE AUDITOR~GENERAL OF EDO STATI

MINISTRIES AND PARASTATALS (OVERHEAD COST)

2022		YEAR ENDED DECEMBER 2023								
ACTUAL	Ministry/Department/Parastatal	Actual		Budget	Excess	Savings				
			N	N	N	N				
77,347,900.00	Ministry of Communication & Orientation	мосо	43,094,200.00	85,000,000.00	-	41,905,800.00				
22,354,849.97	Edo Broadcasting Service (EBS)	EBS	86,873,637.81	-	86,873,637.81	-				
	Edo Communication Office	ECO		20,000,000.00						
11	Bendel Newspapers Limited	BNC		=	=	=				
99,702,749.97	Total		129,967,837.81	105,000,000.00	86,873,637.81	41,905,800.00				
35,745,135.00	Ministry of Agric. & Natural Resources	MANR	47,615,560.00	100,000,000.00	-	52,384,440.00				
4,917,003.00	College of Agriculture Iguoriakhi	CAI	47,381,980.00	100,000,000.00	-	52,618,020.00				
393,000.00	College of Agriculture Agenebode	CAA		-	-	-				
-	Edo State Agric. Development Program	ADP	-	-	-	-				
-	Edo State Committee on Communual Farms	CCF	-	-	-	-				
	RURAL ACCESS AGRICULTURAL MOBILITY PROJECT (RAAMP)	RAAMP		50,000,000.00						
-	Tree Crop Unit	TCU	<u>-</u>	<u>=</u>	<u> </u>	=				
41,055,138.00	Total		94,997,540.00	250,000,000.00	<u> </u>	<u>105,002,460.00</u>				
	Edo State Transport Authority			30,000,000.00						
<u>79,618,712.00</u>	Edo State Transport Managment Agency	EDTSMA	<u>85,812,557.23</u>	<u>62,686,600.00</u>	23,125,957.23	-				
<u>79,618,712.00</u>	Total		<u>85,812,557.23</u>	92,686,600.00	23,125,957.23	=				
51,189,600.00	Ministry of Energy & Water Resources	MEWR	39,508,200.00	80,000,000.00	-	40,491,800.00				
2,180,500.00	Edo State Urban Water Board	SUWB	-		-	-, -,				
18,716,500.00	Edo State Urban Water Cooperation		19,488,800.00	40,000,000.00	-	20,511,200.00				
-	Edo State Electricitification Agency		-	15,000,000.00	-	15,000,000.00				
-	Edo State Small Town Rural Water Supply & Sanitation Agency			40,000,000.00						
-	Edo State Electricity Regulation Commission		-	1,855,000,000.00	-	1,855,000,000.00				
72,086,600.00	Total		58,997,000.00	2,030,000,000.00	Ξ.	1,931,003,000.00				
20,667,500.00	Ministry of Arts, Culture and Tourism	MACT	31,797,100.00	30,000,000.00	1,797,100.00					
6,179,150.00	Edo State Arts Council	ESAC	-		-,:::,=:::30	-				
2,2:2,223.00	Edo State Tourism Agency	ТВ		400,000,000.00	-	400,000,000.00				
	Edo State Diaspora Agency	_	-	30,000,000.00		,,				
26,846,650.00	Total	1	31,797,100.00	460,000,000.00	1,797,100.00	400,000,000.00				

MINISTRIES AND PARASTATALS (OVERHEAD COST) Contd.





REPORT OF THE AUDITOR-GENERAL OF EDO STATE

<u>-</u>			Actual	2023 Budget	Excess	Savings
149,991,924.33	Ministry of Physical Planning & Urban Dev.	MPPUD	384,906,455.73	131,300,000.00	253,606,455.73	
338,348,314.80	Edo State Public Building and Maintenance Agency		45,346,370.52	737,435,506.45	-	692,089,135.93
16,662,119.53	Edo State Dev. & Property Agency	EDPA	18,556,631.25	18,213,946.88	342,684.37	
85069839.36	Edo GIS		109,144,573.73	110,000,000.00	_	855,426.2
<u>590,072,198.02</u>	Total	_	557,954,031.23	996,949,453.33	<u>253,949,140.10</u>	692,944,562.20
36,221,340.00	Ministry of Youths and Sports	MOYS	41,415,800.00	45,347,950.00	_	3,932,150.00
412,413,400.00	Edo State Sports Commission	EDAC	1,041,071,445.96	1,176,436,868.94	_	135,365,422.98
5,469,500.00	Edo State Sports Commission Edo State Fire Service	EFS	4,353,500.00	7,812,500.00		3,459,000.00
4,777,000.00	State Emergency Management Agency	SEMA	5,754,375.00	4,125,.00	_	9,879,375.00
5,706,500.00	Christian Pilgrims Welfare Board	CPWB	3,207,500.00	3,805,000.00	-	597,500.0
6,555,000.00	Muslim Pilgrims Welfare Board	MPWB	18,737,000.00	22,000,000.00	-	3,263,000.0
471.142.740.00	Total		1.103.030.870.96	1.259.527.318.94	-	156.496.447.9
36,012,100.00	Ministry of WA and Social Development	WASD	24,196,500.00	44,514,750.00	-	20,318,250.00
	Skill Acquisition Centre	SAC			-	
6,600,000.00	Correctional/Remand Homes	CRH	6,700,000.00		6,700,000.00	
12,000,000.00	Rehabilitation of Destitutes	ROD	11,000,000.00		11,000,000.00	
3,800,000.00	Orphans and Vulnerable Children	ovc	3,998,000.00		3,998,000.00	
-	Child Right Law(Committee on Implementation)	CRLC	-		-	
10,000,000.00	Project Cherilove	PC	12,000,000.00		12,000,000.00	
2,414,500.00	Edo State Taskforce Against Human Trafficking	СОНТ	440,000.00	8,657,319.93	-	8,217,319.9
-	Celebration/Act of United Nations Res.	COUN	-		-	
-	Nigeria for Women Project	N4W	-		-	
-	Gender based Violence AdministrationDepartment	GBVAD	-	50,000,000.00	-	50,000,000.0
<u>=</u>	Women Fund for Economic Empowerment/Pub	WFEE	<u> </u>	_	<u>-</u>	
70,826,600.00	Total		58.334.500.00	103.172.069.93	33.698.000.00	78.535.569.9

MINISTRIES AND PARASTATALS (OVERHEAD COST) Contd.

57,216,800.00	Ministry of Education	MOE	674,228,899.25	710,000,000.00	-	35,771,100.75
-	Agency for Adults and Non-formal Education	AANE	-	-	-	-
3,894,924,382.28	Ambrose Alli University, Ekpoma	AAU	4,211,198,570.02	-	4,211,198,570.02	-
2,128,076,475.46	Edo University Iyamho	EUI	2,267,331,134.10	-	2,267,331,134.10	-
-	College of Education, Ekiadolor	CEE	-	-	-	-
-	Michael Imoudu Inst. Of Physical Edu., Afuze	MIPE	-	-	-	-
-	Institute of Continuing Education	ICE	-	-	-	-
19,872,100.00	Post Primary Education Board	PPEB	15,715,700.00	16,875,000.00	-	1,159,300.00
-	Ethiope Publishing Corp. Benin City	EPC	-		-	-
3,765,000.00	State Library Board	SLB	3,238,000.00	3,732,000.00	-	494,000.00





REPORT OF THE AUDITOR-GENERAL OF EDO STATE

			Actual	2023 Budget	Excess	Savings
181,347,550.00	Edo State Polytechnic, Usen	ITM	268,365,850.00	-	268,365,850.00	-
35,497,400.00	College of Education, Igueben	CEI	8,698,950.00	6,106,875.00	2,592,075.00	-
12,084,000.00	Board for Technical Education Benin City	BTE	14,138,430.00	14,219,895.00	-	81,465.00
-	Edo Basic Education Sector Transformation (Edo Best)	Edo Best	-		-	-
-	State Secondary Education Board	sseb	-	30,000,000.00	-	30,000,000.00
	Innovation Development and Effectiveness in the Acquisition of Skills Project			10,000,000.00		
44,804,383.73	State Universal Basic Education Board	SUBEB	54,725,000.00	49,087,500.00	5,637,500.00	<u>-</u>
6,377,588,091.47	Total		7,517,640,533.37	<u>840,021,270.00</u>	6,755,125,129.12	67,505,865.75
718,012,724.45	Ministry of Health	МОН	759,041,612.56	920,000,000.00	-	160,958,387.44
165,366,039.96	Hospital Management Board	нмв	312,973,236.63	400,000,000.00	-	87,026,763.37
-	Traditional Medicine Board	TMB	-	3,000,000.00	-	3,000,000.00
-	Ossioma Leposarium	OL	-	10,000,000.00	-	10,000,000.00
-	Edo State College of Nursing		-	50,000,000.00	-	50,000,000.00
29,289,100.00	Edo State Primary Health Care Agency	PHCA	91,227,229.17	296,800,000.00	-	205,572,770.83
45,344,899.35	Edo State Health Insurance Commission		2,978,000.00	100,000,000.00	-	97,022,000.00
6,175,122.00	Medical Assistance	MA	-		-	-
964,187,885.76	Total		1,166,220,078.36	1,779,800,000.00	=	613,579,921.64
	Edo Public Procurement Agency	EDPPA				
69,420,459.82	Edo Public Procurement Agency	EDPPA	75,487,914.92	71,610,838.34	3,877,076.58	-
69,420,459.82	Total		75,487,914.92	71,610,838.34	3,877,076.58	<u>-</u>
276,133,159.02	Ministry of Environment and Public Utilities	ME&S	557,692,688.60	566,797,145.00	-	9,104,456.40
13,657,600.00	Edo State Environmrnt & Waste Mgt Board	EWMB	6,668,552.66	26,403,000.00	-	19,734,447.34
9,455,520.00	Beautification of Towns/Cities/Water Fountain	BTC	-		-	-
ī	Edo State Environmental Protection Agency	EPA	-	10,000,000.00	-	10,000,000.00
	Market Sanitation	MS			-	-
200,000.00	Edo State Erosion and Watershed Management Agency		12,567,799.13	13,569,225.00	-	1,001,425.87
	Environmental Health Hazard				-	-
10,750,500.00	Edo State Forestry Commission	FS	19,592,080.00	20,769,120.00	-	1,177,040.00
	Environmental Education	EE			-	-
	Edo State Signage Agency	SA		-	-	-
	Maintenance of Laboratory	ML			-	-
<u>985,000.00</u>	Edo State Parks and Gardens Agency	PGA	-	-	-	-
	Provision of Monthly Subvention	PMS			-	-
<u>311,181,779.02</u>	Total		596,521,120.39	<u>637,538,490.00</u>	-	<u>41,017,369.61</u>
9,173,729,604.06	GRAND TOTAL		11,476,761,084.27	8,626,306,040.54	7,158,446,040.84	4,127,990,997.11



REPORT OF THE AUDITOR-GENERAL OF EDO STATE

SUPPLEMENTARY NOTE 22

TRIAL BALANCE FOR THE YEAR ENDED 31ST DECEMBER, 2023

	PAYMENTS (NET)			RECEIPTS (NET)	
	DR	N		CR	N
Α	RECURRENT EXPENDITURE		Α.	REVENUE	
1	PERSONNEL COST			Statutory Allocation	26,177,207,545.73
	Administrative sector	9,549,783,925.64		13% Mineral Derivation	23,257,457,142.48
	Economic Sector	4,401,416,032.64		Exchange Rate Gain	16,501,184,551.71
	Law & Justice Sector	2,964,738,941.68		Excess Crude	8,171,610,482.01
	Social Sector	19,879,305,142.94		VAT	39,005,807,206.59
				Excess Bank Charges	95,438,201.18
				Other FAAC Funds	41,229,704,525.81
				FSP Budget Support Facility	774,540,588.75
				Health Intervention	717,177,027.15
				FAAC Special Allocation	-
				Non oil Revenue	1,824,620,478.28
	TOTAL - PERSONNEL COST	36,795,244,042.90		Sub - Total	157,754,747,749.69
				Tax Revenue	41,636,968,679.20
2	OVERHEAD COST			Non-tax Revenue	17,536,617,604.30
	Administrative sector	25,435,620,669.80		investment Income	557,365,884.12
	Economic Sector	10,451,957,596.04		Interest Earned	15,510,621.89
	Law & Justice Sector	2,055,528,536.05		Other Revenue	39,441,440.96
	Social Sector	10,736,041,503.29			
	TOTAL - OVERHEAD COST	48,679,148,305.18		Sub-Total	59,785,904,230.47
3	OTHERS:				
	CRFC	53,235,433,926.09			
	TOTAL - OTHERS	53,235,433,926.09			
	TOTAL FOR A	138,709,826,274.17		TOTAL for (A)	217,540,651,980.16
В	CAPITAL EXPENDITURE		В	CAPITAL RECEIPTS	
	FA- Land & Buildings	31,101,171,593.25		Opening Balance	-
	Depr - Land & Building	5,160,036,261.65		Transfer from con. Rev. Fund	-
				Internal Loans	24 654 442 070 50
	Ivestment Asset-Building			Internal Loans	21,654,443,078.50
	Ivestment Asset-Building Depr Investment Assets			External Loans	22,662,739,997.09
	Depr Investment Assets FA - Plants & Equipment	5,845,653,825.90			
	Depr Investment Assets	5,845,653,825.90 1,330,362,364.36		External Loans Domestic Grants Foreign Grants	22,662,739,997.09
	Depr Investment Assets FA - Plants & Equipment	, , ,		External Loans Domestic Grants	22,662,739,997.09 6,279,223,073.15
	Depr Investment Assets FA - Plants & Equipment Depr - Plants & Equipments Specialized Asset Depr - Specialized Asset	1,330,362,364.36		External Loans Domestic Grants Foreign Grants	22,662,739,997.09 6,279,223,073.15 36,861,500.00
	Depr Investment Assets FA - Plants & Equipment Depr - Plants & Equipments Specialized Asset Depr - Specialized Asset IT Equipment	1,330,362,364.36 - 779,360.00		External Loans Domestic Grants Foreign Grants	22,662,739,997.09 6,279,223,073.15 36,861,500.00
	Depr Investment Assets FA - Plants & Equipment Depr - Plants & Equipments Specialized Asset Depr - Specialized Asset IT Equipment Depr - IT Equipments	1,330,362,364.36 - 779,360.00 1,741,360.00		External Loans Domestic Grants Foreign Grants	22,662,739,997.09 6,279,223,073.15 36,861,500.00
	Depr Investment Assets FA - Plants & Equipment Depr - Plants & Equipments Specialized Asset Depr - Specialized Asset IT Equipment	1,330,362,364.36 - 779,360.00		External Loans Domestic Grants Foreign Grants	22,662,739,997.09 6,279,223,073.15 36,861,500.00
	Depr Investment Assets FA - Plants & Equipment Depr - Plants & Equipments Specialized Asset Depr - Specialized Asset IT Equipment Depr - IT Equipments FA - Motor Vehicle Depr - Motor Vehicle	1,330,362,364.36 - 779,360.00 1,741,360.00 321,055,684.49 3,480,320,197.68		External Loans Domestic Grants Foreign Grants	22,662,739,997.09 6,279,223,073.15 36,861,500.00
	Depr Investment Assets FA - Plants & Equipment Depr - Plants & Equipments Specialized Asset Depr - Specialized Asset IT Equipment Depr - IT Equipments FA - Motor Vehicle Depr - Motor Vehicle FA - Office Equipment	1,330,362,364.36 - 779,360.00 1,741,360.00 321,055,684.49 3,480,320,197.68 - 167,634,872.94		External Loans Domestic Grants Foreign Grants	22,662,739,997.09 6,279,223,073.15 36,861,500.00
	Depr Investment Assets FA - Plants & Equipment Depr - Plants & Equipments Specialized Asset Depr - Specialized Asset IT Equipment Depr - IT Equipments FA - Motor Vehicle Depr - Motor Vehicle	1,330,362,364.36 - 779,360.00 1,741,360.00 321,055,684.49 3,480,320,197.68 - 167,634,872.94 753,526,268.31		External Loans Domestic Grants Foreign Grants	22,662,739,997.09 6,279,223,073.15 36,861,500.00
	Depr Investment Assets FA - Plants & Equipment Depr - Plants & Equipments Specialized Asset Depr - Specialized Asset IT Equipment Depr - IT Equipments FA - Motor Vehicle Depr - Motor Vehicle FA - Office Equipment Depr Office Equipment FA - Furniture & Fittings	1,330,362,364.36 - 779,360.00 1,741,360.00 321,055,684.49 3,480,320,197.68 - 167,634,872.94 753,526,268.31 512,445,244.44		External Loans Domestic Grants Foreign Grants	22,662,739,997.09 6,279,223,073.15 36,861,500.00
	Depr Investment Assets FA - Plants & Equipment Depr - Plants & Equipments Specialized Asset Depr - Specialized Asset IT Equipment Depr - IT Equipments FA - Motor Vehicle Depr - Motor Vehicle FA - Office Equipment Depr Office Equipment FA - Furniture & Fittings Depr Furniture & Fittings	1,330,362,364.36 - 779,360.00 1,741,360.00 321,055,684.49 3,480,320,197.68 - 167,634,872.94 753,526,268.31		External Loans Domestic Grants Foreign Grants	22,662,739,997.09 6,279,223,073.15 36,861,500.00
	Depr Investment Assets FA - Plants & Equipment Depr - Plants & Equipments Specialized Asset Depr - Specialized Asset IT Equipment Depr - IT Equipments FA - Motor Vehicle Depr - Motor Vehicle FA - Office Equipment Depr Office Equipment FA - Furniture & Fittings Depr Furniture & Fittings FA - Infrastructure	1,330,362,364.36 - 779,360.00 1,741,360.00 321,055,684.49 3,480,320,197.68 - 167,634,872.94 753,526,268.31 512,445,244.44		External Loans Domestic Grants Foreign Grants	22,662,739,997.09 6,279,223,073.15 36,861,500.00
	Depr Investment Assets FA - Plants & Equipment Depr - Plants & Equipments Specialized Asset Depr - Specialized Asset IT Equipment Depr - IT Equipments FA - Motor Vehicle Depr - Motor Vehicle FA - Office Equipment Depr Office Equipment FA - Furniture & Fittings Depr Furniture & Fittings FA - Infrastructure Depr Infrastructure	1,330,362,364.36 - 779,360.00 1,741,360.00 321,055,684.49 3,480,320,197.68 - 167,634,872.94 753,526,268.31 512,445,244.44 1,289,853,305.56 42,255,561,994.31 13,933,638,740.39		External Loans Domestic Grants Foreign Grants	22,662,739,997.09 6,279,223,073.15 36,861,500.00
	Depr Investment Assets FA - Plants & Equipment Depr - Plants & Equipments Specialized Asset Depr - Specialized Asset IT Equipment Depr - IT Equipments FA - Motor Vehicle Depr - Motor Vehicle FA - Office Equipment Depr Office Equipment FA - Furniture & Fittings Depr Furniture & Fittings FA - Infrastructure	1,330,362,364.36 - 779,360.00 1,741,360.00 321,055,684.49 3,480,320,197.68 - 167,634,872.94 753,526,268.31 512,445,244.44 1,289,853,305.56 42,255,561,994.31		External Loans Domestic Grants Foreign Grants	22,662,739,997.09 6,279,223,073.15 36,861,500.00
	Depr Investment Assets FA - Plants & Equipment Depr - Plants & Equipments Specialized Asset Depr - Specialized Asset IT Equipment Depr - IT Equipments FA - Motor Vehicle Depr - Motor Vehicle FA - Office Equipment Depr Office Equipment FA - Furniture & Fittings Depr Furniture & Fittings FA - Infrastructure Depr Infrastructure FA - Intangible Assets Impairment	1,330,362,364.36 - 779,360.00 1,741,360.00 321,055,684.49 3,480,320,197.68 - 167,634,872.94 753,526,268.31 512,445,244.44 1,289,853,305.56 42,255,561,994.31 13,933,638,740.39		External Loans Domestic Grants Foreign Grants	22,662,739,997.09 6,279,223,073.15 36,861,500.00
	Depr Investment Assets FA - Plants & Equipment Depr - Plants & Equipments Specialized Asset Depr - Specialized Asset IT Equipment Depr - IT Equipments FA - Motor Vehicle Depr - Motor Vehicle FA - Office Equipment Depr Office Equipment FA - Furniture & Fittings Depr Furniture & Fittings FA - Infrastructure Depr Infrastructure FA - Intangible Assets Impairment Asset under Construction	1,330,362,364.36 - 779,360.00 1,741,360.00 321,055,684.49 3,480,320,197.68 - 167,634,872.94 753,526,268.31 512,445,244.44 1,289,853,305.56 42,255,561,994.31 13,933,638,740.39 8,999,497,286.24 10,040,514,374.99		External Loans Domestic Grants Foreign Grants	22,662,739,997.09 6,279,223,073.15 36,861,500.00
	Depr Investment Assets FA - Plants & Equipment Depr - Plants & Equipments Specialized Asset Depr - Specialized Asset IT Equipment Depr - IT Equipments FA - Motor Vehicle Depr - Motor Vehicle FA - Office Equipment Depr Office Equipment FA - Furniture & Fittings Depr Furniture & Fittings FA - Infrastructure Depr Infrastructure FA - Intangible Assets Impairment Asset under Construction FA - Environmental Sewage & Dump Sites	1,330,362,364.36 - 779,360.00 1,741,360.00 321,055,684.49 3,480,320,197.68 - 167,634,872.94 753,526,268.31 512,445,244.44 1,289,853,305.56 42,255,561,994.31 13,933,638,740.39 8,999,497,286.24		External Loans Domestic Grants Foreign Grants	22,662,739,997.09 6,279,223,073.15 36,861,500.00
	Depr Investment Assets FA - Plants & Equipment Depr - Plants & Equipments Specialized Asset Depr - Specialized Asset IT Equipment Depr - IT Equipments FA - Motor Vehicle Depr - Motor Vehicle FA - Office Equipment Depr Office Equipment FA - Furniture & Fittings Depr Furniture & Fittings FA - Infrastructure Depr Infrastructure FA - Intangible Assets Impairment Asset under Construction	1,330,362,364.36 - 779,360.00 1,741,360.00 321,055,684.49 3,480,320,197.68 - 167,634,872.94 753,526,268.31 512,445,244.44 1,289,853,305.56 42,255,561,994.31 13,933,638,740.39 8,999,497,286.24 10,040,514,374.99		External Loans Domestic Grants Foreign Grants	22,662,739,997.09 6,279,223,073.15 36,861,500.00
	Depr Investment Assets FA - Plants & Equipment Depr - Plants & Equipments Specialized Asset Depr - Specialized Asset IT Equipment Depr - IT Equipments FA - Motor Vehicle Depr - Motor Vehicle FA - Office Equipment Depr Office Equipment FA - Furniture & Fittings Depr Furniture & Fittings FA - Infrastructure Depr Infrastructure FA - Intangible Assets Impairment Asset under Construction FA - Environmental Sewage & Dump Sites	1,330,362,364.36 - 779,360.00 1,741,360.00 321,055,684.49 3,480,320,197.68 - 167,634,872.94 753,526,268.31 512,445,244.44 1,289,853,305.56 42,255,561,994.31 13,933,638,740.39 8,999,497,286.24 10,040,514,374.99 - 689,874,825.70		External Loans Domestic Grants Foreign Grants	22,662,739,997.09 6,279,223,073.15 36,861,500.00

С	ASSETS				
1	Current Year (2023) Prepayment:				
-	Infrastructure		С		
=	Buildings			LIABILITIES	
2	Changes in Reserves & Surplus			Changes in Accrued	147,771,567.88
				Expenditure	
3	Receivables	7,383,417,795.21		Changes in Reserves & Surplus	16,870,391.83
4	Loans Granted				
	TOTAL FOR C	7,383,417,795.21		Total for C	164,641,959.71
D	TOTAL (A+B+C)	272,533,343,033.67	D	TOTAL (A+B+C)	269,067,098,889.89
E	ADD		E	ADD	
-	CLOSING CASH		-	OPENING CASH	
	Active Accounts	19,472,353,018.07		Active Accounts	22,938,597,161.85
	Dormant Accounts	35,374,550.40		Dormant Account	35,374,550.40
	other Bank of the Treasury	18,580,652.35		Other Bank of the Treasury	18,580,652.35
	Sub Total	19,526,308,220.82		SUB TOTAL	22,992,552,364.60
			<u> </u>		
F	GRAND TOTAL (D+E)	292,059,651,254.49	F	GRAND TOTAL	292,059,651,254.49

OTHER DISCLOSURE

1. DETAILS OF 2023 OTHER FAAC FUNDS

DETAILS OF 2023 OTHER FAAC FUNDS						
EXCHANGE RATE GAIN	16,501,184,551.71					
Subsidy Re-Investment Programme	8,171,610,482.01					
13% Mineral Derivation	23,257,457,142.48					
Non Oil Revenue	1,824,620,478.28					
Refund of Excess Bank Charges	95,438,201.18					
ELECTRONIC TRANSFER LEVY	2,418,947,574.67					
NON OIL EXCESS ACCOUNT	641,107,847.18					
ADDITIONAL STATUTORY ALLOCATION RECEIVED IN FEBRUARY, 2023.	667,220,121.30					
DISTRIBUTION OF FOREX EQUALIZATION FUND	1,668,203,814.07					
OTHER FAAC FUNDS	2,319,897,375.23					
DISTRIBUTION OF FGN SHARE - NON OL EXCESS	153,865,883.32					
EXCESS CRUDE	1,080,104,369.28					
FGN RICE PRODUCTION GRANT	2,000,000,000.00					
FGN INFRASTRUCTURE GRANT	21,000,000,000.00					
RECEIVABLE	9,263,321,427.87					
OTHER FAAC FUNDS	17,036,112.89					
TOTAL	91,080,015,381.47					



2. FOREIGN EXCHANGE LOSS AS AT 31ST DECEMBER, 2023

	Z. IOKLION EXCHANG	2022	REPAYMENT	SUPPOSED BALANCE	2023	DIFFERENCE	ADJUSTED FOR NEW	EXCHANGE RATE DIFFERENCE
							LOAN	DIFFERENCE
1	EDO HEALTH SYSTEM DEV. IV-ADF EUR							
		773,224,554.34	27,658,217.91	745,566,336.43	1,552,202,596.05	806,636,259.62	-	806,636,259.62
2	EDO HEALTH SYSTEM DEV. IV-ADF USD	772,061,771.39	26,020,956.70	746,040,814.69	1,522,269,187.09	776,228,372.40	-	776,228,372.40
3	EDO STATE COMMUNITY BASED POVERTY ERADICATION ADF	2,435,337,485.78	87,402,846.60	2,347,934,639.18	4,714,740,909.12	2,366,806,269.94	-	2,366,806,269.94
4	EDO STATE OIL PALM BELT RURAL DEV (29%) –EDF	1,123,623,782.22	141,606,107.25	982,017,674.97	2,032,926,544.63	1,050,908,869.66	-	1,050,908,869.66
5	EDO STATE HIV/AIDS PROGRAMME -IDA	772,674,167.30	69,561,140.22	703,113,027.08	1,429,489,082.35	726,376,055.27	-	726,376,055.27
6	EDO STATE COMMUNITY BASED URBAN DEV PROJECT-IDA	5,676,065,138.79	285,433,275.04	5,390,631,863.75	10,885,936,231.70	5,495,304,367.95	-	5,495,304,367.95
7	EDO STATE-COMM AND SOCIAL DEV. PROJ	1,765,421,290.62	42,902,280.07	1,722,519,010.55	3,490,425,459.16	1,767,906,448.61	-	1,767,906,448.61
8	EDO STATE THIRD NATIONAL FADAMA DEVELOPMENT PROJECT	2,014,396,249.25	63,850,087.01	1,950,546,162.24	3,953,854,602.00	2,003,308,439.76	-	2,003,308,439.76
9	EDO STATE NIGERIA EDO STATE FISCAL DEVELOPMENT POLICY	28,312,592,969.60	707,360,877.83	27,605,232,091.77	56,068,333,634.12	28,463,101,542.35	-	28,463,101,542.35
10	EDO STATE- SEEFOR	19,035,035,754.54	616,816,059.88	18,418,219,694.66	38,167,379,138.07	19,749,159,443.41	-	19,749,159,443.41
11	EDO STATE EROSION AND WATERSHED MGT PROJ	54,023,523,907.47	1,313,343,160.68	52,710,180,746.79	107,004,681,407.43	54,294,500,660.64	-	54,294,500,660.64
12	EDO STATE-GROWTH AND EMPLOYMENT SUPPORT OPERATION	436,331,539.34	21,315,953.55	415,015,585.79	1,168,100,700.46	753,085,114.67	-	753,085,114.67
13	EDO STATE COMMUNITY BASED NATURAL RESOURCES MGT PROJ				836,405,405.30	836,405,405.30	-	836,405,405.30
14	EDO STATE EDUCATION SECTOR AND SKILL TRANSFORMATION				49,985,718,395.31	49,985,718,395.31	22,662,739,997.09	27,322,978,398.22
	ADJUMENT FOR DIFFERENCE IN REPAYMENT		1,252,433,426.32			1,252,433,426.32		1,252,433,426.32
	CLOSING BALANCE	117,140,288,610.64	4,655,704,389.06	113,737,017,647.90	282,812,463,292.79	170,327,879,071.21	22,662,739,997.09	147,665,139,074.12

INTERNALLY GENERATED REVENUE SPENT AT SOURCE BY TERTIARY INSTITUTIONS AND PARASTATALS FROM JAN - DEC 2023

	DESCRIPTION	JANUARY	FEBRUARY	MARCH	APRIL	MAY	JUNE	JULY	AUGUST	SEPTEMBER	OCTOBER	NOVEMBER	DECEMBER	TOATAL
1	MINISTRY OF EDUCA	ATION												
(i)	Ambrose Alli University, Ekpoma	128,129,546.90	141,871,188.85	185,367,274.23	288,819,930.06	156,988,849.06	351,573,831.72	227,998,616.89	341,687,342.46	151,046,589.02	430,399,430.92	1,494,535,771.56	312,780,198.35	4,211,198,570.02
(ii)	Edo State University, Uzairue	303,891,299.19	368,037,701.56	225,813,913.23	175,063,391.10	268,749,605.45	98,204,905.46	134,639,122.63	119,985,794.16	3,421,912.59	175,030,859.42	201,958,683.95	192,533,945.36	2,267,331,134.10
(iii)	Edo State Polytechnic, Usen	40,170,500.00	28,757,400.00	20,154,500.00	65,502,900.00	7,046,350.00	9,423,150.00	9,564,700.00	16,998,000.00	19,762,300.00	14,545,550.00	27,497,450.00	8,943,050.00	268,365,850.00
(iv)	College of Education, Igueben	0.00	0.00	102,500.00	275,000.00	681,000.00	315,000.00	640,000.00	775,000.00	454,000.00	698,000.00	220,000.00	170,000.00	4,330,500.00
	Total:	472,191,346.09	538,666,290.41	431,438,187.46	529,661,221.16	433,465,804.51	459,516,887.18	372,842,439.52	479,446,136.62	174,684,801.61	620,673,840.34	1,724,211,905.51	514,427,193.71	6,751,226,054.12
(i)	Bendel Newspapers	0.00	0.00	0.00	0.00	0.00	0.00	0.00	0.00	0.00	0.00	0.00	0.00	0.0
2	MINISTRY OF COMU	NICATION & ORIEN	ITATION											
												0.00	0.00	0.00
(ii)	Company Limited Edo Broadcasting	13,741,185.00	10,728,720.00	11,857,593.75	6,779,742.94	5,559,640.74	6,951,343.82	9,617,127.89	6,331,919.65	6,002,996.49	4,760,834.00	8,979,344.50	1,774,604.63	
(ii)		13,741,185.00 13,741,185.00	10,728,720.00	11,857,593.75 11,857,593.75	6,779,742.94 6,779,742.94	5,559,640.74 5,559,640.74	6,951,343.82 6,951,343.82	9,617,127.89						93,085,053.41
(ii)	Edo Broadcasting Service	, ,	, ,	, ,	, ,		, ,		6,331,919.65	6,002,996.49	4,760,834.00	8,979,344.50	1,774,604.63	93,085,053.41 93,085,053.41
(ii) 3	Edo Broadcasting Service	13,741,185.00	, ,	, ,	, ,		, ,		6,331,919.65	6,002,996.49	4,760,834.00	8,979,344.50	1,774,604.63	93,085,053.41
	Edo Broadcasting Service Total: MINISTRY OF TRANS	13,741,185.00	, ,	, ,	, ,		, ,		6,331,919.65	6,002,996.49	4,760,834.00	8,979,344.50	1,774,604.63	93,085,053.4 ⁻ 93,085,053.4 ⁻
3	Edo Broadcasting Service Total:	13,741,185.00 SPORTATION	10,728,720.00	11,857,593.75	6,779,742.94	5,559,640.74	6,951,343.82	9,617,127.89	6,331,919.65 6,331,919.65	6,002,996.49 6,002,996.49	4,760,834.00 4,760,834.00	8,979,344.50 8,979,344.50	1,774,604.63 1,774,604.63	93,085,053.4 ⁻¹ 93,085,053.4 ⁻¹ 840,384,100.00
3 (i)	Edo Broadcasting Service Total: MINISTRY OF TRANS Edo City Transport Ltd Edo Intracity Bus	13,741,185.00 SPORTATION 81,679,240.00	10,728,720.00 45,009,520.00	11,857,593.75	6,779,742.94	5,559,640.74	6,951,343.82	9,617,127.89	6,331,919.65 6,331,919.65 69,767,750.00	6,002,996.49 6,002,996.49 95,040,290.00	4,760,834.00 4,760,834.00 66,618,000.00	8,979,344.50 8,979,344.50 71,201,000.00	1,774,604.63 1,774,604.63 65,989,630.00	93,085,053.41
3 (i)	Edo Broadcasting Service Total: MINISTRY OF TRANS Edo City Transport Ltd Edo Intracity Bus Project	13,741,185.00 SPORTATION 81,679,240.00 0.00	10,728,720.00 10,728,720.00 45,009,520.00 0.00	11,857,593.75 11,857,593.75 65,485,150.00 0.00	6,779,742.94 71,599,950.00	5,559,640.74 63,740,410.00 0.00	6,951,343.82 71,611,680.00 0.00	9,617,127.89 72,641,480.00 0.00	6,331,919.65 6,331,919.65 69,767,750.00	6,002,996.49 6,002,996.49 95,040,290.00	4,760,834.00 4,760,834.00 66,618,000.00	8,979,344.50 8,979,344.50 71,201,000.00	1,774,604.63 1,774,604.63 65,989,630.00	93,085,053.41 93,085,053.41 840,384,100.00



PART IV

BUDGETARY PERFORMANCE REVIEW LEGAL AUTHORITY FOR 2023 BUDGET

In compliance with the provision of Section 121 of the Constitution of the Federal Republic of Nigeria 1999 (as amended), the Governor of Edo State, **His Excellency Godwin Nogheghase Obaseki** presented the 2023 Appropriation bill to the Edo State House of Assembly (EDHA) on Wednesday 16th November, 2022. The bill was passed into Law on Tuesday 20th December, 2022. It was assented to by the Governor on the 12th February, 2023.

The budget was revised shortly before the end of the year on Monday 5th December, 2023 and assented to by **Governor Godwin Obaseki** on 21st December, 2023.

Based on this the budget is made up as follows:

 Recurrent Revenue
 162,870,990,254.20

 Capital Revenue
 59,699,013,781.50

 Total Revenue
 222,570,004.035.72

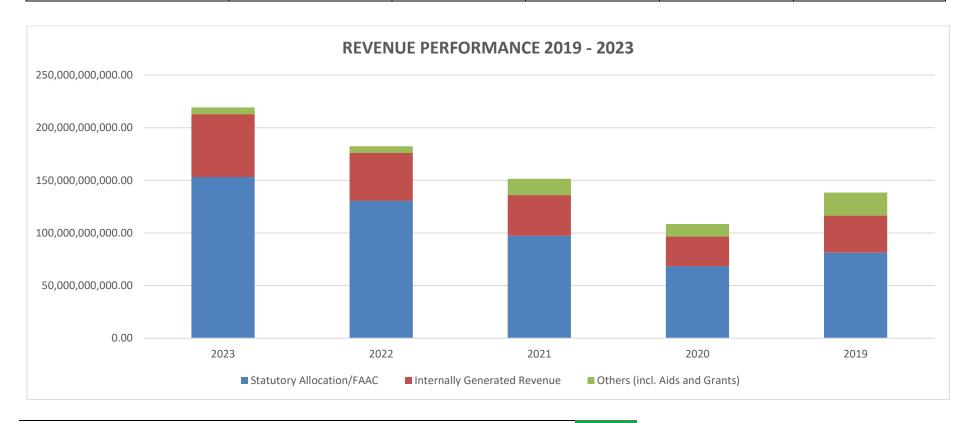
Overall Budget Performance

DESCRIPTION	Budget (N)	Actual (N)	%
			Performance
Personnel	60,094,623,932.08	36,795,244,042.90	61%
Overhead Cost	41,859,622,297.01	48,679,148,305.18	116%
CRF Public Debt	36,817,358,128.71	36,719,559,117.87	99%
CRF Social Contribution benefits	17,150,000,000.00	16,515,874,808.22	96%
Sub-Total	155,921,604,357.83	138,709,826,274.17	89%
Capital	147,726,177,147.03	125,466,295,358.62	85%
Grand Total	303,647,781,504.83	264,176,121,632.84	87%

The above table shows that budget performance for Recurrent Expenditure was 89%. The Overall budget performance in Recurrent and Capital Expenditure was 87%.

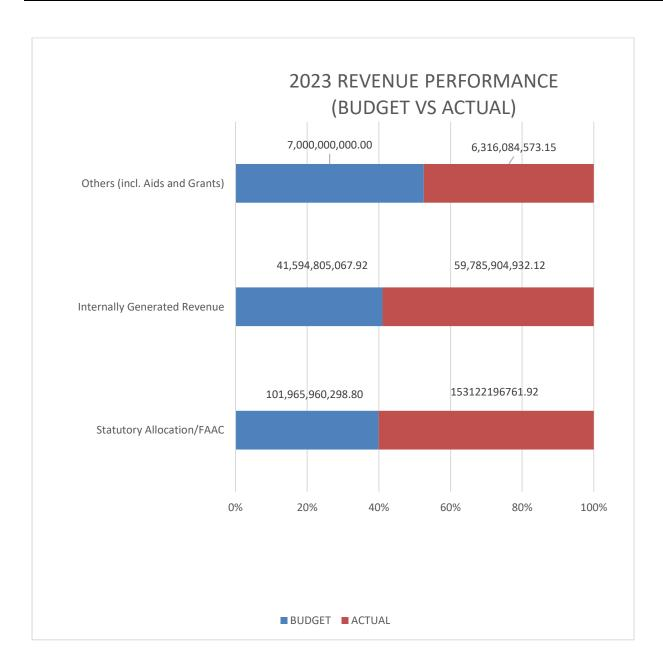


REVENUE PERFORMANCE 2019 - 2023										
	2023	2022	2021	2020	2019					
Statutory Allocation/FAAC	153,122,196,761.92	130,525,230,397.53	97,286,242,277.39	68,496,769,993.45	81,253,778,752.48					
Internally Generated Revenue	59,784,629,932.12	45,472,511,029.13	38,668,864,425.35	28,017,309,192.62	35,227,994,863.09					
Others (incl. Aids and Grants)	6,316,084,573.15	6,383,184,911.08	15,537,831,484.80	11,957,671,471.31	21,913,677,736.58					
Total	219,224,186,267.19	182,380,926,337.82	135,955,106,702.74	108,471,750,657.38	138,395,451,352.15					



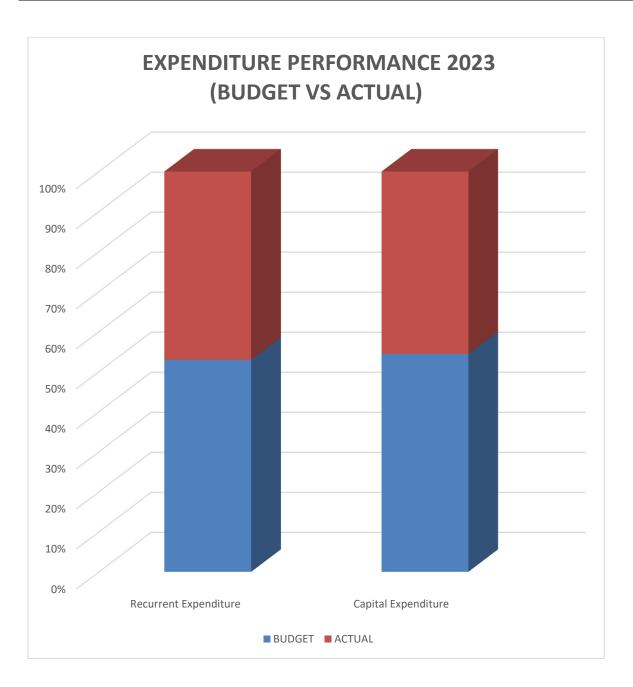


2023 REVENUE PERFORMANCE									
(BUDGET VS ACTUAL)									
	BUDGET	ACTUAL	% PERFORMANCE						
Statutory Allocation/FAAC	101,965,960,298.80	153,122,196,761.92	150%						
Internally Generated Revenue	41,594,805,067.92	59,784,629,932.12	144%						
Others (incl. Aids and Grants)	Others (incl. Aids and Grants) 7,000,000,000.00 6,316,084,573.15								
Total	150,560,765,366.72	219,222,911,267.19	146%						



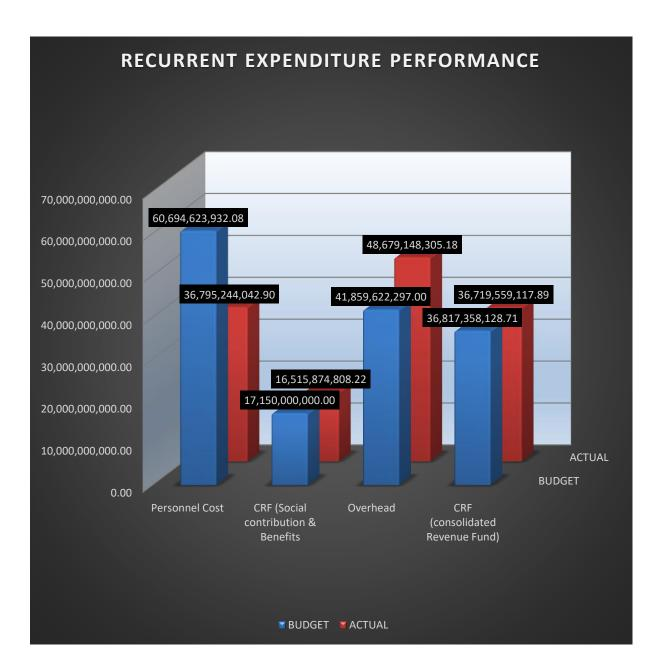


EXPENDITURE PERFORMANCE 2023			
(BUDGET VS ACTUAL)			
	BUDGET	ACTUAL	% PERFORMANCE
Recurrent Expenditure	155,921,604,357.8	138,709,826,274.17	89%
Capital Expenditure	147,726,177,147.49	123,866,295,358.72	84%
Total	303,647,781,505.29	262,676,121,632.89	87%



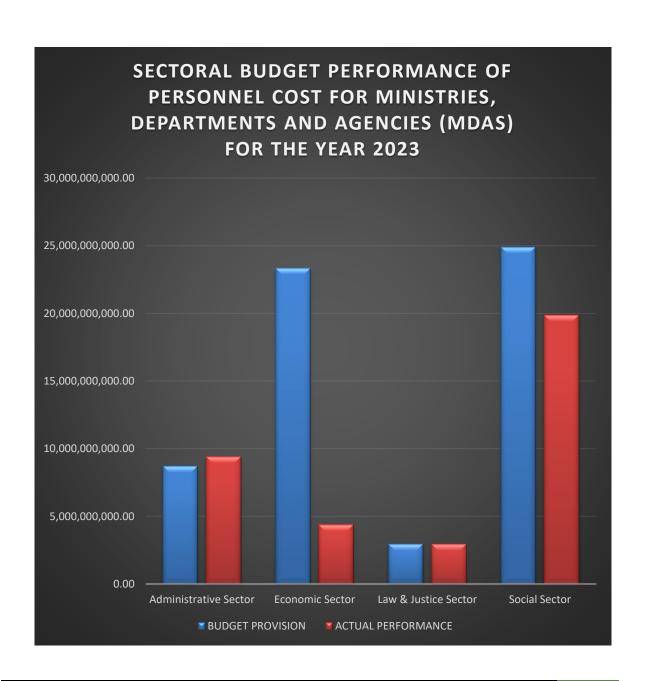


RECURRENT EXPENDITURE PERFORMANCE			
	BUDGET	ACTUAL	% PERFORMANCE
Personnel Cost	60,694,623,932.08	36,795,244,042.90	61%
CRF (Social contribution & Benefits	17,150,000,000.00	16,515,874,808.22	96%
Overhead	41,859,622,297.00	48,679,148,305.18	116%
CRF (consolidated Revenue Fund)	36,817,358,128.71	36,719,559,117.89	99%
Total	155,921,604,357.8	138,708,826,274.17	89%



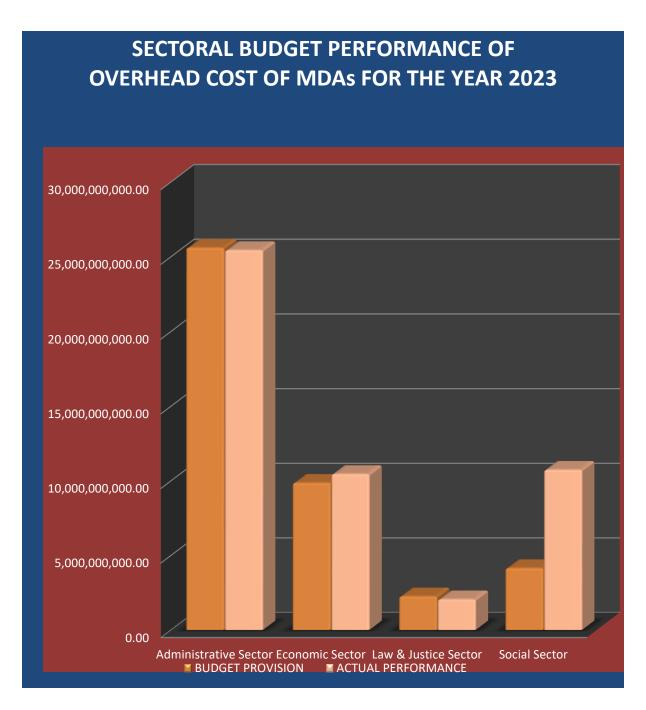


SECTORAL BUDGET PERFORMANCE OF PERSONNEL COST FOR			
MINISTRIES, DEPARTMENTS AND AGENCIES (MDAS)			
FOR THE YEAR 2023			
	BUDGET PROVISION	ACTUAL PERFORMANCE	% PERFORMANCE
Administrative Sector	8,715,800,302.99	9,419,750,191.25	108%
Economic Sector	23,330,362,624.46	4,401,416,032.64	19%
Law & Justice Sector	2,953,549,469.14	2,944,993,871.34	98%
Social Sector	24,910,411,535.49	19,879,305,142,94	80%
Grand Total	59,910,123,932.08	36,645,465,238.67	61%





MINISTRIES, DEPARTMENTS AND AGENCIES (MDAs)			
FOR THE YEAR 2023			
	BUDGET PROVISION	ACTUAL PERFORMANCE	% PERFORMANCE
Administrative Sector	25,600,432,389.39	25,435,620,669.80	99%
Economic Sector	9,862,578,036.49	10,451,957,596.04	106%
Law & Justice Sector	2,252,184,961.62	2,055,528,536.05	91%
Social Sector	4,144,426,909.51	10,736,041,503.29	259%
Grand Total	41,859,622,297.01	48,679,148,305.18	116%





SECTORAL BUDGET PERFORMANCE OF CAPITAL COST OF MINISTRIES, DEPARTMENTS AND AGENCIES (MDAs)			
SECTOR	BUDGET PROVISION	ACTUAL PERFORMANCE	% PERFORMANCE
Administrative Sector	16,665,628,681	10,899,805,079	64%
Economic Sector	105,271,943,263,.45	89,730,592,746.61	85%
Law & Justice Sector	108,500,000.00	52,802,500.00	49
Social Sector	25,680,105,203.04	23,283,095,033.11	91
Grand Total	147,726,177,147.49	123,966,295,358.72	84

